

0

0

Į.

ENAbling Excellence

Globus Spirits Limited 2021-22 Annual Report



Contents

02	Corporate Overview
18	Chairman's Message
19	Financial Highlights
20	Board's Report
30	Secretaial Audit Report
33	Management Discussion & Analysis
	Report on Corporate Governance
	CEO & CFO Certification
56	Business Responsibility & Sustainability R
	Auditor's Report on Financial Statements
	Finacial Statements
97	Notes Forming Part of the Financial State

Report

ements

Corporate Information

Chairman

Mr. Vivek Gupta (Non Executive & Independent Director)

Managing Director Mr. Ajay Kumar Swarup

Joint Managing Director Mr. Shekhar Swarup

Executive Director Dr. Bhaskar Roy

Non-Executive & Independent Directors

Mr. Sunil Chadha. Mr. Santosh Kumar Bishwal Mr. Kunal Agarwal Ms. Ruchika Bansal

Key Managerial Personnel

Mr. Santosh Kumar Pattanayak : Company Secretary Mr. Nilanjan Sarkar : CFO

Auditors

M/s Deloitte Haskins & Sells Chartered Accountants, 7th Floor, Building : 10, Tower B, DLF Cyber City Complex, DLF City Phase-II, Gurgaon-122002, Haryana

Bankers State Bank of India, HDFC Bank, Axis Bank

Registered office :

F-0, Ground Floor, The Mira Corporate Suites, Plot No.1&2, Ishwar Nagar, Mathura Road, New Delhi – 110065

Registrar & Share Transfer Agents

Link Intime India Private Limited Noble Heights, 1st Floor, Plot No. N.H-2, LSC, C-1 Block, Near Savitri Market, Janakpuri, New Delhi-110058

Stock Exchanges where : 1) Bombay Stock Exchange **the Company is listed** : 2) National Stock Exchange

Website

: www.globusspirits.com



Plant Locations

Globus Spirits Limited, Vill: Shyampur, Tehsil: Behror, Dist: Alwar, Rajasthan

Haryana Organics (A u/o Globus Spirits Limited), 4K.M., Chulkana Road, Vill: Samalkha, Dist: Panipat, Haryana

Associated Distilleries (A u/o Globus Spirits Limited), National Highway, Hisar Bye-pass, Hisar, Haryana

Globus Spirits Limited, Vill: Duduha, Tehsil : Jandaha, Dist: Vaishali, Bihar

Globus Spirits Limited, Plot B-7, Panagarh Industrial Area, Panagarh, Dist: Burdwan, West Bengal



ENAbling Excellence

Through our commitment to performance we have been

.....ENAbling **Product excellence** by producing and using highest quality of "ENA" or Extra Neutral Alcohol

.....ENAbling **Marketing excellence** by pioneering branding at the bottom of the pyramid 'Value and Value Plus' market and creating innovative 'Premium' brands

.....ENAbling **Organizational excellence** achieved through our unique 360° business model, allowing for high capacity utilization

.....ENAbling **Manufacturing excellence** by establishing world-class, fully integrated, earth-friendly distilleries that produce reliable products at better efficiencies

ENAbling Product Excellence

The Extra Neutral Alcohol that is fractioned in our multipressure columns assures higher purity than conventional re-distillation techniques thereby providing safer and better tasting beverages, In addition, stringent controls over the natural fermentation process ensures that every batch of ENA is ENAbling excellence, day after day.

In fact, we were the 1st company to use this high quality ENA for producing IMIL even before the Government started to mandate it.



ENAbling Marketing Excellence

Our pioneer branding and well researched innovative offerings continue to find high acceptance in the Value and Value plus segments, continuously enhancing consumer experience. This year we introduced Black Lace Rum and Royal Grandeur as well as Regal Estate in whisky segments.

Our premium segment continues its ENAbling excellence journey through market disruption with a robust portfolio of differentiated brands, thereby providing strong proposition for consumers. The Company stays focussed on growing this high margin, low volume fast growing premium segment currently dominated by a few select brands. Globus' portfolio is poised to expand further, with more offerings to participate and carve out a larger share of this attractive pie. Our current brands, viz., Governors Reserve Premium Grain Whisky, Governors Reserve 100% Finest Grain Whisky, Oakton Barrel Aged Rare Finest Grain Whisky, Laffaire Napolean Premium French Blended Grape Brandy and Terai Craft Gin continue to get strong at the market place."

OUR PRESENCE

Distillery operations for Globus Spirits Limited epitomise our constant quest for excellence. Over the years, Globus Spirits has earned repute in the market through steady growth and expansion efforts, a constant focus on improving the quality and image of all our products in India and overseas and dedicated efforts to create efficient and environment conscious processes.

Combined together with the experience of our leadership team, we can state proudly that our ability to run distilleries in India is unparalleled.

With our world class, fully integrated, multi-feedstock, and modern plants located at Rajasthan, Haryana, West Bengal and Jharkhand, we produce a total capacity of over 287 million bulk litres and a bottling capacity that exceeds 24.2 million cases per annum.



Our manufacturing facilities, spread across West Bengal, Bihar, Haryana and Rajasthan are enabling excellence by maximising yields from raw material. Our fully operational production units allow us to maximise alcohol yield while also optimising the production of by-products leading to complete utilization of the raw material.



Organizational

Led by a blend of experience-led wisdom and youthful exuberance, Globus Spirits operates with high standards of Corporate Governance creating value for all of its stakeholders.

RIGHT STRATEGY

Our unique 360° business model has been perfected over two decades. Our approach allows for consumer products and higher utilization of ENA facilities enabling us to generate healthy returns.

RIGHT PARTNERS

We believe strong partnerships, whether it be in the form of relationships with customers,

employees or investors, are critical tirelessly worked towards building the right kind of partnerships and have established deep relationships with stakeholders.

RIGHT VALUES

We operate on high standards of structure. governance, fair and transparent in all our dealings whether internally greater control on quality of our or with our customers, suppliers, and dealers. We encourage a culture of participation and truthfulness.

RIGHT TEAM

in growth of a company. We have A strong team, unified in its vision, is critical to the success of any organisation. Over the years, we have built a dynamic and robust team backed by deep industry experience, reflected in a well defined and effective organisation





ENAbling Manufacturing Excellence

Our manufacturing facilities are ENAbling excellence by maximising yields from raw material. Our fully operational production units allow us to maximise alcohol yield while maximising production of by-products leading to complete utilisation of the raw material.

These facilities are also ENAbling a clean environment with a zero-pollution footprint and cogeneration of power using renewable biomass as fuel.

ENAbled excellence in our manufacturing facilities helped us achieve in Fiscal 2022:

- ~162 million litres of production with zero discharge
- End to end production of ~3 million cases of bottled beverages
- ~83% utilization of operating capacity, (Minor Disruptions in West Bengal due to COVID-19 pandemic and floods in Bihar facility led to lower utilization)
- Over 20 years of relationship with India's top 2
 IMFL companies ensures steady offtake



360° EXPANSION IN FY 22

()1

.72

MAINTAINED **SIGNIFICANT MARKET SHARE IN** VALUE SEGMENT **IN STATES OF PRESENCE WITH TOTAL SALES OF** ~14.6 MN CASES

STEADY PERFORMANCE OF **FRANCHISEE BUSINESS WITH VOLUMES AT** ~2.9 MN CASES

03

ACHIEVED ROBUST PERFORMANCE IN BULK ALCOHOL PRODUCTION WITH VOLUME CAGR OF ~9.2% **DURING FY18-22**

Sustained high utilization levels due to 360° approach

Total capacity of ~195mn Bulk Litres of alcohol

04

LEADING VALUE SEGMENT **PLAYER WITH FOOTPRINT IN 4 STATES**

05

PROGRESSING INTO **PREMIUM LIQUOR** SEGMENT

Present in 08 markets with a portfolio of 5 brands





FINANCIAL HIGHLIGHTS^{*}

Strong growth of 28% YoY to reach total income (net of excise duty) of ₹15.79 Bn

EBITDA of ₹ 3.352 Mn and PAT of ₹1.872 Mn

Sound balance sheet position with debt-equity ratio of 0.11x

Chairman's Message

Historical Financials (Standalone)

Dear Shareholder,

As we write to you, we have concluded yet another year that was impacted by the global pandemic along with several geopolitical factors. As the world began returning to normalcy, global trade witnessed supply chain disruptions because of geopolitical tensions which led to an inflationary environment that continues to dictate some strong corrective actions being taken by the central banks. In the backdrop of this challenging period, your Company has managed, with the efforts of all its stakeholders, to deliver robust operational and financial results.

Your Company, over the past couple of years, has witnessed an hourglass shaped market forming in the Consumer segment and has consistently steered its product offerings to compete effectively in both the mass market and premium segments through an expanding product portfolio. The manufacturing segment continues to be aided by the Government's focus on ethanol blending which will continue to drive demand in the bulk alcohol segment.

Our focus in the forthcoming period will be to focus our energies on the four pillars of growth that we have identified:

Fueling manufacturing business which will eventually lead to growth in the consumer business: In the manufacturing segment of our business, we are seeing positive structural changes. The Government of India has achieved remarkable results in its ethanol blending targets during the fiscal and has advanced the blending target of 20% to 2025 from 2030 earlier. This has created a new line of organic growth for the Company. To capture this opportunity and to expand our consumer business footprints in newer States, we are expanding our capacities. Eventually, the cash generated will be reinvested in the consumer side, the more profitable side of the business.

Improving Product Mix: The vision of the management in the consumer segment is to offer value for money products that offer a unique value proposition by offering the good quality products at a reasonable price. This push to move our consumers towards the value-plus segment allows them to have better flavors at a slightly higher price range compared

to products in the value segment. This move has helped your Company carve a niche in the key markets that it operates in by helping consumers move up the value chain.

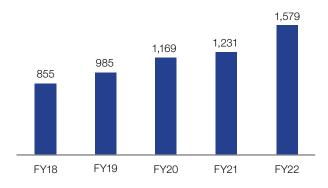
Focused Cost Optimization: The pandemic had helped your Company to identify key areas for cost optimization and over the past two years, has proactively taken initiatives to keep costs under control and improve profitability. On the raw materials side, we will be acquiring from the Food Corporation of India which will help to stabilize margins. As the company has a zero-waste model where the by-products also contribute to the top line. The front-end consumer business allows your Company to pass on rising input costs to the consumers as and when possible. While sometimes inflationary pressure does impact profitability in the short term, these factors have helped your Company to keep some control on costs and margins.

Making our presence felt: Over the past two years, your company has focused on creating strong brands to not only differentiate the product offerings, but also help create a strong business moat in a crowded marketplace. Towards this end, your Company is focusing on brand recognition carefully calibrating its presence in attractive markets. Apart from our premium segment whiskey brands, your Company has successfully introduced craft spirits like the Terai – India Dry Gin in Uttar Pradesh, West Bengal, Rajasthan, and Mumbai.

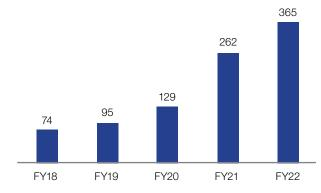
Your Company continues to chart a path towards creating a strong platform with its presence across the value chain. We see a plethora of opportunities coming our way – beginning with macro-economic growth to structural changes in market dynamics, all of which will drive demand for our products going forward. We are positive that the planned capacity addition and a strong balance sheet will be important factors in capitalizing on these opportunities.

I would like to once again place on record, our sincere gratitude to all our employees, customers, partners, and other stakeholders that continue to support the Company's endeavors.

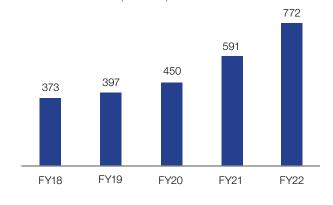
Sd/-Chairman Net Revenues (₹ Crore)

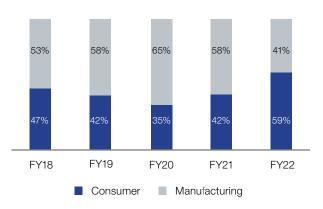


EBITDA (₹ Crore)



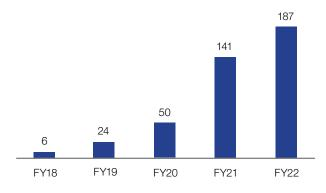
Net Worth (₹ Crore)





Segment Revenue Split

Profit after Tax (₹ Crore)



Debt-Equity Ratio (x)



Board's Report

To the Members

Your Board of Directors are pleased to present the Twenty-ninth Annual Report and Audited Accounts for the year ended 31st March, 2022.

FINANCIAL PERFORMANCE

		(₹. In Lakhs)
Particulars	Current Year (2021-22)	Previous Year (2020-21)
Total Revenue	235046.16	167869.01
Total Expenses	206922.13	147640.56
Profit before Exceptional items & Tax	28124.03	20228.45
Less: Provision for taxation including Deferred tax	9398.60	5829.03
Profit/ (Loss) after tax	18725.43	14399.42
Basic EPS	65.01	50
Diluted EPS	65.01	50

PERFORMANCE OVERVIEW

During the year under review the company reported a growth of 40% in revenue as compare to previous year and PBT has been increased by ₹ 78.96crores from the previous year and also PAT has been increased by ₹ 43.26crores from the previous year. The Basic and Diluted EPS of the Company is ₹ 65.01/- as compared to ₹ 50.00/- in the previous year.

THE YEAR IN PERSPECTIVE

The Fiscal 2022 was characterised as a year that saw a resurgence of demand, albeit tempered due to two waves of Covid that saw some disruption. Despite this, your company has been able to deliver a robust performance. In Fiscal 2022,

your Company reported a growth of 28% in net revenues to reach ₹ 1,579 crore and 28% growth in EBITDA to reach ₹ 335 Crores. Despite higher input costs and impact of plant shutdown, EBITDA margin remained stable at 21.2%, led by higher share of Value Plus segment and better realizations. Net profit grew 30% from ₹ 144 crores in FY20-21 to ₹ 187 Crores in the year under review.

The share of consumer business was 41% in Fiscal 2022. The Company continued to perform well in its key markets like Rajasthan with higher growth in the Value Plus (Medium Liquor) segment; the Haryana market improved in the past fiscal on the back of Government's support to eradicate the illicit liquor market, and the West Bengal market continues to offer significant headroom for growth. Our market share improved in Rajasthan to almost 32% and in Haryana 10% during the year under review.

Your Company has been working on building a strong portfolio of premium segment brands and currently has 5 brands spread across 8 states. There are several launches of new products in select markets and existing products in new markets that is being planned in the forthcoming year.

DIVIDEND

Your Directors are pleased to recommend dividend of ₹ 3/- , i.e. 30% per equity share of the company for the year 2021-22.

PUBLIC DEPOSITS

The Company has not accepted or invited deposits covered under the provisions of Section 73 of the Companies Act, 2013 read with the Companies (Acceptance of Deposit) Rules 2014 from any person during the year under Report.

DIRECTORS AND KEY MANAGERIAL PERSONNEL

Dr. Bhaskar Roy, Executive Director of the company, retire by rotation and being eligible offer himself for re-appointment. The Board recommends his re-appointment.

Mr. Manik Lal Dutta, have resigned from the Board of Directors of the company w.e.f. 31st July 2022. The Directors place on record his appreciation of the valuable contribution made by him.

SUBSIDIARY COMPANIES

Your Company's subsidiary, M/s Unibev Limited has been merged with its parent and holding company vide order dated 09.09.2021 passed by Hon'ble NCLT, Principal Bench, New Delhi.

CORPORATE GOVERNANCE

As per requirement of SEBI (Listing Obligations and Disclosure Requirements) Regulations, 2015, a Compliance Report on Corporate Governance has been annexed as part of the Annual Report.

CORPORATE SOCIAL RESPONSIBILITY (CSR)

The CSR Policy of the Company and the details about the initiatives taken by the Company on CSR during the year as per the Companies (Corporate Social Responsibility Policy) Rules, 2014 have been disclosed in **Annexure-II** to this Report. Further details of composition of the Corporate Social Responsibility Committee and other details are provided the Corporate Governance Report which forms part of this report. The policy on Corporate Social Responsibility as approved by the Board of Directors is available on the website of the Company <u>www.globusspirits.com</u>.

NOMINATION AND REMUNERATION POLICY

The Nomination & Remuneration Policy as approved by the Board on recommendation of the Nomination & Remuneration Committee is available on website of the Company www. globusspirits.com.

AUDITORS

The Company, in terms of Section 139 (1) and (2) of the Act 2013, have appointed M/s Deloitte Haskins & Sells, Firm Regn No. 015125N, Chartered Accountants, having their office at 7th Floor, Building 10, DLF Cyber City Complex, DLF City Phase-II, Gurgaon-122002, Haryana as statutory auditors for 04th term of their remaining four years vide AGM dated 24th September 2021.

AUDITORS' REPORT

The notes on accounts appearing in the schedule and referred to in the Auditors Report are self-explanatory and therefore do not call for any further comments or explanations. There are no adverse remarks/qualifications in the auditor's report.

COST AUDIT

The board subject to the approval of the Central Government, if required, has appointed M/s JSN & Co., Cost Accountants, having Firm's registration no. 455, its office at 462/1, 1st Floor, Old MB Road, Lado Sarai, New Delhi-110030, as Cost Auditor for conducting the Cost Audit for the financial year 2022-23. The audit committee recommended his appointment and remuneration. The Company has also received necessary certificate under Section 141 of the Act 2013 conveying his eligibility for re-appointment. The remuneration fixed by the board, based on the recommendation of the audit committee is required to be ratified by the members at the AGM as per the requirement of Section 148(3) of the Act 2013.

SECRETARIAL AUDIT REPORT

Secretarial Audit Report has been annexed herewith & forms part of the Annual Report.

PARTICULARS OF EMPLOYEES

Statement pursuant to u/s 197 (12) of the Companies Act, 2013 read with the Companies (Appointment and Remuneration of Managerial Personnel) Rules, 2014, the particulars of top ten employees are as follows :-

Particulars of Top Ten Employees:

Name			Qualifications & Experience	Previous Employment				
Ajay Kumar Swarup	Managing Director	Permanent	63	16-Jan-1993	PGDBM (38 years of experience)	M/s SVP Industries Ltd.	6.68%	26250012
Shekhar Swarup	Joint Managing Director	Permanent	36	27-Oct-2008	Degree in Business & Management (15 years of experience)	N.A.	2.66%	22500000
Paramjit Singh Gill	CEO- Consumer Division	Permanent	61	01-Nov-2020	M.Phil – M/s Allied Decision Blenders & making, Distillers Ltd. knowledge management & values (32 years of experience)		0.00%	2000000
Bhaskar Roy	Executive Director & COO	Permanent	60	04-Oct-2005	Mcom, FCA, PHD (33 years of experience)	Mcom, M/s Saraya FCA, PHD Industries (33 years of Limited		8817996
R.K. Malik	President (Operation- North)	Permanent	65	15/Aug/2000	MBA (44 years of experience)	M/s Golden Bottling	0.00%	6000000
Manik Lal Dutta	Executive Director	Permanent	76	01-Aug-2006	M.Tech, PGDBM (48 years of experience)	M.Tech, M/s United PGDBM Spirits Limited (48 years of		5873472
Jasbeer Singh	Vice President – Exports	Permanent	64	01-Oct-2014	BSc., MBA(over 21 years of experience)	N.A.	0.00%	5168900
Amitabh Singh	Vice President	Permanent	55	16-Apr-2013	B.Sc. Engineering (31 years of experience)	M/s Radico Khaitan Limited	0.00%	5600000
Pankaj Tyagi	Vice President	Permanent	48	14-May-2015	B.Sc. Engineering (24 years of experience)	M/s Brahamaputra Biochem Pvt. Ltd.	0.00%	5168900

Notes:

- 1. The percentage of equity share holding mentioned as above is as on 31st March 2022.
- 2. None of the Directors or employees are inter related to each other except Sh. Ajay K. Swarup, Managing Director of the company is the father of Sh. Shekhar Swarup, Joint Managing Director of the company.

EMPLOYEE STOCK OPTION SCHEME

The Employee Stock Option Scheme was approved by the shareholders in the Annual General Meeting held on September 24, 2021. Total 2,87,992 Options were approved under the Employee Stock Option Scheme. However no option was granted during the Financial Year. AS per the scheme option granted can be vested after minimum period of one year. However during the period

neither Option granted nor vested. The Employee Stock Option Scheme containing all the relevant terms & conditions can be access at https://www.globusspirits.com/investors_corporate_ governance.php. This is to further inform to the shareholders that i) The Shares arising out of Exercise of Vested Options shall not be subject to any lock-in period from the date of allotment of such Shares under ESOP 2021 and ii) The shares issued under ESOP are not subject to buyback scheme.

ANNUAL RETURN

Annual Return of the Company in Form MGT-7, in accordance with Section 92(3) of the Companies Act, 2013 read with the Companies (Management and Administration) Rules, 2014, is available on Company's website <u>www.globusspirits.com</u> and can be accessed through link https://www.globusspirits.com/ investors_corporate_governance.php.

CONSERVATION OF ENERGY / TECHNOLOGY ABSORPTION / RESEARCH & DEVELOPMENT ETC.

Particulars as required under Rule 8 (3) of the Companies (Accounts) Rules, 2014 are given in **Annexure I** and form part of this report.

MANAGEMENT'S DISCUSSION AND ANALYSIS OF FINANCIAL CONDITION AND RESULTS OF OPERATIONS.

Management's Discussion and Analysis Report has been annexed & forms part of the Annual Report.

DIRECTORS RESPONSIBILITY STATEMENT

Pursuant to the requirement under Section 134 (5) of the Companies Act, 2013, with respect to Directors Responsibility Statement, it is hereby confirmed

- That in preparation of the Annual Accounts for the financial year 2021-22, the applicable Accounting Standards have been followed along with explanation relating to material departures, if any.
- That the Directors have selected such accounting policies and applied them consistently and made judgments and estimates that are reasonable and prudent so as to give a true and fair view of the State of Affairs of the Company as at 31st March, 2022 and of the results of the Company for that period.
- That the directors had taken proper and sufficient care for the maintenance of adequate accounting records in accordance with the provisions of the Companies Act,

2013, for safeguarding the assets of the Company and for preventing and detecting fraud and other irregularities.

- 4. That the directors had prepared the Annual Accounts for the financial year 2021-22 on a going concern basis.
- 5. That they have laid down internal financial controls to be followed by the Company and that such internal financial controls are adequate and operating properly; and
- 6. That they have devised proper systems to ensure compliance with the provisions of all applicable laws and that such systems were adequate and operating effectively.

NUMBER OF MEETINGS OF THE BOARD

4 meetings of the Board of Directors of the Company were held during the year. For detail of the meetings, please refer to the Corporate Governance Report, which forms part of this Report.

AUDIT COMMITTEE

Composition and other details pertaining to Audit Committee has been disclosed in the Corporate Governance Report.

INDEPENDENT DIRECTORS' DECLARATION

Mr. Santosh Kumar Bishwal, Mr. Vivek Gupta, Mr. Kunal Agarwal, Mr. Sunil Chadha and Ms. Ruchika Bansal, who are Independent Directors, have submitted a declaration that each of them meets the criteria of independence as provided in Sub-Section (6) of Section 149 of the Act and SEBI (Listing Obligations and Disclosure Requirements) Regulations, 2015. Further, there has been no change in the circumstances which may affect their status as independent director during the year.

POLICY OF DIRECTORS' APPOINTMENT AND REMUNERATION

Company's policy on Directors' appointment and remuneration including criteria for determining qualifications, positive attributes, independence of a director and other matters provided under section 178(3) of the Act are covered in Corporate Governance Report which forms part of this Report.

CODE OF CONDUCT FOR DIRECTORS AND SENIOR MANAGEMENT

The Directors and members of Senior Management have affirmed compliance with the Code of Conduct for Directors and Senior Management of the Company. A declaration to this effect has been signed by the Managing Director and forms part of the Annual Report.

CODE FOR PREVENTION OF INSIDER TRADING

Your Company has adopted a comprehensive 'Code of Conduct to Regulate, Monitor and Report of Trading by Insiders' and also a 'Code of Practices and Procedures for Fair Disclosure of Unpublished Price Sensitive Information' relating to the Company, under the provisions of the Securities Exchange Board of India (Prohibition of Insider Trading) Regulations, 2015. The Board of Directors have approved and adopted the 'Code of Conduct to Regulate, Monitor and Report of Trading by Insiders' and a 'Code of Practices and Procedures for Fair Disclosure of Unpublished Price Sensitive Information'.

RELATIONSHIP BETWEEN DIRECTORS INTER-SE

None of the Directors are related to each other within the meaning of the term "relative" as per Section 2(77) of the Act and SEBI (Listing Obligations & Disclosure Requirements) Regulations, 2015 except Sh. Shekhar Swarup (Joint Managing Director) is the son of Sh. Ajay Kumar Swarup (Managing Director) of the Company.

ANNUAL PERFORMANCE EVALUATION

The company has a mechanism for annual performance evaluation of every Individual Directors and the Board as a whole as well as its various committees.

PARTICULARS OF LOANS, GUARANTEES AND INVESTMENTS

There have been no loans, guarantees and investments under Section 186 of the Act during the financial year 2021-22.

SECRETARIAL STANDARDS

All the provisions of Secretarial standards has been complied by the Company during Financial Year 2021-22.

TRANSACTIONS WITH RELATED PARTIES

The Company has entered into contract / arrangements with the related parties in the ordinary course of business and on arm's length basis. The details are mentioned in the notes to accounts of the financial statements. Policy on materiality of Related Party Transactions can be accessed on the company's website www. globusspirits.com.

INTERNAL CONTROL

The information about internal controls is set out in the Management Discussion & Analysis report which is attached and forms part of this Report.

RISK MANAGEMENT

The Company has a Risk Management Committee & also it has in place a Risk Management Policy to deal with various risks arising in the course of business. The key responsibilities of Risk Management Committee are namely, Identification of risks, Implementing and monitoring the risk management plan for the Company and reframe the risk management plan and policy as it may deem fit, lay down procedures to inform Board members about the risk assessment and minimization procedures, Monitoring and reviewing of the risk management plan from time to time and activities as may be required to be done under the Companies Act 2013 or SEBI listing Regulations.

VIGIL MECHANISM

The Company has established a vigil mechanism for Directors and employees to report their genuine concerns.

DIVIDEND DISTRIBUTION POLICY

As required under Regulation 43A of the Listing Regulations, the Company has formulated a Dividend Distribution Policy. This policy can be viewed on the Company's website at www. globusspirits.com.

PARTICULARS OF REMUNERATION

The information required under section 197 of the Companies Act, 2013 and the rules made there under, in respect of employees of the Company, is follows :-

(a) The ratio of the remuneration of each director to the median remuneration of the employees of the Company

Executive Directors	Ratio to the Median Remuneration*
Mr. Ajay Kumar Swarup	105.32
Mr. Shekhar Swarup	90.28
Mr. Manik Lal Dutta	35.38
Dr. Bhaskar Roy	23.57
Non-Executive Directors (Sitting Fees only)	
Sh. Santosh Kumar Bishwal	1.32
Sh. Vivek Gupta	1.32
Sh. Kunal Agarwal	0.54
Sh. Sunil Chadha	0.72
Ms. Ruchika Bansal	0.30

* for the purpose of comparison 12 months salary has been considered for all the employees even though any employee has worked for less than 12 months

(b) The percentage increase in remuneration of each Director, Chief Executive Officer, Chief Financial Officer, Company Secretary or Manager, if any, in the financial year

Name of the Person	% increase in Remuneration
Mr. Ajay Kumar Swarup (Managing Director)	20%
Mr. Shekhar Swarup (Joint Managing Director)	20%
Mr. Manik Lal Dutta (Executive Director)	8%
Dr. Bhaskar Roy (Executive Director)	8%
Sh. Santosh Kumar Pattanayak (Company Secretary)	12%

(c) The percentage increase in the median remuneration of employees in the financial year

8% (Since there is lot of variation in the no. of employees during the current year as compare to previous year, comparison of the exact median remuneration may not be accurate.)

- (d) The number of permanent employees on the rolls of Company as on 31/03/2022: 746
- (e) The average percentile increase already made in the salaries of employees other than the managerial personnel in the last financial year and its comparison with the percentile increase in the managerial remuneration and justification thereof and point out if there are any exceptional circumstances for increase in the managerial remuneration

The average increase in salaries of employees other than managerial personnel in 2021-22 was 9% approximately. Percentage increase in the managerial remuneration for the year was also approximately 13.6%.

(f) The affirmation that the remuneration is as per the

(Dr. Bhaskar Roy)

Company Secretary

remuneration policy of the Company

The Company's remuneration policy is driven by the success and performance of the individual employees and the Company. Through its compensation package, the Company endeavors to attract, retain, develop and motivate a high performance staff. The Company follows a compensation mix of fixed pay, benefits and performance based variable pay. Individual performance pay is determined by business performance and the performance of the individuals measured through the annual appraisal process. The Company affirms remuneration is as per the remuneration policy of the Company.

PECUNIARY RELATIONSHIP OR TRANSACTIONS OF NON-EXECUTIVE DIRECTORS

During the year, the Non-Executive Directors of the Company had no pecuniary relationship or transactions with the Company.

ACKNOWLEDGEMENT

The Board wishes to place on record its appreciation for the wholehearted support and valuable co-operation extended to the Company by the Central & the State Governments, Bankers, Suppliers, Associates, Contractors, employees and shareholders.

For and on behalf of the Board of Directors

Executive Director & COO

(Ajay K. Swarup) **Managing Director**

(Santosh Kumar Pattanayak)

(Shekhar Swarup) **Joint Managing Director**

Annexure to the Directors' Report 2021-22

Particulars required under Rule 8 (3) of the Companies (Accounts) Rules, 2014.

Conservation of Energy (A)

Conservation of energy is a high priority area for the Company and the Company has proper system for reduction of consumption of energy.

Energy Conservation Measures Taken: a)

- 1) Setting up evaporators for all plants to concentrate effluent which will give value addition of final product as cattle feed, zero discharge for environmental protection and water availability as hot condensate for process reuse, saving on use of fresh cold water and heat/energy saving.
- 2) Recycle of hot high temperature spent lyes and hot condensate streams for process/boiler and saving fresh cold DM water and energy in terms of heat saving with hot spent lyes.
- 3) Lowering the steam pressure in jet cookers to enable generation of power from steam used and reduce steam consumption to 50% of the present usage.
- Additional Investments & Proposals, if any, being implemented for reduction of consumption of Energy: b)
 - 1) Increasing alcohol percentage in fermentation thereby lowering effluent quantity generation and production at lower steam consumption per liter of product.
 - Reconfiguration of high temperature streams to reduce steam consumption in process such as liquefaction & 2) evaporation.
- Impact of measures at (a) & (b) above for reduction or energy consumption & consequent impact on the cost of C) production of goods:

-As mentioned in point (a)

(B) **Technology Absorption**

FORM - B

(Form for Disclosure of Particulars with respect to Absorption.)

- The Company's plants are based on indigenous technology which has been fully absorbed. (i)
- The Company does not have separate Research & Development Section. However, steps are being taken continuously (ii) for:

2021-2022

- Improvement in product quality а
- b Improvement in productivity
- Improvement in cost effectiveness С
- Expenditure of R & DNil (iii)

Foreign Exchange earnings & Outgo (C)

Foreign Exchange earnings	s (Export Sale)	INR26.26crores
Foreign Exchange used	(Import of Machine)	NIL

For and on behalf of the Board of Directors

(Dr. Bhaskar Roy) **Executive Director & COO**

(Santosh Kumar Pattanavak)

Company Secretary

(Ajay K. Swarup) **Managing Director**

2020-2021

NIL

INR49.38crores

(Shekhar Swarup) **Joint Managing Director**

Annexure -II CORPORATE SOCIAL RESPONSIBILITY

1. Brief outline on CSR Policy of the Company:

The Corporate Social Responsibility Policy ('CSR Policy') of Globus Spirits Limited has been formulated in accordance with Section 135 of the Companies Act 2013 and the rules made there under. The CSR Policy shall apply to all the CSR activities undertaken by the Company.

2. **Composition of the CSR Committee**

SI. No.	Name of Director	ector Designation/Nature of Directorship of Directorship of CSR Committee held during the year		Number of meetings of CSR Committee attended during the year
	Mr. Santosh Kumar Bishwal	Chairman	4	4
	Mr. Vivek Gupta	Member	4	4
	Mr. Shekhar Swarup	Member	4	4
	Dr.Bhaskar Roy	Member	4	4

- 3. on the website of the company: www.globusspirits.com
- 4. (Corporate Social responsibility Policy) Rules, 2014, if applicable:

The provisions relating to Impact assessment of CSR project carried out in pursuance of sub-rule rule (3) of rule 8 of the Companies (Corporate Social responsibility Policy) Rules, 2014 is not applicable on the company.

5. Responsibility Policy) Rules, 2014 and amount required for set off for the financial year, if any -

SI. No.	Financial Year		Amount required to be set-off for the financial year, if any (in ₹)
		Nil	

- Average net profit of the company as per section 135(5): ₹ 102,98,33,116/-6.
- 7. (a) Two percent of average net profit of the company as per section 135(5): ₹ 2,05,96,662/ (b) Surplus arising out of the CSR projects or programmes or activities of the previous financial year: Nil (c) Amount required to be set off for the financial year, if any : Nil (d) Total CSR obligation for the financial year (7a+7b-7c) : ₹ 2,05,96,662/
- 8. (a) CSR amount spent or unspent for the financial year:

Total Amount spent for the	Amount Unspent (in ₹)** (** including the amount unspent for the previous year.)								
Financial year. (in ₹)		nsferred to unspent per section 135(6)	Amount transferred to any fund specified under Schedule VII as per second proviso to section 135(5)						
	Amount	Date of transfer	Name of the Fund	Amount.	Date of transfer				
₹ 2,14,23,000	4,23,000 -		-	-	-				

Place : New Delhi

26 Globus Spirits Limited

Web-link where Composition of CSR committee, CSR Policy and CSR projects approved by the board are disclosed

Details of Impact assessment of CSR projects carried out in pursuance of sub-rule (3) of rule 8 of the Companies

Details of the amount available for set off in pursuance of sub-rule (3) of rule 7 of the companies (Corporate social

(b) Details of CSR amount spent against ongoing projects for the financial year: Nil 8

S. No.	Name of the Project	Item from the list of ac- tivities in Schedule VII to the Act.	NO		tion of Project	Project duration	Amount allocated for the project (in Rs. Million)	Amount spent in the current financial year (in Rs. Mil- lion)	Amount transferred to unspent CSR account for the project as per Section 135(6) (in Rs. Million)	tation	tation Impl	f Implemen- – Through ementing gency
				State	District						Name	CSR Reg- isteration Number

(c) Details of CSR Amount spent against other than ongoing projects for the financial year:

(1)	(2)	(3)	(4)	(5)		(6)	(7)	(8)	
SI.	Name of the	Items from the	Local	Locatio	n of the	Amount	Mode of	Mode of im	plementation
No.	project	list of activities	Area	proj	ect	spent for	Implementa-	Through I	mplementing
		in schedule VII to	(Yes/			the project	tion- Direct	ag	jency
		the Act	No)	.		(in ₹)	(Yes/No)		
				State	District			Name	CSR Reg-
									istration Number
	Freedord in		NIa	Duraiala	Fe- :	25 lakhs	No	M/s India	
1	Engaged in eradicating	(iv) Ensuring	No	Punjab	Fazilka	25 Iakris	INO		CSR00007947
	environment	Environmental						Paryavaran Sahayak	
	pollution	sustainability						Foundation	
	•	(ii) proporting	Yes.	Llon iono	Samalkha	0.08 lakhs	Yes	Toundation	
2	Providing basic facilities and	(ii) promoting education	res.	Haryana	Samaikna	0.06 18615	res	-	-
	amenities in schools	education							
3		(i) Dromoting boolth	Vaa	Rajasthan	Behror	3.44 lakhs	Yes		
3	Providing COVID related relief.	(i) Promoting health care including	Yes	Rajasthan	Deniror	3.44 IAKIIS	res	-	-
		preventive health							
		care							
		(xii) Disaster man-							
		agement, including							
		relief.							
4	Conducting	(ii) promoting	Yes	Rajasthan	Behror	185.71	Yes	M/s GRAS	CSR00020883
	Training and skill	education, includ-		&	&	lakhs		Skill	
	Development	ing special educa-		Haryana	Samalkha			Foundation	
	Programme	tion and employ-			Батакла				
		ment enhancing							
		vocation skills							

(d) Amount spent in Administrative Overheads: Nil

(e) Amount spent on Impact Assessment, if applicable: Nil

(f) Total amount spent for the Financial Year (8b+8c+8d+8e): ₹ 2,14,23,000

(g) Excess amount for set off, if any: Nil

SI. No.	Particular	Amount (in ₹ million)
(i)	Two percent of average net profit of the company as per section 135(5)	₹ 2,05,96,662/-
(ii)	Total amount Spent for the Financial Year	₹ 2,14,23,000
(iii)	Excess amount spent for the financial year (ii)-(i)	₹ 8,26,338
(iv)	Surplus arising out of the CSR projects or programmes or activities of the previous financial years, if any	Nil
(v)	Amount available for set off in succeeding financial years [(iii)-(iv)]	₹ 8,26,338

9 (a) Details of Unspent CSR amount for the preceding three financial years: Nil

SI. No.	Preceding Financial Year	Amount transferred to unspent CSR Account under section 135 (6) (in ₹ million)	Amount spent in the reporting Financial Year (in Rs. million)	Amount transferred to any fund specified under Schedule VII as per Section 135(6), if any		Amount remaining to be spent in succeeding financial years. (in ₹ million)	
				Name of the Fund	Amount (in ₹)	Date of Transfer	

(1)	(2)	(3)	(4)	(5)	(6)	(7)	(8)	(9)
SI. No.	Project ID	Name of the Project	Financial Year in which the project was commenced	Project Duration	Total amount allocated for the project (in ₹)	Amount spent on the project in the reporting Financial year (in ₹)	Cumulative amount spent at the end of the reporting Financial Year (in ₹)	Status of the Project- Completed/ Ongoing

10. In case of creation or acquisition of capital asset, furnish the details relating to the asset so created or acquired through CSR spent in the financial year: Nil

- (a) Date of creation or acquisition of the capital asset(s).
- Amount of CSR spent for creation or acquisition of capital asset. (b)
- Details of the entity or public authority or beneficiary under whose name such capital asset is registered, (c) their address etc.
- 11. Specify the reason(s), if the company has failed to spend two per cent of the average net profit as per section 135(5): Nil

(Dr. Bhaskar roy) **Executive Director**

Place: New Delhi Date: August 09. 2022

(b) Details of CSR amount spent in the financial year for ongoing projects of the preceding financial year(s): Nil

(d) Provide details of the capital asset(s) created or acquired (including complete address and location of the capital asset)

For and on behalf of the Board of Directors

(Ajay K. Swarup) Managing Director

(Santosh Kumar Bishwal) (Chairman-CSR Committee)

Secretarial Audit Report For the financial year ended 31 March, 2022

(v)

[Pursuant to Section 204(1) of the Companies Act, 2013 and Rule No. 9 of the Companies (Appointment and Remuneration of Managerial Personnel) Rules, 2014]

To,

The Members, Globus Spirits Limited

CIN: L74899DL1993PLC052177

We have conducted the secretarial audit of the compliance of applicable statutory provisions and the adherence to good corporate practices by M/s Globus Spirits Limited (hereinafter called "the Company"). Secretarial Audit was conducted in a manner that provided us a reasonable basis for evaluating the corporate conducts/statutory compliances and expressing our opinion thereon.

Based on our verification of the Company's books, papers, minute books, forms and returns filed and other records maintained by the company and also the information provided by the Company, its officers, agents and authorized representatives during the conduct of secretarial audit, we hereby report that in our opinion, the Company has, during the audit period covering the financial year ended on March 31, 2022, complied with the statutory provisions listed hereunder and also that the Company has proper Board-processes and compliance mechanism in place to the extent, in the manner and subject to the reporting made hereinafter:

We have examined the books, papers, minute books, forms and returns filed and other records maintained by the Company for the financial year ended on March 31, 2022

According to the provisions of:

- (i) The Companies Act, 2013 ("the Act") and the rules made thereunder, as applicable;
- (ii) The Securities Contracts (Regulation) Act, 1956 ('SCRA') and the rules made thereunder;
- (iii) The Depositories Act, 1996 and the Regulations and Byelaws framed thereunder;
- (iv) Foreign Exchange Management Act, 1999 and the rules and regulations made thereunder to the extent of Foreign Direct Investment, Overseas Direct Investment and External Commercial Borrowings;

The following Regulations and Guidelines prescribed under the Securities and Exchange Board of India Act, 1992 ('SEBI Act'), wherever applicable :-

- (a) The Securities and Exchange Board of India (Substantial Acquisition of Shares and Takeovers) Regulations, 2011;
- (b) The Securities and Exchange Board of India (Prohibition of Insider Trading) Regulations, 2015;
- (c) The Securities and Exchange Board of India (Issue of Capital and Disclosure Requirements) Regulations, 2018;
- (d) The Securities and Exchange Board Of India (Share Based Employee Benefits and Sweat Equity) Regulations, 2021;
- (e) The Securities and Exchange Board of India (Issue and Listing of Non Convertible Securities) Regulations, 2021;
- (f) The Securities and Exchange Board of India (Registrars to an Issue and Share Transfer Agents) Regulations, 1993 regarding the Companies Act 2013 and dealing with client;
- (g) The Securities and Exchange Board of India (Delisting of Equity Shares) Regulations, 2009;
- (h) The Securities and Exchange Board of India (Buyback of Securities) Regulations, 2018.
 - (i) The Securities and Exchange Board of India (Listing Obligations and Disclosure Requirements) Regulations, 2015 and;
 - (j) The Securities and Exchange Board of India
 (Depositories and Participants) Regulations, 2018

We have also examined compliance with the applicable clauses of the following:

- (i) Secretarial Standards issued by the Institute of Company Secretaries of India.
- The Listing Agreements entered into by the Company with BSE Limited and National Stock Exchange of India Limited.

During the period under review the Company has complied with the provisions of the Act, Rules, Regulations, Guidelines, Standards, etc. mentioned above.

We further report that:

The Board of Directors of the Company is duly constituted with proper balance of Executive Directors, Non-Executive Directors and Independent Directors. The changes in the composition of the Board of Directors that took place during the period under review were carried out in compliance with the provisions of the Act.

Adequate notice is given to all directors to schedule the Board Meetings, agenda and detailed notes on agenda were sent at least seven days in advance except wherever a meeting was duly called on shorter notice as per the prescribed procedure, and a system exists for seeking and obtaining further information and clarifications on the agenda items before the meeting and for meaningful participation at the meeting.

Majority decision is carried through while the dissenting members' views are captured and recorded as part of the minutes.

We further report that there are adequate systems and processes in the Company commensurate with the size and operations of the Company to monitor and ensure compliance with applicable laws, rules, regulations and guidelines.

We further report that during the audit period, the Company has amalgamated its subsidiary, Unibev Limited (formerly Uber Blenders and Distillers Limited) into and with itself and has allotted shares to the other shareholder(s) of Unibev Limited under the scheme of amalgamation/arrangement. Except this event, the Company has not undertaken any such events as public or rights or preferential issue of shares, debentures or sweat equity; redemption or buy-back of securities; major decisions by the Members in pursuance to Section 180 of the Companies Act, 2013; reconstruction; Foreign Technical Collaboration or any other like event(s)/action(s) having a major bearing on the Company's affairs in pursuance of the above referred laws, rules, regulations, guidelines, standards, et cetera.

For**SKP & Co**. Company Secretaries

(CS Sundeep K. Parashar) M. No. : FCS 6136 C.P. No. : 6575 PR : 1323/2021 UDIN : F006136D000781009

Note: This report is to be read with our letter of even date which is annexed as Annexure A and forms an integral part of this report.

Place: Vaishali

Date: 09.08.2022

To, The Members, Globus Spirit Limited, CIN: L74899DL1993PLC052177

Our report of even date is to be read along with this letter.

Maintenance of secretarial record is the responsibility of the management of the Company. Our responsibility is to express an opinion on these secretarial records based on our audit.

- We have followed the audit practices and processes as were appropriate to obtain reasonable assurance about the correctness of the contents of the Secretarial records. The verification was done on test basis to ensure that correct facts are reflected in secretarial records. We believe that the processes and practices we followed provide a reasonable basis for our opinion.
- 2. We have not verified the correctness and appropriateness of financial record and Books of Accounts of the Company.
- 3. Wherever required, we have obtained the Management Representation about the compliance of laws, rules and regulations and happening of events etc.
- 4. The compliance of the provisions of corporate and other applicable laws, rules, regulations, standards is the responsibility of management. Our examination was limited to the verification of procedure on test basis.
- 5. The Secretarial Audit report is neither an assurance as to the future viability of the company nor of the efficacy or effectiveness with which the management has conducted the affairs of the company.

For**SKP & Co**. Company Secretaries

(CS Sundeep K. Parashar) M. No. : FCS 6136 C.P. No. : 6575 PR : 1323/2021 UDIN : F006136D000781009

Place: Vaishali Date: 09.08.2022

CERTIFICATE OF NON-DISQUALIFICATION OF DIRECTORS

(Pursuant to Regulation 34(3) and Schedule V, Para C, Sub-clause (10)(i) of the SEBI (Listing Obligations and Disclosure Requirements) Regulations, 2015)

To, The Members Globus Spirits Limited New Delhi

We have examined the relevant registers, records, forms, returns and disclosures received from the Directors of Globus Spirits Limited having CIN L74899DL1993PLC052177 and having registered office at F-0, Ground Floor, The Mira Corporate Suites, Plot No. 1&2, Ishwar Nagar, Mathura Road New Delhi-110065 (hereinafter referred to as 'the Company'), produced before us by the Company for the purpose of issuing this Certificate, in accordance with Regulation 34(3) read with Schedule V, Para-C, Sub clause 10(i) of the Securities Exchange Board of India (Listing Obligations and Disclosure Requirements) Regulations, 2015.


In our opinion and to the best of our information and according to the verifications, including Directors Identification Number (DIN) status at the portal www.mca.gov.in, as considered necessary and explanations furnished to us by the Company & its officers, we, hereby, certify that none of the Directors on the Board of the Company as stated below for the Financial Year ended on March 31, 2022 has been debarred or disqualified from being appointed or continuing as Directors of companies by the Securities and Exchange Board of India, Ministry of Corporate Affairs, or any such other Statutory Authority :

Sr. No.	Name of Director	DIN
1.	Mr. Ajay Kumar Swarup	00035194
2.	Mr. Shekhar Swarup	00445241
3.	Mr. ManikLal Dutta	00769308
4.	Ms. Santosh Bishwal Kumar	01098021
5.	Mr. Vivek Gupta	00035916
6.	Mr. KunalAgarwal	02416218
7.	Mr. Bhaskar Roy	02805627
8.	Mr. Ruchika Bansal	06505221
9. Mr. Sunil Chadha		00401305

Ensuring the eligibility for the appointment / continuity of every Director on the Board is the responsibility of the management of the Company. Our responsibility is to express an opinion on these, based on our verification. This certificate is neither an assurance as to the future viability of the Company nor of the efficiency or effectiveness with which the management has conducted the affairs of the Company.

For **SKP & Co**. Company Secretaries

(CS Sundeep K. Parashar) M. No. : FCS 6136 C.P. No. : 6575 PR : 1323/2021 UDIN : F006136D000781009

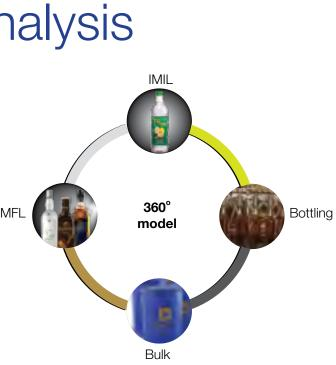


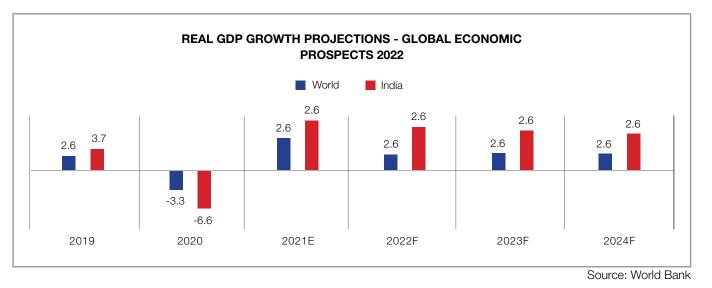
Management Discussion & Analysis

MACROECONOMIC SCENARIO

Fiscal 2022 was slated to be the year of recovery after Covid-19 curtailed operations for many industries for a significant portion of Fiscal 2021. India witnessed a strong recovery in H2FY22 especially after relaxation of lockdown and other restrictions post the second wave of COVID-19 pandemic. An increased demand from consumers fueled the recovery of the Indian economy. The World Bank estimates that the outlook for the near-term is promising, with the real GDP of the world expected to grow by 3.0% in 2023 and 2024 and for India, that number is more than double at 7.1% and 6.5% respectively. (Source: Global Economic Prospects, World Bank).

Place: Vaishali Date: 09.08.2022





INDIAN SPIRITS INDUSTRY

The Indian spirits industry holds great potential in India with its 1.3 billion population that is the demographic sweet spot for the consumer industry. With one of the youngest population makeups in the world with ~50 % of its population below the age of 25; and ~65% of the population below the age of 35, coupled with rapid urbanization that is expected to enhance disposable income, the Indian Spirits Industry is set for a strong growth path.

The Indian spirit industry has faced many disruptions in recent years, some of them are excise duty hikes across states, changes in route-to-market in some states, demonetization, highway ban, GST implementation, and the ongoing pandemic. However, we believe from hereon the industry will do well and demand will pick up as there are many tailwinds. The Indian market is huge and has great potential for all the players in this space, we firmly believe there is room for everyone in this industry. The age demographics are in India's favor and because of rapid urbanization, the industry will continue to witness healthy demand.

The Indian Spirits industry consists of two distinctive markets differentiated based on target audience, product characteristics and distribution network:

The Indian Spirits can be bifurcated into two parts based on the pricing, target audience, product characteristics, and the distribution network:

- 1. Indian Made Indian Liquor (IMIL)
- 2. Indian Made Foreign Liquor (IMFL)

Parameter	IMIL	IMFL
-	Socio-economic D, comprising ~40% of population excluding below poverty line population	More affluent, socioeconomic sections C and upwards
	~11% CAGR** for households with Household Premium ness Index (HPI) *between 6-10 (~SEC D)	Higher growth in IMFL with increasing affluence in India: e.g., ~14%+ CAGR for households with HPI >10 (SEC C+)
Taste Preference	Local fruit flavour dominated market, varies with states	North India - Whisky East India - Rum South India - Brandy & Rum
Point of Purchase	State Government Regulated vends; Banned in Southern India, apart from dry states	Standalone retail outlets, department stores and Government owned shops in some states like Delhi
Excise Control	Highly regulated: Distillery must for selling in the state of sale Excise of Rs 15 per Proof Litre	Less restricted than IMIL, but higher excise duties of minimum of Rs 40 per Proof Litre
Alcohol Content	~30% on average Earlier made from Rectified Spirits, now increasingly trending towards ENA	42.8% IMFL is made from ENA (higher purity 96%)
Min Retail Price	Rs 30-40 per nip (smallest size)	Starts from Rs 80-100 per nip (economy brands)
Brand Loyalty	Low with high distributor power and price sensitive consumer; now changing in line with increasing brand consciousness	High with multiplicity of purchase options and more affluent consumer



The Indian market is shaping into an hourglass shaped market with product development efforts being aimed either at the top where margins are high or at the base where volumes are high, backed with high growth as well.

The Indian market is heading towards premiumization as players in the industry are introducing newer brands that suit consumers' preferences and the core focus is on brand recognition. The goal is to ladder up the existing consumer base to a premium version of their products which will eventually lead to stronger brand recognition and consumer base.

Value and Value Plus Segment

The Value segment is evolving from a restricted quota-based, commoditized market to a consumer driven brand based industry. The main attractiveness of this market lies in its sizable base, comprising SEC-D and below which could translate into ~40% of total population (excluding Below Poverty Line).

The growth in this segment is expected to be driven by growing consumer base, rising rural incomes and consumption, conversion from illicit/ toddy to Value segment with increasing awareness about health and quality, conducive regulatory policies and aided by growth in population. In the short run, the Value segment could benefit from lower discretionary incomes, which would push up the demand for lower priced liquor.

WHO, in 2010, estimated the illicit and unreported segment at ~75% of the reported market. Though this percentage may have reduced since then, it would still be sizable representing a large opportunity for the industry. The State Governments are expected to play an important role in this conversion. While they are developing the organized Value and Value Plus market to prevent hooch tragedies, the excise revenue potential is also significant.

Premium Segemnt

After experiencing rapid growth during 2001 to 2011 period, growth in the premium segment slowed down significantly and has been flat for the last few years. The mass segment has borne the brunt with volumes declining though this has been partly offset by growth in the premium segment. Nonetheless, the market at present is still dominated by strong national brands at low price points. The 300+ million cases market is undergoing a transformation with newer entrants, challenging the traditional labels and more so in the higher price points. There are high potential niche opportunities that are emerging in the space.

Covid-19 impact and subsequent recovery

The second and third waves had impacted the industry as there was a lockdown throughout the nation which disrupted the supply chain. Also, because of this, there were no parties or social gatherings which took place which reduced the demand for alcohol consumption. However, some part of it was recovered because of the increase in in-house consumption. However, as the economy is opening up as lockdowns are being lifted and the majority of the population is fully vaccinated, we see good times ahead. In the last year, many states have rolled back the additional duties and ad-hoc charges they had put in place to battle Covid-19 during the month of May in 2020. As the volumes were impacted because of the additional duties, the majority of the states are back to pre-covid rates.

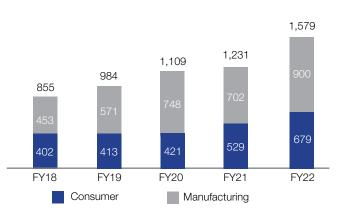
The following table summarises some of the actions taken by the states:

State	Rate hike during Covid-19	Recent Development
Rajasthan	10% increase in excise duty on IMFL	Withdrew the hike but only for beer
Delhi	70% Covid Cess on MRP	Rolled back 70% covid cess & increased VAT by 5%
Karnataka	11% increase in excise duty	
Andhra Pradesh	75% increase in excise duty	Reduced by 2-30%
Telangana	15% Covid Cess on MRP	
West Bengal	30% additional sales tax	Reduced to 15%
Odisha	30% Covid Cess on MRP	
Punjab	Additional excise of Rs 10 per bottle	
Tamil Nadu	15% increase in excise duty	
Kerala	35% Covid Cess on IMFL	
Assam & Meghalaya	25% increase in excise duty	Withdrew the hike
Uttar Pradesh	Hike of Rs 5 to Rs 400 depending upon type and size	
Jammu & Kashmir	50% increase in excise duty	Withdrew the hike
Goa	20% increase in excise duty	

BUSINESS OVERVIEW

In Fiscal 2022, despite the pandemic, the consolidated Net Revenue (net of excise duty) of Rs 1,579 crore was higher by 28% year-on-year from Rs 1,231 crore in Fiscal 2021. EBITDA grew to Rs 335 crore from Rs 262 crore in Fiscal 2021 and Net Profit after Tax rose to Rs 187 crore from Rs 144 crore in Fiscal 2021. This significant jump can be attributed to a higher share of consumer business, better realisations, lower finance costs on account of paring of debt and lower cost of debt. This performance was achieved despite the pandemic led restrictions in the initial period as well as the floods in Bihar and plant shutdown in Harayana and inflationary input cost scenario.

Net Revenue Breakup (Rs crore)



BUSINESS SEGMENTS

1. Manufacturing Segment

The manufacturing business revenue, comprising (a) Bulk alcohol manufacturing (b) Franchisee IMFL (third party bottling) and c) By-Products, was Rs 900 crore during Fiscal 2022 which was up by 26% YoY, despite the impact of flood disruptions in Bihar and plant shutdown in Haryana. However, we have strongly recovered and both Haryana and Bihar plants are operational at the normal capacity since mid of Dec-21. Also, the newly added West Bengal capacity in Q4-Fiscal 2022 has fueled the growth the manufacturing business.

Bulk Alcohol: The bulk alcohol division is the backbone of your company's integrated model and provides high quality Extra Neutral Alcohol to the other divisions, ensuring a sustainable competitive advantage. Several structural changes that were set in motion over the past few years are beginning to play out and this is further strengthening our play. Ethanol blending in India has reached the target of 10 per cent blending that was set by the Government, further it has advanced by five years its target for achieving 20% ethanol blending in petrol.

For the Fiscal 2022, bulk alcohol sales for your Company were 116 million bulk litres as compared to 103 million bulk litres in Fiscal 2021. Despite the impact of Covid-19 in the initial part of the fiscal and disruptions due to floods in Bihar and maintenance shutdown in Haryana, the capacity utilisation was at 83%. The bulk realisations at Rs 55.9 per litre in Fiscal 2022 as against Rs 53.2 per litre in Fiscal 2021, underscores the structural shift that has played out.

Franchisee Bottling: With re-opening of the dine-in segment and hotel sales, our bottling operations saw some recovery with 2.9 million cases as opposed to 2.8 million cases bottled in FY21. Your Company has bottling contracts with ABD India in the state of Rajasthan and with United Spirits in the states of Haryana and West Bengal to manufacture their flagship brands. Your company's strong management, deepened relations backed by captive high quality Extra Neutral Alcohol (ENA) gives unmatched value to top IMFL companies.

By-products: Our other products, that is, Animal Feed Supplements (AFS), CO_2 and Hand Sanitisers has been a strong focus area for the Company. The By-product segment contributed about 15% to the Total Income in Fiscal 2022. The market prospects for AFS remain promising and while offtake is not a concern, prices are volatile due to linkage to soya which is an agricultural commodity.

2. Consumer Business

The consumer business revenue, comprising largely of Value and Value Plus segment (IMIL) and Premium Segment (IMFL), has shown strong performance in Fiscal 2022 and grew by ~32% year-on-year to reach Rs 679 crore from Rs 514 crore in Fiscal 2021, on the back of higher volumes and better product mix.

Value Segment

This segment has seen itself morph on the back of changing demand due to increase in income in the rural and semi urban markets. As a strong player in this segment and a market leader in some, we have been able to post strong growth even during these challenging times. In Rajasthan the Company's market share has increased to almost 32% on the back of strong performance of the Value Plus segment. Haryana volumes picked up and helped us with a market share of 10%. Our recent expansion at West Bengal facility is about to give us an added impetus to not only expand our portfolio of offerings, but this will also allow us to capture certain market surges in that geography. The consolidated Value and Value Plus segment sales stood at 14.6 million cases in Fiscal 2022 as against 12.3 million cases in Fiscal 2021.

Select Brands from Value and Value Plus Portfolio



1st **IMIL brand in India** positioned as awesome mix of natural lemon flavor with strong yet smooth blend profile



Popular dark spirits' brand

Positioned as refreshing and juicy as Orange

Goldee

1st mixed fruits blend in IMIL Latest launch

Smooth palette with an explosion of mixed fruits flavour in its aftertaste. A refreshing blend inspired by the local fruits of Haryana.



Tribute to the most popular romantic tales of the region. Smooth blend to enjoy straight up.

Heer Ranjha

Note: Value Segment: Includes all country liquor and Medium Liquor Brands



Tribute to Rajasthani folk dance ;

Blend popular in the harsh winter months of the desert region

Premium Segment

Your Company has been working on building a strong portfolio of brands under its Premium Liquor segment (erstwhile Unibev Limited, a subsidiary company which is merged with Globus Spirits Limited). With an established presence in Pondicherry, Karnataka, Telangana, Andhra in the South and West Bengal, Chhattisgarh, Odisha in the Middle and the East, and Maharashtra, Goa in the West. We will be looking for organic and inorganic growth opportunities which means we will be adding more brands and strengthing the existing ones.

The size of the semi-premium whisky segment is almost 50 million cases, whereas premium whisky is almost 15 million cases and super premium whisky is almost 2 million cases annually. The segments present a significant opportunity for growth.

Expansion Plan

Your Company plans to expand in those areas that continue to remain deficit in ENA for beverage and Ethanol for petrol blending.

- Brownfield expansion of 140-kilo litre per day capacity at West Bengal came online towards the end of third quarter of Fiscal 2022.
- In Jharkhand the new capacity of 140 KLPD with bottling plants likely to be operational by Q2FY23.
- In West Bengal & Jharkhand, enhancing the capacity by 60 KLPD at each of the locations, which is likely to be commissioned by end of 2022.
- Greenfield project in Odisha new capacity of 200 KLPD for Ethanol and ENA with bottling plants.
- Greenfield project in Uttar Pradesh the Board of Directors have approved capacity of 200 klpd for Ethanol and ENA with bottling capacity and land acquisition is underway.

Financial Highlights

- Net Revenues at Rs 1,579 Crores, up by 28% y-o-y.
- EBITDA at Rs 335 Crores with EBITDA margin of 21.1%.
- PAT at Rs 187 Crores, with margin of 11.8%.

Environmental Compliance

Your Company is a zero-wastewater discharge company. We care for the environment as we believe in the philosophy of sustainable development. Air pollution is controlled through the installation of relevant control devices like ESPs which help in bringing air discharge to within permissible limit. Following are the steps we have undertaken in the new expanded capacity:

Air Pollution

- a) Step forward to achieving zero discharge (explained below)
- b) Air Pollution control through installation of the relevant Control devices with ESPs
- c) Air pollution control through collection, purification, and sale of CO2. All Carbon dioxide generated in fermentation shall be collected purified and sold to buyers including soft drink manufacturers and others thus abating air pollution.
- d) Proper disposal of all effluent related products such as spent grain and fly ash. Spent Grain shall be sold as cattle feed (see below) and fly ash/ash disposed off for land fill or for brick making.

Details of Zero Discharge – Liquid Discharges

Achieved through the following steps:

- 1. Separation of spent grain from spent wash: The spent wash emerging from distillation (waste) would be passed through suitable equipment for the separation of spent grain.
- 2. Evaporation of Spent Wash: The lean spent wash would then be evaporated and concentrated to syrup in an evaporator specially put for the purpose which is integrated with the Distillation plant. This would be required to enable its drying later.
- 3. Mixing the concentrated spent wash with spent grain: The syrup spent wash and the spent grain obtained would be mixed to form Wet Grain which can be disposed as cattle feed.
- 4. Drying the same to powder: To improve on the quality of the Wet grain produced above the same would be dried and sold as dried cattle feed.

Water Management

- 1. All water re-circulated to process with or without treatment thus no discharge of any water stream.
- 2. Surplus water used in make ups or in the boiler and cooling towers after treatment.
- 3. Condensate from process reused in the boiler as boiler feed water.
- 4. Condensate from evaporator reused in the process after treatment.
- 5. All cooling water is through recirculation.
- 6. All bottle washing water reused after treatment in the process or used for horticulture.

Thus, achievement of zero discharge on all streams as per requirement of the Pollution Boards

R&D Activities in Globus (Technology)

- a) Higher efficiencies of conversion: The expansion was done with the state-of-the-art latest technologies to get the best conversions to alcohol at the highest efficiencies. This would be in line with the best practices being followed. We are also working on improving conversions not only of starch but also to alcohol with new strain enzymes and yeasts.
- b) Improving Distillation techniques and translating that to the plant in the expansion – Multi-pressure: To improve both on quality and energy consumption the distillation plant shall be of the multi-pressure design which would give us the benefit of both. The quality would be matched with the best alcohol available in the country.
- c) Looking at alternate disposals of spent grain: To keep in line with the requirements of government regulations we would look at the waste as cost centre and are looking at alternative markets in the cattle feed segment for its best disposal at the best price. Branding of the product is also being examined.
- d) Looking at better blends as final product diversification: With better quality alcohol available we are moving to higher segments in the potable alcohol sector with better blends and brands and would be launching further brands in the future to build our market.

Risk Management

The nature of our business is such that it is subject to certain risks at different points of time. Some of these include escalation in the cost of raw materials and other inputs, increasing competitive intensity from other players, changes in regulation from central and state governments, changes in supplier-distributor relationship, labour shortage. Your company has always had a proactive approach when it comes to risk management where it periodically reviews the risks and strives to develop appropriate risk mitigation measures for the same. To enhance this focus, your company has formed a Risk Management Committee to frame, implement and monitor risk management plan.

Internal Control Systems

Your Company has ensured that stringent and comprehensive controls are put in place to ensure the optimal and efficient utilization of resources and to ensure safety and protection of all assets from unauthorized use. An extensive program of internal, external audits along with periodic reviews by the management is carried out to ensure compliance with the best practices.

Human Capital Overview

Your Company considers human capital a core area for sustainable growth and has been making conscious efforts to engage and develop human capital at all levels. The Human Resource Department of your Company is highly focused on enhancing stakeholder value by ensuring a fit between the management of an organization's employees, and the overall strategic direction of the company. Over the years your company has been able to build a team of qualified, dedicated & motivated professionals. The working atmosphere provided to the employees is aimed at creating a sense of ownership which helps them to shoulder greater responsibilities. As on 31st March 2022, the employee (excluding casual) count for the company stood at 746 compared to 568 on 31st March 2021.

Disclaimer

Certain statements in this MDA may be forward looking within the meaning of applicable laws and regulations. Actual results may differ from those expressed or implied. Important developments that could affect the Company's operations include a downtrend in domestic industry, significant changes in the political environment, changes in tax laws & excise duties, litigation, and labour relations.

Report on corporate governance for the year ended march 31, 2022

Your Company believes in conducting its affairs with the highest levels of integrity, with proper authorizations, accountability, disclosure and transparency. The Company strongly believes in maintaining a simple and transparent corporate structure driven solely by business needs. Shareholders' interests are on utmost priority and the management is only a trustee to carry out the activities in a truthful and fruitful manner.

The details of the Corporate Governance compliance by the Company as stipulated in the SEBI (Listing Obligations and Disclosure Requirements) Regulations, 2015 for the below mentioned period are as under:

Regulations 17 to 27 and clauses (b) to (i) of regulation 46(2) and para C & D of Schedule V of the SEBI (Listing Obligations and Disclosure Requirements) Regulations, 2015 (the Listing Regulations) for the period from April 01, 2021 to March 31, 2022.

1. COMPANY'S PHILOSOPHY ON CODE OF GOVERNANCE

Corporate Governance is the system by which companies are directed and managed. A good corporate governance structure encourages companies to create value (through entrepreneurism, innovation, development and exploration) and provide accountability and control systems commensurate with the risks involved.

Globus Spirits Ltd. believes in adopting and carrying out sound corporate governance practices to build the trust of the stakeholders in the company. It strives to observe superior corporate governance principles in each activity it undertakes. The company follows cardinal principles of corporate performance, transparency, integrity and accountability in order to maximize the shareholders' longterm wealth while simultaneously achieving the goal of shareholder protection.

1.1 Key Board activities during the year

The Board provides and critically evaluates strategic direction of the Company, management policies and their effectiveness. Their main function is to ensure that long-term interests of the stakeholders are being served. The agenda for Board's review / strategic review includes a detailed analysis and review of annual strategic and operating plans and capital allocation and budgets. Frequent and detailed interaction sets the agenda and provides the strategic roadmap for future growth of the Company. Voluntary Corporate Governance Guidelines of the Ministry of Corporate Affairs, Government of India broadly

outlines a framework for corporate sector on important parameters like appointment of directors, guiding principles to remunerate directors, responsibilities of the Board, risk management, the enhanced role of Audit Committee and conduct of Secretarial Audit.

1.2 Role of the Company Secretary in Overall Governance Process

The Company Secretary ensures that all relevant information, details and documents are made available to the directors for effective decision making at the meetings. He is primarily responsible to ensure compliance with applicable statutory requirements and is the interface between the Company and the regulatory authorities.

1.3 Selection and Appointment of New Directors on the Board

Considering the requirements of the skill-sets on the Board, eminent persons having an independent standing in their respective field/profession and who can effectively contribute to the Company's business and policy decisions are considered by the Nomination and Remuneration Committee for appointment of new Directors on the Board. The number of directorships and memberships in various committees of other companies by such persons is also considered.

1.4 Familiarization Program of Independent Directors

The Independent directors of our Company are eminent personalities having wide experience in the field of business, finance, education, industry, commerce and administration. Their presence on the Board has been advantageous and fruitful in taking business decisions. Independent Directors with management expertise and wide range of experience are appointed as per the Governance guidelines of the Company. The new Board members are also requested to access the necessary documents / brochures. Annual Reports and internal policies available at our website (www. globusspirits.com) to enable them to familiarize with the Company's procedures and practices. Updates on relevant statutory changes encompassing important laws are regularly intimated to the Independent Directors.

1.5 Prevention of Insider Trading

Pursuant to the SEBI (Prohibition of Insider Trading) Regulations, 2015, Code of Conduct for Prevention of Insider Trading and Code of Corporate Disclosure Practices for prevention of insider trading is in place. The objective of the Code is to prevent purchase and / or sale of shares of the Company by an insider on the basis of unpublished price sensitive information. Under this Code, Designated persons (Directors, Advisors, Officers and other concerned employees / persons) are prevented from dealing in the Company's shares during the closure of Trading Window. All the designated employees are also required to disclose related information periodically as defined in the Code. The aforesaid Code is available at the website of the Company (www.globusspirits.com).

1.6 Vigil Mechanism

Your Company has established a mechanism called 'Vigil Mechanism' for directors and employees to report to the appropriate authorities of unethical behavior, actual or suspected, fraud or violation of the Company's code of conduct or ethics policy and provides safeguards against victimization of employees who avail the mechanism. The policy permits all the directors and employees to report their concerns directly to the Management/Chairman of the Audit Committee of the Company. The policy has been communicated to the employees by uploading the same on the website of the Company (www. globusspirits.com). The employees can directly contact on the email address as mentioned in the Vigil Mechanism Policy' uploaded at the website of the Company. During the year under review no personnel was denied access to the Audit Committee.

2. BOARD OF DIRECTORS

Composition

The Board of Directors of the Company consists of an optimal mix of Executive and Non-Executive & Independent Directors. The present Board consists of 8 Directors comprising one Chairman who is a Non-Executive - Independent Director, one Managing Director, one Joint Managing Director, one Executive Director, three Independent Directors and one Independent Woman Director.

The Directors have in-depth knowledge of business and bring with them their respective expertise in the fields of strategy, management, finance and economics among others. The Board provides leadership, strategic guidance, objective and independent view to the Company's management while discharging its fiduciary responsibilities, thereby ensuring that management adheres to high standards of ethics, transparency and disclosure.

The Board also meets the requirement of the minimum number of Independent Directors being not less than one third of the Total Directors. The size and composition of the Board conforms to the requirements of Regulation 17 of SEBI (Listing Obligations and Disclosure Requirements) Regulations, 2015. The Company issued letter of appointment to the Independent Director as per Schedule IV to the Companies Act, 2013 and the terms and conditions of their appointment have been disclosed on the website of the Company (www.globusspirits.com).

None of the Directors hold Chairmanship of more than 5 Committees or Membership in more than 10 committees across all Public Limited Companies.

Board Functioning & Procedure

Globus Spirits Ltd. believes that at the core of its corporate governance practice is the Board, which oversees how the management serves and protects the long-term interests of all stakeholders of the Company. An active, well-informed and independent board is necessary to ensure the highest standards of Corporate Governance.

Globus Spirits Ltd. believes that composition of board is conducive for making decisions expediently, with the benefit of a variety of perspectives and skills, and in the best interests of the Company as a whole rather than of individual shareholders or interest groups.

In accordance with the provisions of Regulation 17 of SEBI (Listing Obligations and Disclosure Requirements) Regulations, 2015, the Board meets at least once in every quarter to review the quarterly results and other items of agenda. The agenda is sent in advance to the Directors along with the draft of relevant documents and explanatory notes.

The Company is under the process of development and implementation of the plans for orderly succession for appointment to the Board of Directors and to senior management.

During the financial year 2021-22, 4 (Four) Board Meetings were held on June 14, 2021, August 08, 2021, November 12, 2021 and February 11, 2022. The maximum gap between any two Board Meetings was less than one hundred and twenty days. All material information was circulated to the directors before the meeting or placed at the meeting, including minimum information required to be made available to the Board as prescribed under Part A of Schedule II of Regulation17 of the Listing Regulations. During the year, separate meeting of the Independent Directors was held on February 11, 2022 without the attendance of non-independent directors and members of the management.

The Company has proper systems to enable the Board to periodically review compliance reports of all laws applicable to the Company, as prepared by the Company as well as steps taken by the Company to rectify instances of noncompliances. The Composition of Board of Directors as on March 31, 2022, their qualifications, attendance during the year at the Board meetings and the last Annual General Meeting, Number of other Directorships, Committee memberships and Chairmanships held by them are given below:

Director	Qualification & Expertise	No. of Shares held as on	Category of Director	Attendance		No. of other Directorships and Committee Memberships/ Chairmanships held ^s		
		March 31, 2022		Board Meetings during the Financial Year 2021-22	Last AGM on September 24, 2021	Director- ships	Com- mittee Member- ships	Committee Chairman- ships
Sh. Ajay K. Swarup	He graduated in B.A.(Honours) Economics from St. Stephens College, Delhi University and PGDBM from the Indian Institute of Management, Kolkata and having more than 39 years of expertise in Alcohol Industry	1,924,254	MD-P	4	Yes	4	-	-
Sh. Shekhar Swarup	He has completed his schooling from The Doon School, Dehradun and is a graduate in Business Management from the University of Bradford, UK. He is a Charter Member of TiE, New Delhi and having more than 14 years of experience.	766,835	E-P	4	Yes	5	-	-
Sh. Manik Lal Dutta	He is a M. Tech from Calcutta University and a Post Graduate Diploma in Business Management from Calcutta Institute of Management and has over 40 years of experience in the alcohol industry in the areas of project execution, commissioning, plant optimization, plant operation, development of IMFL blends and brands, maintenance and production planning and, quality control at various stages of liquor manufacture.	2100	E	4	Yes	_	-	-
Dr. Bhaskar Roy	He is a Chartered Accountant and Doctorate in Commerce and has over 34 years of experience in the areas of Strategic Financial Planning, Fund Management, Accounts, Auditing, Budgeting and MIS. He has expertise in designing internal control systems for accomplishment of corporate business goals, is a keen analyst with relationship management skills and has ability to liaison with Banks, Financial Institutions and other external agencies.	100	E	4	Yes	2	-	-

Sh. Vivek Gupta	He is a B com(Hons) from Delhi University and has about 30 years of experience in senior position in Industry.	Nil	NE-I-C	4	Yes	6	2	-
Sh. Santosh Kumar Bishwal	He is a B.Sc. (Mechanical Engg) from REC, Rourke- la and M.Tech.(Industrial En- gineering & Operations Re- search) from IIT, Kharagpur. Mr. Bishwal has about 44 years of ex- perience	Nil	NE-I	4	Yes	1	1	-
Sh. Kunal Agarwal	He holds a B.A. (Honours) degree in Economics from Harvard College. He is having various exposures in Food and logistics industries.	Nil	NE-I	4	Yes	-	-	-
Sh. Sunil Chadha	He has got vast experience in running of large Thermal Power Stations and been consultants for various power stations/projects. He has done ISC from The Doon School, Dehradun in 1975 and BA Hons. Economics from Shri Ram College of Commerce, Delhi University in 1979 Masters in Busi- ness Administration from Faculty of Management Studies, Delhi University in 1981.	13345	NE- I	4	No	-	-	-
Ms. Ruchika Bansal	Ruchika Bansal is a management consultant with over 15 years of work experience, specializing in corporate finance and business strategy.	Nil	NE - I -W	4	No	-	-	-

C = Chairman, MD = Managing Director, E = Executive, NE= Non-Executive Director, P = Promoter,

I = Independent, N-Nominee Director, W-Woman Director

^{\$} Represents Directorships and Committee Memberships/Chairmanships in Indian Public Limited Companies only and it only covers the Membership/Chairmanship of Audit Committee, Nomination and Remuneration Committee and Stakeholders Relationship Committee.

Private Limited Companies, Foreign Companies and companies under Section 8 of The Companies Act, 2013 are excluded for the above purposes.

Sh. Shekhar Swarup, the Joint Managing Director of the Company is the son of Sh. Ajay K. Swarup, the Managing Director of the Company and none of the other director is related to inter-se with any other Director on the Board in terms of the definition of "relative" given under the Companies Act, 2013.

It is further being confirmed by the Board of Directors that the Independent Directors fulfill the conditions specified in these regulations and are independent of the Management.

Skill Matrix of the Board

The Board has identified the following skills/ expertise/ competencies fundamental for effective functioning of the Company which are currently available with the Board:

Strategic Leadership Skills	Appreciation of long-term trends, strategic choices and experience in guiding and leading management teams						
Financial and Risk Management	Wide-ranging financial skills, accounting and reporting, corporate finance and internal controls, including assessing quality of financial controls. Identify the key risks to the Company and monitor the effectiveness of the risk management framework and practices						
Governance	Experience in developing governance practices, serving the best interest of all stakeholders, maintaining board and management accountability, effective stakeholder engagements and commitment to highest standards of corporate ethics and values.						
Health, Safety, environment and sustainability	Experience and knowledge of working on environment, health, safety, sustainability and corporate social responsibility activities directly or as a part of operational responsibility for long term value creation.						
Industry and sector experience or knowledge	Knowledge and experience to provide strategic guidance to the management.						

Directors seeking re-appointment: As required by Regulation 36(3) of SEBI (Listing Obligations and Disclosure Requirements) Regulations, 2015, details of Directors seeking re-appointment / appointment are forming part of the notice of 29thAnnual General Meeting.

CODE OF CONDUCT & CODE OF ETHICS

The Board of Directors has adopted the Code of Conduct and Ethics for Directors and Senior Management personnel. The Code is available on the Company's website (<u>www.globusspirits.</u> <u>com</u>).

A declaration signed by the Managing Director of the Company is given below:

This is to certify that, to the best of my knowledge and belief, for the financial year ended on March 31, 2022, all Board members and Senior Management Personnel have affirmed compliance with the code of Conduct for Directors and Senior Management respectively.

3. AUDIT COMMITTEE

BROAD TERMS OF REFERENCE

The terms of reference of this Committee covers the matters specified for Audit Committee under Regulation 18 of SEBI (Listing Obligations and Disclosure Requirements) Regulations, 2015 as well as in Section 177 of the Companies Act, 2013.

The terms of reference of the Audit Committee are as under:

- i. Recommendation for the appointment, remuneration and terms of appointment of auditors of the Company;
- Reviewing and monitoring the auditor's independence, auditor's performance and the effectiveness of the audit process;
- iii. Examining the financial statements and the auditors' report thereon;
- iv. Approval or any subsequent modification of transactions of the Company with related parties;
- v. Scrutiny of inter-corporate loans and investments;
- vi. Valuation of undertakings or assets of the Company, wherever it is necessary;
- vii. Evaluation of internal financial controls and risk management systems;
- viii. Monitoring the end use of funds raised through public offers and related matters;
- ix. The Audit Committee shall have authority to investigate into any matter in relation to the items specified in (i) to (viii) above or referred to it by the Board and for this purpose shall have power to obtain professional advice from external sources and have full access to information contained in the records of the Company;
- x. The Audit Committee may call for the comments of the auditors about internal control systems, the scope of audit, including the observations of the auditors and review of financial statement before their submission to the Board and may also discuss any related issues with the internal and statutory auditors and the management of the Company;
- vi. Oversight of the Company's financial reporting process and the disclosure of its financial information to ensure that the financial statement is correct, sufficient and credible;
- xii. Approval of payment to statutory auditors for any other services rendered by the statutory auditors;

- **xiii.** Reviewing, with the management, the annual financial statements and auditor's report thereon before submission to the Board for approval, with particular reference to:
 - (a) Matters required to be included in the Director's Responsibility Statement to be included in the Board's report in terms of clause (c) of subsection 3 of section 134 of the Companies Act, 2013;
 - (b) Changes, if any, in accounting policies and practices and reasons for the same;
 - (c) Major accounting entries involving estimates based on the exercise of judgment by management;
 - (d) Significant adjustments made in the financial statements arising out of audit findings;
 - (e) Compliance with listing and other legal requirements relating to financial statements;
 - (f) Disclosure of any related party transactions; and
 - (g) Qualifications in the draft audit report
- **xiv.** Reviewing, with the management, the quarterly financial statements before submission to the Board for approval;
- XV. Reviewing, with the management, the statement of uses / application of funds raised through an issue (public issue, rights issue, preferential issue, etc.), the statement of funds utilized for other than those stated in the offer document / prospectus / notice and the report submitted by the monitoring agency monitoring the utilization of proceeds of a public or rights issue, and making appropriate recommendations to the Board to take up steps in this matter;
- **xvi.** Reviewing, with the management, performance of statutory and internal auditors, adequacy of the internal control systems;
- xvii. Reviewing the adequacy of internal audit, reporting structure, coverage and frequency of internal audit;
- xviii. Discussion with internal auditors of any significant findings and follow up there on;
- **xix.** Reviewing the findings of any internal investigations by the internal auditors into matters where there is suspected fraud or irregularity or a failure of internal control systems of a material nature and reporting the matter to the Board;

- XX. Discussion with statutory auditors before the audit commences, about the nature and scope of audit as well as post-audit discussion to ascertain any area of concern;
- xxi. To look into the reasons for substantial defaults in the payment to the depositors, debenture holders, shareholders (in case of non-payment of declared dividends) and creditors;
- xxii. To review the functioning of the Whistle Blower/Vigil mechanism. Chairperson of the Audit Committee shall be directly accessible in appropriate or exceptional cases;
- **xxiii.** Approval of appointment of CFO (i.e., the wholetime Finance Director or any other person heading the finance function or discharging that function) after assessing the qualifications, experience and background, etc. of the candidate;
- **xxiv.** Carrying out any other function as may be required by the Companies Act, 2013, rules made thereunder and Listing Agreements with the Stock Exchanges or otherwise referred by the Board from time to time; and
- **xxv.** The Audit Committee shall mandatorily review the following information :
 - a) Management discussion and analysis of financial condition and results of operations;
 - b) Statement of significant related party transactions (as defined by the Audit Committee), submitted by the management;
 - Management letters / letters of internal control weaknesses issued by the statutory auditors;
 - d) Internal audit reports relating to internal control weaknesses; and
 - e) The auditors of the Company and the key managerial personnel shall have a right to be heard in the meetings of the Audit Committee when it considers the auditor's report but shall not have the right to vote.
 - f) Reviewing the utilization of loans and/ or advances from/investment by the holding company in the subsidiary exceeding rupees 100 crore or 10% of the asset size of the subsidiary, whichever is lower including existing loans / advances / investments existing as on the date of coming into force of this provision.

COMPOSITION

The Present members in the Audit Committee as on 31^{st} March 2022 are as follows:-

SI. No.	Name of Member	Designation in Committee	Designation in Company
1	Sh. Santosh Kumar Bishwal	Chairman	Independent Director
2	Sh. Vivek Gupta	Member	Independent Director
3	Sh. Kunal Agarwal	Member	Independent Director
4	Sh. Sunil Chadha	Member	Independent Director
5	Sh. Shekhar Swarup	Member	Joint Managing Director

The company secretary is the secretary to the Committee.

The minutes of the Audit Committee Meetings are noted by the Board of Directors at the subsequent Board Meeting.

During the Financial Year 2021-22, 4 (Four) Audit Committee Meetings were held on June 14, 2021, August 08, 2021, November 12, 2021 and February 11, 2022. The attendance of Audit Committee meeting is as follows:

Members	Designation	No. of Meetings attended
Sh. Santosh Kumar Bishwal	Chairman	4
Sh. Vivek Gupta	Member	4
Sh. Kunal Agarwal	Member	4
Sh. Shekhar Swarup	Member	4
Sh. Sunil Chadha	Member	4

4. NOMINATION AND REMUNERATION COMMITTEE

The terms of reference of the Nomination and Remuneration Committee are as under:

- a) Identify persons who are qualified to become directors and who may be appointed in senior management in accordance with the criteria laid down. Recommend the identified persons to the Board for their appointment and removal. and shall carry out evaluation of every director's performance;
- b) Formulate criteria for the evaluation of every director's performance which includes determining qualifications, positive attributes and independence of a director;
- c) Recommend to the Board a policy, relating to

the remuneration for the directors, key managerial personnel and other employees and while formulating such policy, the committee shall ensure that:

- the level and composition of remuneration is reasonable and sufficient to attract, retain and motivate directors of the quality required to run the Company successfully;
- ii. relationship of remuneration to performance is clear and meets appropriate performance benchmarks; and
- iii. remuneration to directors, key-managerial personnel and senior management involves a balance between fixed and incentive pay reflecting short and long term performance objectives appropriate to the working of the Company and its goals.
- d) Devise a policy on Board diversity;
- e) Fix the Salary and Perquisites of Executives of the Company;
- f) Consider and grant annual and special increments to the executives of the Company and to confirm the adhoc special increments granted to staff and executives of the Company;
- g) To consider the adequacy of profits of the Company and to consider remuneration payable to the Managerial persons as per requirement of the Companies Act and Schedules of the Companies Act;
- h) To approve the remuneration payable to the managerial personnel of the Company in case of inadequacy of the profits; and
- To take all other consequential and incidental actions that may arise due to requirements under the Companies Act, 2013 and any amendment thereto, Listing Regulations and guidelines/ circular issued by the Securities and Exchange Board of India from time to time.
- j) Recommend to the Board, all remuneration, in whatever form, payable to senior management.

Performance evaluation criteria

The company has a devised an evaluation form which is to be required to be filled by directors to rate the functioning of Board of Directors, its Committees and individual directors. The criteria to evaluate independent directors include Participations at Meetings, Managing Relationships, Knowledge and Skill, Personal Attributes and Criteria of Independence. All independent directors are rated out of 5 on these basis.

COMPOSITION

The constitution of the Nomination and Remuneration Committee is as under:-

SI. No.	Name of the Members	Designation	Designation in the Company
1	Sh. Santosh Kumar Bishwal	Chairman	Independent Director
2	Sh. Vivek Gupta	Member	Independent Director
3	Sh. Sunil Chadha	Member	Independent Director

Remuneration Policy:

This Remuneration Policy relating to remuneration for the directors has been formulated by the Nomination and Remuneration Committee and approved by the Board of Directors.

a) Payment Terms for Executive Directors

- Salary shall not exceed limits prescribed under the Companies Act, 2013.

Details of Directors Remuneration:

The details of remuneration paid to the Managing/Executive/Whole-time Directors of the Company during the financial year ended March 31, 2022 are as under:

S. No.	Name	Designation	Fixed Salaries and Allowance (Rs.)	Variable Portion (Rs.)	Others Arrears & Incentive(Rs.)	Commission & Other Benefits(Rs.)	Total (Rs.)
1.	Sh. Ajay K. Swarup	Managing Director	2,10,00,000	36,75,002	60,93,751	Nil	3,07,68,759
2.	Sh. Manik Lal Dutta	Executive Director	49,92,456	6,38,740	6,94,094	Nil	63,25,290
3.	Sh. Shekhar Swarup	Joint Manag- ing Director	1,80,00,000	31,50,000	59,37,500	Nil	2,70,87,500
4.	Dr. Bhaskar Roy	Executive Director	70,54,397	12,34,523	14,08,241	Nil	96,97,160

The tenure of the appointment of Sh. Ajay K. Swarup, Managing Director has been for a period of 5 years w.e.f. December 01, 2021.

Mr. Manik Lal Dutta, have resigned from the Board of Directors of the company w.e.f. 31st July 2022. The Directors place on record his appreciation of the valuable contribution made by him.

Dr. Bhaskar Roy, who retire by rotation and, being eligible, offer himself for re-appointment.

The Non-Executive Directors are paid by way of sitting fees for each meeting of the Board of Directors and its Committees attended by them. The details of sitting fees paid to Non-Executive Directors during financial year 2021-22 are as under:

- Revision from time to time depending upon performance of the Company, individual Director's performance and prevailing Industry norms.

- No sitting fees.

b) Payment Terms for Non-Executive Directors

- Sitting fees shall not exceed limits prescribed under the Companies Act, 2013.

- The remuneration payable to Non - Executive Directors is decided by the Board of Directors.

During the Financial Year 2021-22, 3 (Three) Remuneration Committee Meetings were held on June 14 2021, August 08 2021 and February 11 2022. The attendance of Remuneration Committee meeting is as follows:

Members	Designation	No. of Meetings attended
Sh. Santosh Kumar Bishwal	Chairman	3
Sh. Vivek Gupta	Member	3
Sh. Sunil Chadha	Member	3

Name of the Non-Executive &Independent Director	Sitting Fees (Rs.)
Sh. Vivek Gupta	3,30,000
Sh. Santosh Kumar Bishwal	3,30,000
Sh. Sunil Chadha	1,80,000
Sh. Kunal Agarwal	1,35,000
Ms. Ruchika Bansal	75,000

None of the Non-Executive Directors had any pecuniary relationship or transactions with the Company during the year ended March 31, 2022 except getting sitting fees for the meeting attended by them.

5. STAKEHOLDERS RELATIONSHIP COMMITTEE

COMPOSITION

The constitution of the Stakeholders Relationship Committee is as under:-

Name of the Members	Designation	Designation in the Company
Sh. Santosh Kumar Bishwal	Chairman	Independent Director
Sh. Vivek Gupta	Member	Independent Director
Sh. Manik. Lal Dutta	Member	Executive Director
Dr. Bhaskar Roy	Member	Executive Director

COMPLIANCE OFFICER

Shri Santosh Kumar Pattanayak, Company Secretary of the Company has been appointed as the Compliance Officer.

DETAILS OF SHAREHOLDERS'/INVESTORS' COMPLAINTS RECEIVED AND ATTENDED

Number of Shareholders'/Investors' Com- plaints received during the period April 01, 2021 to March 31, 2022	Four
Number of Complaints attended/resolved	Four
Number of Complaints not resolved to the satisfaction of shareholders	Nil
Number of pending complaints as on March 31, 2022	Nil

6. CORPORATE SOCIAL RESPONSIBILITY (CSR) COMMITTEE:

COMPOSITION

The constitution of the Corporate Social Responsibility (CSR) Committee is as under:-

Name of the Members	Designation	Designation in the Company
Sh. Santosh Kumar Bishwal	Chairman	Independent Director
Sh. Vivek Gupta	Member	Independent Director
Sh. Shekhar Swarup	Member	Joint Managing Director
Dr. Bhaskar Roy	Member	Executive Director

Terms of reference of the CSR Committee are:

- Formulate and recommend to the Board, a CSR policy indicating the activity or activities to be undertaken by the Company as specified in Schedule VII of the Companies Act, 2013;
- 2. Recommend the amount to be spent on these activities;
- 3. Monitor the Company's CSR policy periodically; and
- 4. Institution of transparent monitoring mechanism for the implementation of CSR projects.

The Company has adopted a policy on Corporate Social Responsibility as required under section 135 of The Companies Act, 2013 which is also available at the website of the Company (www.globusspirits.com). During the year 2021-22, 4 (Four) CSR Committee meetings were held on June 14, 2021, August 08, 2021, November 12, 2021 and February 11, 2022.

7. RISK MANAGEMENT COMMITTEE:

COMPOSITION

The constitution of the Risk Management Committee is as under:-

Name of the Members	Designation	Designation in the Company
Sh. Santosh Kumar Bishwal	Chairman	Independent Director
Sh. Vivek Gupta	Member	Independent Director
Sh. Shekhar Swarup	Member	Joint Managing Director
Dr. Bhaskar Roy	Member	Executive Director

Terms of reference of the Risk Management Committee are:

- 1. Framing, implementing and monitoring the risk management plan for the Company;
- 2. Laying down procedures to inform Board members about the risk assessment and minimization procedures;
- 3. Monitoring and reviewing of the risk management plan from time to time; and Activities as may be required to be done under the Companies Act 2013.

During the year 2021-22, 2 (Two) meetings of Risk Management Committee has been taken place vide dated 12th November 2021 and 11th February 2022. The attendance of Remuneration Committee meeting is as follows:

Members	Designation	No. of Meetings attended
Sh. Santosh Kumar Bishwal	Chairman	2
Sh. Vivek Gupta	Member	2
Sh. Shekhar Swarup	Member	2
Dr. Bhaskar Roy	Member	2

8. SUBSIDIARY COMPANY:

During the year the company's only subsidiary M/s Unibev Limited has got merged with the Holding and parent company M/s Globus Spirits Limited.

9. GENERAL BODY MEETINGS

Details of the last three Annual General Meetings:

Date of Meeting	Location of the Meeting	Time	Whether any Special Resolution Passed in previous three AGM
24.09.2021	Registered office :- F-0, The Mira Corporate Suites, Ishwar Nagar, Mathura Road, New Delhi-110065	03:00 P.M.	Yes
28.09.2020	Registered office :- F-0, The Mira Corporate Suites, Ishwar Nagar, Mathura Road, New Delhi-110065	01:00 P.M.	Yes
03.09.2019	Auditorium of India Islaimc Centre, Institutional Area, Lodhi Road, New Delhi-110003	11:15 A.M.	Yes

Details of Special Resolutions passed through Postal Ballots during the financial year 2021-22:

Nil

10. DISCLOSURES Made By the Management to the Board

i) Related Party Transactions

There have been related party transactions as reflected in Note 44 to the consolidated financial statements but none of them are not in conflict with the interest of the Company. The Company has formulated a policy on materiality of Related Party Transactions and also on dealing with Related Party Transactions. The said policy is also available on the website of the Company (www.globusspirits.com).

Details on Non-Compliance

The equity shares of the Company are listed on BSE as well as on NSE and the Company has complied with all the applicable requirements of capital markets and no penalties or strictures have been imposed on the Company by Stock Exchanges, SEBI or any other statutory authority, on any matter relating to the capital markets, during the year.

i) Vigil Mechanism / Whistle Blower Policy

The Company has a Vigil Mechanism / Whistle Blower Policy as required under the Companies Act, 2013.). The purpose of this policy is to provide a framework to promote responsible whistle blowing by employees. It provides protection to those employees who wish to raise a concern about serious irregularities, unethical behavior and/or actual or suspected fraud within the Company. The mechanism under the Policy has been appropriately communicated within the organization and the Company has not denied access to any personnel, to approach the management/Audit Committee on any issue.

ii) CEO/CFO Certification

The Managing Director, Sh. Ajay Kumar Swarup and CFO Nilanjan Sarkar have certified to the Board of Directors, *inter alia*, the accuracy of financial statements and adequacy of internal controls for the financial reporting purpose as required under Regulation 17 of SEBI (Listing Obligations and Disclosure Requirements) Regulations, 2015, for the year ended March 31, 2022.

iii) Compliance with Mandatory Requirements

The Company has submitted to stock exchange on quarterly basis the compliance status of all the Mandatory Requirements pursuant to Part C of Schedule V of Regulation 34(3) of SEBI (Listing Obligations and Disclosure Requirements) Regulations, 2015.

iv) Policy for determining material subsidiaries

The Company has duly posted the policies with respect to determining material subsidiaries at its website (www.globusspirits.com).

v) Consolidated fees paid to statutory auditor

Total fees for all services paid by the Company and its subsidiaries, on a consolidated basis, to the statutory auditors and all entities in the network firm/network entity for FY 2021-22 of which it is a part is as reflected in Note 36 to the financial statements.

- vi) With respect to disclosure in relation to Sexual Harassment of Women at Workplace (Prevention, Prohibition and Redressal) Act, 2013:
 - a. number of complaints filed during the financial year-Nil
 - b. number of complaints disposed of during the financial year-Nil
 - c. number of complaints pending as on end of the financial year-Nil

11. MEANS OF COMMUNICATION

The Company's financial results are communicated forthwith to both the Stock Exchanges with whom the Company has listing arrangements as soon as they are approved and taken on record by the Board of Directors of the Company. Thereafter the results are normally published in The Financial Express and Regional newspapers. The Financial Results, Press Releases and Presentations made to institutional investors are also available under Investors section on the Company's website (www.globusspirits. com).

Designated Exclusive e-mail ID: The Company has designated the following e-mail ID exclusively for investor grievance redressal:-

corporateffice@globusgroup.in; santoshp@globusgroup. in; ir@globusgroup.in

12. GENERAL SHAREHOLDERS INFORMATION

a) Annual General Meeting:

	Date & Time	:	Saturday, 24th September 2022 at 3.00PM through Audio Visual conference mode.
	Venue	:	At the Registered office of the company at F-0, Mira Corporate Suites, Ishwar Nagar, Mathura Road, New Delhi
b)	Financial Year	:	April 01, 2021 to March 31, 2022
c)	Book Closure	:	18th September 2022 to 24th September 2022 (both days inclusive)
d)	Dividend	:	30% dividend is proposed on paid up equity share capital of the com- pany.

g) Listing on Stock Exchanges: w.e.f. September 23, 2009

The Equity Shares of the Company are listed at the following Stock Exchanges:

- Bombay Stock Exchange Limited, 25th Floor, PhirozeJeejeebhoy Towers, Dalal Street, Mumbai-400 001.
- ii) National Stock Exchange of India Limited, 'Exchange Plaza', Bandra - Kurla Complex, Bandra (East), Mumbai- 400 051.

<u>f)</u>	Stock Code:	BSE	533104
		NSE	GLOBUSSPR
		NSDL/ CDSL – ISIN	INE615I01010

h) Stock Market Price Data for the year 2021-22

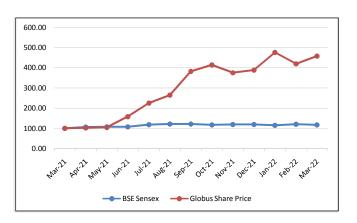
	BSE PRICE		NSE PRICE	
Month	High Low		High	Low
Apr-21	349.00	299.70	344.95	300.00
May-21	354.95	308.00	354.65	306.25
Jun-21	681.55	319.50	678.10	319.00
Jul-21	783.00	650.00	774.95	650.00
Aug-21	1006.10	677.10	1006.25	687.05
Sep-21	1448.35	980.10	1450.15	970.25
Oct-21	1509.00	1122.60	1513.80	1120.00
Nov-21	1303.40	1081.00	1304.40	1080.00
Dec-21	1407.00	1060.50	1412.55	1066.25
Jan-22	1760.00	1266.00	1759.50	1282.10
Feb-22	1575.55	1090.00	1576.70	1087.60
Mar-22	1634.05	1276.25	1616.25	1266.00

(Source: www.bseindia.com and www.nseindia.com)

The Company had paid Annual Listing Fees for the Financial Year 2021-22.

Performance in comparison with Indices (BSE/NSE) Base is 100 as at March 31, 2022

BSE



(Source: <u>www.bseindia.com</u>)



(Source: www.nseindia.com)

Distribution of Equity shareholding as on March 31, 2022

No of Equity Shares Held	No. of Share- holders	% of Share- holders	No. of Shares Held	% Share- holding
Up to 500	77,450	96.5061	3566709	12.3832
501 to 1000	1387	1.7283	1054571	3.6614
1001 to 2000	732	0.9121	1062467	3.6888
2001 to 3000	249	0.3103	627386	2.1782
3001 to 4000	122	0.152	422267	1.4661
4001 to 5000	55	0.0685	253417	0.8798
5001 to 10000	128	0.1595	892886	3.10
10001 & above	131	0.1632	20923046	72.6425
Grand Total	80254	100.00	2,88,02,749	100.00

Registrar and Share Transfer Agents (STA):

Link Intime India Pvt. Ltd.

Noble Heights, 1st Floor, Plot No. N.H-2, LSC, C-1 Block, Near Savitri Market, Janakpuri, New Delhi-110058

Share Transfer System:

Company's shares are transferable both in Demat and Physical mode. The transfers of shares in case of dematerialization form are being conducted through Depository Participant (DP). For the transfer of physical shares Company's Registrar at above mentioned address is to be contacted. Further Share transfer requests received in physical form are registered within 21 days from the date of receipt and demat requests are normally confirmed within the prescribed time from the date of receipt.

Investor correspondence address

Shareholders correspondence should be addressed to the Registrars and Transfer Agents at the address given here above.

Shareholders holding shares in dematerialized form should address all their correspondence to their respective Depository Participants.

The Company has complied with all the mandatory requirements specified in Regulations 17 to 27 and clauses (b) to (i) of sub-regulation (2) of Regulation 46 of the Listing Regulations.

Shareholding Pattern as on March 31, 2022:

Category	No. Of Share Held	% Of Holding
Equity: A. Promoter & Promoter Group 1. India 2. Foreign	1,46,91,720	51.01
Total (A)	1,46,91,720	51.01
B. Public		
 Institutions Non-Institutions 	20,10,347 1,21,00,682	6.98 42.01
Total (B)	1,41,11,029	48.99
Grand Total (A+B)	28,802,749	100

Dematerialization of Shares and Liquidity

The Company's shares are compulsorily traded in dematerialized form. As on March 31, 2022, 99.993% (28,802,749 shares out of total 28,800,834 equity shares) shares were held in dematerialized form.

Credit Rating

The Company has been rated by CARE A+ Stable (single A Plus: Outlook Stable) for its various working capital and term loan credit facilities availed by the company from various bankers.

Outstanding GDR/ADRs/Warrants or any Convertible instruments, conversion date and likely impact on equity:

There is no outstanding GDR/Warrants and Convertible Bonds etc.

Address for Correspondence :

- Registered office Address : M/s Globus Spirits Limited, F-0, The Mira Corporate Suites, Ishwar Nagar, Mathura Road, New Delhi-110065, E-mail : corporateoffice@globusgroup.in
- Address of Registrar and Share Transfer Agent : M/s Link Intime India Pvt. Ltd., Noble Heights, 1st Floor, Plot No. NH-2, LSC, C-1 Block, Near Savitri Market, Janakpuri, New Delhi-110058

Commodity price risk or foreign exchange risk and hedging activities

During the year 2020-21, the Company had managed the foreign exchange risk and entered into forward contracts to the extent considered necessary for minimizing the risk of foreign exchange fluctuations. The details of foreign currency exposure are disclosed in Note No. 41 of the consolidated financial statements.

Plant Locations :	1)	Vill: Shyampur, Tehsil: Behror, Dist: Alwar, Rajasthan
:	2)	4K.M., Chulkana Road,

- Vill: Samalkha, Dist: Panipat, Haryana
- : 3) National Highway, Hisar Bye-pass, Hisar, Haryana
- : 4) Vill: Duduha, Tehsil : Jandaha, Dist: Vaishali, Bihar
- : 5) Plot B-7, Panagarh Industrial Area, Panagarh, Dist: Burdwan, West Bengal

DISCRETIONARY REQUIREMENTS

(1) CHAIRMAN OF THE BOARD

The Board of Directors of the Company has a Chairman who is a Non-Executive & Independent Director.

(2) SHAREHOLDERS' RIGHTS

As the Company's quarterly results are published in leading English newspapers having circulation all over India and in a Hindi newspaper widely circulated in the region, the same are not sent to each household of shareholders.

(3) MODIFIED OPINIONS IN AUDIT REPORT

There is no qualification contained in Audit Report.

(4) SEPARATE POST OF CHAIRMAN AND MANAGING DIRECTOR

The Company has separately appointed Chairman and Managing Director.

(5) **REPORTING OF INTERNAL AUDITOR**

The Internal Auditors reports directly to the Audit Committee.

REQUEST TO SHAREHOLDERS

Demat of Shares:

Shareholders are requested to convert their physical holding to demat/ electronic form through any of the DPs to avoid any possibility of loss, mutilation etc., of physical share certificates and also to ensure safe and speedy transaction in securities.

Consolidation of Multiple Folios:

Shareholders, who have multiple folios in identical names and order are requested to apply for consolidation of such folios and send the relevant share certificates to the Company.

Registration of Nominations:

Section 72 of the Companies Act, 2013 provides facility for making nominations by shareholders in respect of their holding of shares. Such nomination greatly facilitates transmission of shares from the deceased shareholder to his / her nominee without having to go through the process of obtaining succession certificate / probate of the will, etc. It would therefore be in the best interest of the shareholders holding shares in physical form registered as a sole holder to make such nominations. Shareholders, who have not availed nomination facility, are requested to avail the same by submitting the nomination form to the Company or STA. This form will be made available on request. Investors holding shares in demat form are advised to contact their DPs for making nominations.

Updation of address:

Shareholders are requested to update their addresses registered with the Company, directly through the STA, to receive all communications promptly. Shareholders, holding shares in electronic form, are requested to deal only with their DPs in respect of change of address, furnishing bank account number, etc.

GREEN INITIATIVE IN CORPORATE GOVERNANCE

In compliance with the provisions of section 20 of the companies act, 2013, permits circulation of Annual Report through electronic means to such of the members whose e-mail addresses are registered with NSDL or CDSL or with the Company to receive the documents in electronic form and physical copies to those shareholders whose e-mail addresses have not been either registered with the Company or with the DPs. To support this green initiative of the Government, members are requested to register their e-mail addresses and also intimate changes, if any, with the DPs, in case shares are held in dematerialized form and with the STA, in case the shares are held in physical form.

Compliance

The Certificate dated 9th August 2022 obtained from our statutory auditors DELOITTE HASKINS & SELLS, Gurgaon forms part of this Annual Report.

Auditor's Certificate on **Corporate Governance**

TO

THE MEMBERS OF GLOBUS SPIRITS LIMITED

INDEPENDENT AUDITOR'S CERTIFICATE ON CORPORATE GOVERNANCE

- 1. This certificate is issued in accordance with the terms of our engagement letter dated July 12, 2021 and addendum to engagement letter dated August 23, 2021.
- 2. We, Deloitte Haskins & Sells, Chartered Accountants, the Statutory Auditors of Globus Spirits Limited ("the Company"), have examined the compliance of conditions of Corporate Governance by the Company, for the year ended on March 31, 2022, as stipulated in regulations 17 to 27 and clauses (b) to (i) of regulation 46(2) and para C and D of Schedule V of the SEBI (Listing Obligations and Disclosure Requirements) Regulations, 2015 (the Listing Regulations).

Managements' Responsibility

3. The compliance of conditions of Corporate Governance is the responsibility of the Management. This responsibility includes the design, implementation and maintenance of internal control and procedures to ensure the compliance with the conditions of the Corporate Governance stipulated in Listing Regulations.

Auditor's Responsibility

- 4. Our responsibility is limited to examining the procedures and implementation thereof, adopted by the Company for ensuring compliance with the conditions of the Corporate Governance. It is neither an audit nor an expression of opinion on the financial statements of the Company.
- 5. We have examined the books of account and other relevant records and documents maintained by the Company for the purposes of providing reasonable assurance on the compliance with Corporate Governance requirements by the Company.
- We have carried out an examination of the relevant records of the Company in accordance with the Guidance Note on Certifica-6. tion of Corporate Governance issued by the Institute of the Chartered Accountants of India (the ICAI), the Standards on Auditing specified under Section 143(10) of the Companies Act 2013, in so far as applicable for the purpose of this certificate and as per the Guidance Note on Reports or Certificates for Special Purposes issued by the ICAI which requires that we comply with the ethical requirements of the Code of Ethics issued by the ICAI.
- 7. We have complied with the relevant applicable requirements of the Standard on Quality Control (SQC) 1, Quality Control for Firms that Perform Audits and Reviews of Historical Financial Information, and Other Assurance and Related Services Engagements.

Opinion

- 8. Based on our examination of the relevant records and according to the information and explanations provided to us and the representations provided by the Management, we certify that the Company has complied with the conditions of Corporate Governance as stipulated in regulations 17 to 27 and clauses (b) to (i) of regulation 46(2) and para C and D of Schedule V of the Listing Regulations (as amended) during the year ended March 31, 2022.
- 9. We state that such compliance is neither an assurance as to the future viability of the Company nor the efficiency or effectiveness with which the Management has conducted the affairs of the Company.

For Deloitte Haskins & Sells Chartered Accountants (Firm's Registration No. 015125N)

Rajesh Kumar Agarwal Partner (Membership No. 105446) UDIN: 22105546A0PQFI4201

CEO and CFO Certification

CEO AND CFO Certification under Regulation 17(8) of SEBI (LODR) Regulation, 2015

In terms of Regulation 17(8) of the SEBI (LODR) Regulation, 2015, we, Nilanjan Sarkar, CFO and Ajay K. Swarup, Managing Director hereby certify that :

- A. We have reviewed financial statements for the period ending 31st March 2022 and that to the best of our knowledge and belief:
 - might be misleading;
 - (2) these statements together present a true and fair view of the listed entity's affairs and are in compliance with existing accounting standards, applicable laws and regulations.
- В. are fraudulent, illegal or violative of the listed entity's code of conduct.
- C. We accept responsibility for establishing and maintaining internal controls for financial reporting and that we have evaluated the effectiveness of internal control systems of the listed entity pertaining to financial reporting and we have disclosed to the auditors and the audit committee, deficiencies in the design or operation of such internal controls, if any, of which we are aware and the steps we have taken or propose to take to rectify these deficiencies.
- D. We have indicated to the auditors and the Audit committee
 - (1) significant changes in internal control over financial reporting during the year;
 - (2) significant changes in accounting policies during the year and that the same have been disclosed in the notes to the financial statements: and
 - (3) instances of significant fraud of which they have become aware and the involvement therein, if any, of the management or an employee having a significant role in the listed entity's internal control system over financial reporting. (No Instance of any kind of fraud has been detected)

Place-New Delhi

Date- May 24, 2022

CFO

Place-New Delhi Date- August 09, 2022

(1) these statements do not contain any materially untrue statement or omit any material fact or contain statements that

There are, to the best of our knowledge and belief, no transactions entered into by the listed entity during the year which

(Nilanjan Sarkar)

(Ajay K. Swarup) Managing Director

Business Responsibility & Sustainability Report

Directors note

Globus Spirit is committed to ensure preservation of the environment, positively contributing to the sustainable development of the society, while ensuring continued compliance with the applicable governance requirements. The commitment is evident in all the activities undertaken at strategic and operational level across all locations of the group.

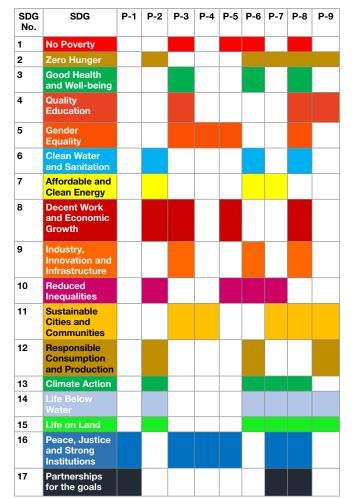
Compliance is the core to all activities at Globus Spirit. Board of Directors of the company have specifically communicated their commitment to comply with all applicable legal and regulatory requirements. Involvement of the leadership team and the office staff in multiple environmental and social welfare initiatives undertaken as part of the various CSR activities are also an evidence of the company's strong resolve to positively contribute towards environmental and social wellbeing.

The company's sincere commitment to compliance is evident from the strict deployment of the Code of Conduct and Ethics, which is followed by all within the organization from the Directors, Senior Management personnel to the employee at the last pedestal within the organization. Vendors engaged by the organization are also evaluated and are expected to conform with the applicable legal & regulatory requirements. Globus Spirit makes all efforts to ensure transparency and integrity in the company's business conduct. Our vigil mechanism and prevention of insider trading policy prevents misuse of data and ensures transparency and ethical business conduct.

Globus Spirits ensure conformance with the available environmental consents obtained for each of the facility. Further, efforts are made towards adopting new technological controls to ensure continual improvement in the various sustainability goals as per the defined global guidelines and standards. Innovation is one the core values here at Globus Spirits limited and we reflect the same in our constant endeavours like ensuring conversions to alcohol at higher efficiencies through installation of newer and more advanced technologies, improving distillation techniques and exploring alternate disposals of spent grain to improve our waste disposal strategies.

We, at Globus spirits, take pride in our strong risk and opportunities-based process framework which helps our organization to proactively identify the risks and effectively mitigate the same to acceptable levels, while ensuring adequate leverage from the inherent opportunities to consistently drive our organization on the path of continual improvements.

Mapping of NGRBC Principles Globus Spirits Limited is compliant with and United Nations Sustainable Development Goals



List of graphs

1. Total Energy consumption (A+C) vs FY 2021 and FY 2022

Abbreviations

S. No.	. No. Abbreviation Elaboration	
1	CL	Country Liquor
2	IMIL	Indian Made Indian Liquor
3	IMFL	Indian Made Foreign Liquor

Executive Summary

The entity, Globus Sprits limits presents its Business Responsibility and Sustainability Report for the financial year 2022. Board of Directors and leadership of the company are committed in their ensuring policy and procedures are in place that ensure responsible and ethical business conduct. The company believes in continual improvement of its different policies and processes to keep on achieving and showcasing excellence in its manufacturing processes, environment and social responsibility along with ethical and transparent governance. Globus Spirits Limited is compliant to all its regulatory and statutory requirements.

The company has in place several measures for the wellbeing of its employees. The policies and procedures of the company showcase its commitment to the National Guidelines for responsible business conduct (NGRBC) principles and conducting ethical and transparent business conduct. Since this is the entity's 1st BRSR Report, processes for data collection and collation have been initiated, developed and understood. Data has not been found available for some processes for this financial year however the entity has gained immense clarity on framework and procedures required for data collection and are in process of implementing the different relevant inventorying processes through review and discussions in next financial year.

GENERAL DISCLOSURES

1. Details of the Listed Entity

S. No.	Details of Listed Entity	
1.	Corporate Identity Number (CIN)	L74899DL1993PLC052177
2.	Name of the Listed Entity	GLOBUS SPIRITS LIMITED
3.	Year of Incorporation	1993
4.	Registered Office Address	F-0, Ground Floor, The Mira Corporate Suites, Plot No. 1 & 2, Ishwar Nagar, Mathura Road, New Delhi 110065
5.	Corporate Address	F-0, Ground Floor, The Mira Corporate Suites, Plot No. 1 & 2, Ishwar Nagar, Mathura Road, New Delhi 110065
6.	E-Mail	corporateoffice@globusgroup.in
7.	Telephone	+91-11-66424600
8.	Website	www.globusspirits.com
9.	Financial Year for which reporting is being done	1 st April 2021-31 st March 2022
10.	Name of Stock Exchange where shares are listed	BSE 533104
11.	Paid-up Capital	Rs.288,027,490
12.	Name and Contact details of person who has to be contacted for any BRSR Report related Queries	Mr Santosh Kumar Pattanayak: Company Secretary – <u>santoshp@globusgroup.in</u> Phone Number- +91-11- 66424600
13.	Reporting Boundary (Standalone/Consoli- dated Basis)	Standalone

2. Products/ Services

14. Details of business activities (accounting for 90% of the turnover):

S.No.	Description of Main Activity	Description of Business Activity	% Turnover of the entity
1.	Bulk industrial alcohol and Potable Alcohol (RS/ENA/IMIL/IMFL/ CL/ Others)	Bulk Alcohol, IMFL Bottling, By-Prod- ucts; Value Spirits and Premium Spir- its	100%

15. Products/Services sold by the entity (accounting for 90% of the entity's Turnover):

S. No.	Product/ Service	NIC Code	% Of Total Turnover Contributed
	Bulk industrial alcohol and Potable Alcohol (RS/ENA/ IMIL /IMFL/ others)	2208	100%
1.1	ENA	2208	23.28%
1.2	Ethanol	2208	17.96%
1.3	CL	2208	42.70%
1.4	IMFL	2208	0.30%
1.5	Others	2208	15.76%

3. Operations

16. Number of locations where plants and/or operations/ offices of the entity are situated:

S. No.	Location	Number of Plants	Number of Offices	Total
1.	National	5	1	6
2.	International	-	-	-

17. Markets served by the entity

a. Number of locations

S. No.	Locations	Number
1.	National (No. of States)	Approx. 10 States
2.	International (No. of Countries)	8 (Countries of Africa and Japan)

b. What is the contribution of exports as a percentage of the total turnover of the entity?

Contribution of exports as a percentage of the total turnover of the entity is 2%.

c. A brief on types on customers

GSL caters to both the individual /retail customers as well as the industrial customers. GSL business is divided into the following areas-

- a) The manufacturing business involves sale of ethanol, ENA and sale of by-products. Ethanol is sold to OMC (HPCL, IOCL, BPCL), ENA is sold to MNC's like USL, Pernod, Beam, Bacardi and big domestic liquor companies like ABD, Radico and other country liquor bottlers. By products predominantly Animal Feed Supplement (AFS) is sold to local customers who lift the same.
- b) Consumer division involves sale of **Country** Liquor (Value segment), liquor in the value plus segment and IMFL (Indian Made Foreign Liquor). These are sold to the distributors, retailers etc. depending on the terms of trade and route to market.

4. Employees

18. Details as at the end of Financial Year:

Employee details includes head office in Delhi along with all the plants within the scope of reporting boundary.

a. Employees and workers (including differently abled):

S.	Particulars	Total	Male		Fei	male
No.		(A)	No. (B)	% (B/A)	No. (C)	% (C/A)
Emp	Employees					
1.	Permanent (D)	395	393	99.493%	2	0.507%
2.	Other than Permanent (E)	1		0%	1	100%
3.	Total Employees (D+E)	396	393	99.24%	3	0.76%

Wor	Workers					
4.	Permanent (F)	329	329	100%	0	0%
5.	Other than Per- manent (G)	144	144	100%	0	0%
6.	Total Workers (F+G)	473	473	100%	0	0%

b. Differently abled Employees and workers:

S.	Particulars	Total	N	lale	Fe	male
No.		(A)	No. (B)	% (B/A)	No. (C)	% (C/A)
Differ	ently Abled Employ	/ees				
1.	Permanent (D)	Nil	Nil	Nil	Nil	Nil
2.	Other than Per- manent (E)	Nil	Nil	Nil	Nil	Nil
3.	Total Differently Abled Employ- ees (D+E)	Nil	Nil	Nil	Nil	Nil
Differ	ently Abled Worke	ſS			•	
4.	Permanent (F)	Nil	Nil	Nil	Nil	Nil
5.	Other than Per- manent (G)	Nil	Nil	Nil	Nil	Nil
6.	Total Differently Abled Workers (F+G)	Nil	Nil	Nil	Nil	Nil

19. Participation/Inclusion/Representation of women:

S. No.	Total (A)	Number and Percentage of Females		
NO.		No. (B) % (B/A)		
	869	3	0.345%	

*Procedures are in place and being implemented to improve the participation and inclusion of women. Improvement analysis report will be provided next year.

20. Turnover rate for permanent employees and workers (Disclose trends for the past 3 years)

Data recorded on register

S. No.	Category	F	FY- 2021-22			FY- 2020-21		FY- 2019-20			
		Male	Female	Total	Male	Female	Total	Male Female		Total	
	Permanent Employees	12.97%	33.3%	13.13%	8%	33.3%	8.23%	14.06%	33.3%	13.95%	
	Permanent Workers	44.68%	0%	44.68%	56.66%	0%	56.66%	56.53% 0%		56.53%	

5. Holding, Subsidiary and Associate Companies (including joint ventures)

21. Description

a. Names of holding / subsidiary / associate companies / joint ventures

S. No.	Name of the holding / subsidiary / associ- ate companies / joint ventures (A)	Indicate whether holding/ Subsidiary/ Associate/ Joint Venture	% Of shares held by listed entity	Does the entity indicated at column A, participate in the Business Responsibil- ity initiatives of the listed entity? (Yes/No)
1.	M/S Unibev Limited*	Subsidiary	99.97%	No
*UNIBEV LTD is a subsidiary which has been merged with Globus Spirits Limited since retrospective date of 1 st Apr'2019.				

CSR Details

22. CSR Information

S. No.	Question	Reply
i)	Whether CSR is applicable as per section 135 of Companies Act, 2013	Yes
ii)	Turnover (in Rs.)	Rs.2343.84crores
iii)	Net worth (in Rs.)	Rs.772.31crores

7. Transparency and Disclosures Compliances

23. Complaints/Grievances on any of the principles (Principles 1 to 9) under the National Guidelines on Responsible Business Conduct:

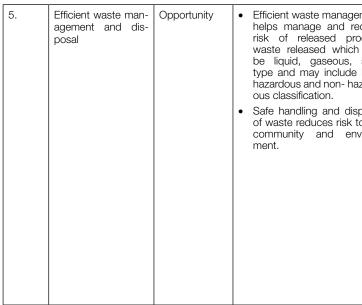
S. No.	Stakeholder group from	Grievance Redressal Mechanism in Place?		Current FY	-	Previous FY				
	whom complaint is received	(Yes/No) (If Yes, then provide web-link for grievance redress policy)			Remarks	complaints	Number of complaints pending resolution at close of the year	Remarks		
1.	Communities	Yes (HR Policy manual; http://www.globusspir- its.com/documents/ Code_of_Ethics.pdf)	0	O I s r r		0	0	Internal griev- ance redressal mechanism in place.		
2.	Investors (Other than sharehold- ers)	Yes (HR Policy Manual; http://www.globusspir- its.com/documents/ Code_of_Ethics.pdf)	0			0	0	Internal griev- ance redressal mechanism in place.		
3.	Shareholders	Yes (HR Policy Manual; http://www.globusspir- its.com/documents/ Code_of_Ethics.pdf)	0	0	Internal grievance redressal mechanism in place.	0	0	Internal griev- ance redressal mechanism in place.		
4.	Employees and workers	Yes (HR Policy Manual; http://www.globusspir- its.com/documents/ Code_of_Ethics.pdf)	0	0	Internal grievance redressal mechanism in place.	0	0	Internal griev- ance redressal mechanism in place.		

5.	Customers	Yes (HR Policy Manual; http://www.globusspir- its.com/documents/ Code_of_Ethics.pdf)	0		Customer complaint cell is established	0	Customer complaint cell is established
6.	Value Chain Partners	Yes (HR Policy Manual; http://www.globusspir- its.com/documents/ Code_of_Ethics.pdf)	0	0	Internal grievance redresser mechanisms are in place	0	Internal grievance redresser mechanisms are in place

Some of the policies guiding the Corporation's conduct with all its stakeholders, including grievance mechanisms are placed on the Corporation's website and part of the Corporate Social Responsibility Committee to resolve concerns of all our stakeholders regarding responsible and sustainable business conduct. The hyperlink is: http://www.globusspirits.com/documents/Code_of_Ethics.pdf In addition, there are set and defined internal policies placed on the intranet of the Corporation.

24. Overview of the entity's material responsible business conduct issues

S. No.	Material issue identified	Indicate whether risk or opportu- nity (R/O)	Rationale for identifying the risk / opportunity	In case of risk, approach to adapt or mitigate	Financial implications of the risk or opportunity (Indicate positive or negative implications)
1.	Energy Optimization and management	Opportunity	 Optimization of energy use leads to reduced climate related risks due to high car- bon footprint on account of high energy consumption Decreased direct and indi- rect use of fossil fuels Reduced indirect impact on environment 	 Multiple action plans have been initiated and executed to improve energy efficiency: 1.Transition to use of more efficient devices with 5-star rating, 1. Responsible usage of electricity, 2. Usage of innovative technologies to optimize and improve energy efficiency in distillation processes (improving efficiency of fermentation process to give 100% alcohol) 	Positive implication
2.	Natural disaster	Risk	 Most of our business operations are located in areas prone to natural disasters like: Flooding Earthquake (Being in seismic zone IV. & V In case of any natural disaster, there may be an impact resulting in: Disruption in business activities Damage of infrastructure Employee safety becomes at risk 	 Disaster management plans is in place. Simulation of the various di- saster scenarios is periodi- cally undertaken Regular monitoring of critical controls to reflect readiness of the infrastructure and pro- cesses Periodic training Programs are undertaken to keep the ERT team always prepared Plans for engage partners and outsourcing part of activ- ities in case of emergencies is under discussion 	Negative implications
3.	Board indepen- dence	Opportunity	 Business conduct focusing on Integrity, Compliance and Ethics. Strict compliance with the Anti-corruption and Anti- Bribery policies Diversity & Inclusivity is en- couraged 	No discrimination and encourage- ment of diversity in board through Nomination and Remuneration committee.	Positive Implications
4.	Transparency in Business conduct	Opportunity	 Ethical business conduct Respecting interests of all stakeholders 	Following "code of conduct for directors" to ensure ethical, transparent business conduct.	Positive implications

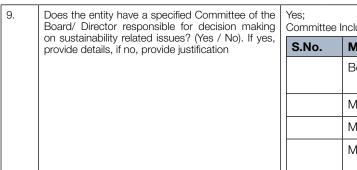


MANAGEMENT AND PROCESS DISCLOSURES

a 11		-					-				
S. No		P1	P2	P3	P4	P5	P6	P7	P8	P9	
Policy a	and management processes		1	I		1	1	r	1		
1.	a. Whether entity's policy / policies cover each principle and its core elements of the NGRBCs. (Yes/No)	Y	Y	Y	Y	Y	Y	Y	Y	Y	
	b. Has the policy been approved by the Board? (Yes/No)	Y	Y	Y	Y	Y	Y	Y	Y	Y	
	c. Web-link of the policies	, htt	tps://www iary.pdf , h	.globuss ttps://ww	pirits.com	/docume spirits.co	ents/key- om/docu	policies/ ments/k	Policy-or	t-Policy.pdf h-Material- es/RPT-Policy.	
2.	Whether the entity has translated the policy into procedures. (Yes / No):	Y	Y	Y	Y	Y	Y	N	Y	Y	
3.	Do the enlisted policies extend to your value chain partners? (Yes/No)	Yes No Evidence to Support the requirement could be provided									
4.	Name of the national and international codes/ certifications/labels/ standards (e.g. Forest Stewardship Council, Fairtrade, Rainforest Alliance, Trustea) standards (e.g. SA 8000, OHSAS, ISO, BIS) adopted by your entity and mapped to each principle.			ork is es ha (ISO	stablished 14001:200				bllowing	manufacturing	
5.	Specific commitments, goals and targets set by the entity with defined timelines, if any.				ed to bette anizational					ct excellence, cellence.	
6.	Performance of the entity against the specific commitments, goals and targets along-with reasons in case the same are not met.										
		arket as ed throu zation ar	ce strategy has been in pioneering branding at the bottom of the ket as well as creating innovative 'IMFL' brands. Organizational d through the entity's unique 360° business model, allowing for ation and operation of high standards of Corporate Governance II of its stakeholders.								

ement educe rocess h can solid e both azard- sposal to the nviron-	Organization is presently segre- gating the waste produced at the source itself and has authorized vendors to further safely handle different types of wastes. The en- tity is also deploying controls to ensure compliance with the envi- ronmental consents obtained. Further, new ways are being de- vised to recycle, reuse and deploy the effluent and process waste for safe application and disposal.	Positive implications
	Further, alternate ways to use spent raw material to ensure bet- ter waste management are being explored.	
	Waste management strategies involving colour coding of bins, waste segregation, giving e-waste to authorised vendors for recy- cling and safe disposal & safely handling of hazardous waste are also followed.	

Gover 7.	nance, Leadership and Oversight Statement by director responsible for the business responsibility report, highlighting ESG related			Manufacturing excellence was achieved by establishing world-class, fully integrated earth-friendly distilleries that produce reliable products at better efficiencies. The entity's first quarterly results of Financial Year 2022 show growth of share of IMIL business has grown from 35% in Q1FY21 to 42% in Q1FY22. In addition, realisation of IMIL improved to 463Rs /case in Q1FY22 from 404Rs in Q1FY21. Premium segment reported revenue of 1 crore in Q1FY22.									
7.													
	challenges, targets and achievements												
		compar applical and the as part	ny have specifically co ble legal and regulator office staff in multiple e	ommur y requ environ ivities	iicated their c irements. Invo mental and so are also an ev	Spirit. Board of Directors of the commitment to comply with all lowement of the leadership team cial welfare initiatives undertaken ridence of the company's strong tal and social wellbeing.							
		deployr organiz the last also eve requirer in the c	nent of the Code of Co ation from the Directors pedestal within the org aluated and are expect nents. Globus Spirit m company's business co policy prevents misuse of	onduct s, Seni ganizat ed to akes a nduct.	and Ethics, w or Manageme ion. Vendors e conform with all efforts to er Our vigil mech	ance is evident from the strict which is followed by all within the nt personnel to the employee at engaged by the organization are the applicable legal & regulatory nsure transparency and integrity nanism and prevention of insider ransparency and ethical business							
		Globus Spirits ensure conformance with the available environmental consents of for each of the facility. Further, efforts are made towards adopting new techno controls to ensure continual improvement in the various sustainability goals the defined global guidelines and standards. Innovation is one the core value at Globus Spirits limited and we reflect the same in our constant endeavou ensuring conversions to alcohol at higher efficiencies through installation of and more advanced technologies, improving distillation techniques and ex alternate disposals of spent grain to improve our waste disposal strategies.											
		We, at Globus spirits, take pride in our strong risk and opportunities-based process framework which helps our organization to proactively identify the risks and effectively mitigate the same to acceptable levels, while ensuring adequate leverage from the inherent opportunities to consistently drive our organization on the path of continual improvements.											
8.	Details of the highest authority responsible for implementation and oversight of the Business	Boar	d of Directors										
	Responsibility policy (ies).	SI.	Name	of	DIN	Designation							
		No.	Director Mr. Ajay Kumar Sw	arun	00035194	Managing Director							
		2	Mr. Shekhar Swaru		00445241	Joint Managing Director							
		3	Mr. Manik Lal Dutta	L	00769308								
		4	Dr. Bhaskar Roy		02805627	Executive Director							
		5	Mr. Vivek Gupta		00035916	Non-Executive Independent Director							
		6	Mr. Santosh K Bishwal	umar	01098021	Non-Executive Independent Director							
		7	Mr. Kunal Agarwal		02416218	Non-Executive Independent Director							
			Mr. Sunil Chadha		00401305	Non-Executive Independent Director							
		9	Ms. Ruchika Bansa	0650542	Non-Executive Independent Director								



Please find below Principle-wise segregation of policies and procedures applicable for each policy

S.No.	Principle	Relevant Policy	Comments and procedures
1.	Businesses should conduct and govern themselves with integrity and in a manner that is Ethical, Transparent and Accountable.	Board Diversity Policy; Code of Conduct for Board of Directors and Senior Management of company of Globus spirits limited; Nomi- nation and Remuneration Policy, Whistle blower policy	Anti-bribery and corruption, equitable treatment Board diversity policy; ensuring accountability and fair appoint- ment of board members; procedures are outlined for handling conflict of interest in nomination and remunera- tion Policy.
2.	Businesses should provide goods and services in a manner that is sustainable and safe.	Risk Management Policy	Risk assessment and management of assessed risks are outlined in the risk management policy which includes ESG risks, data safety.
3.	Businesses should respect and promote the well-being of all em- ployees, including those in their value chains.	HR Policy, CSR Policy, Nomination and Re- muneration Policy	Medical insurance to all employees and ESIC for work- ers; prohibition of discrimination and unfair treatment of employees at the workplace; Fair compensation to em- ployees, supporting local community through vocational education to youth, providing basic facilities like access to electricity, water and organising tree plantation drives through the various initiatives of Globus spirits limited un- der its CSR activities mentioned in CSR Policy.
4.	Business should respect the in- terests of and be responsive to all its stakeholders.	HR Policy (Source: HR Policy Manual), CSR Policy	Grievance redressal mechanism and consumer com- plaint cell is present in the company.
5.	Business should respect and promote human rights.	Board Diversity Policy, HR Policy, CSR Policy	Training on ethics is provided to employees and workers. Board diversity policy outlines equality and promotes in- clusive environment.HR Policy outlines granting of equal opportunity to all employees.
6.	Business should respect and make efforts to protect and restore the environment.	Risk Management Policy, CSR Policy	Under CSR Policy, GSL Gram Vikas is an initiative of Glo- bus Spirits Limited wherein several tree plantation drives are carried out by the entity in the nearby community. Evidence: globusspirits.com/social_responsibility.php
			Zero liquid discharge mechanism is in place at all the plants along with CO2 collection point at all the plants. Risk Management Policy identifies ESG Risks and Data privacy risks in their policy as one of the parameters.
7.	Businesses, when engaging in influencing public and regulatory policy should do so in a manner that is that is responsible and transparent.	Board Diversity Policy, Code of Conduct for Board of Directors and Senior Management of company of Globus spirits limited	Code of conduct outlines necessity of transparency and ethical business conduct.
8.	Businesses should promote in- clusive growth and equitable de- velopment.	Board Diversity Policy, HR Policy, CSR Policy	Training on ethics is provided to employees and workers. Board diversity policy outlines equality and promotes in- clusive environment. HR Policy outlines granting of equal opportunity to all employees.
9.	Businesses should engage with and provide value to their con- sumers in a responsible manner.	Risk Management Policy, Globus Insider trading code, IT Policy	Risk management policy identifies data privacy and Glo- bus insider trading program promotes disclosure of infor- mation in an equitable manner.

* Procedures are in place that are outlined either in policy or present as a standard practice of company for each principle, for.eg. grievance redressal mechanism, customer complaint cell, anti-bribery and anti-corruption practices. Policies relevant to the NGRBC Principles are Board Diversity Policy; Code of Conduct for Board of Directors and Senior Management of company of Globus spirits limited; Nomination and Remuneration Policy, Whistle blower policy, Risk Management Policy, Globus Insider trading code and HR Policy.

cludes:	
Members of Committee	Designation
Board of Directors	Board of Directors
Mr. Nilanjan Sarkar	Chief Financial Officer
Mr. Santosh Pattanayak	Company Secretary
Ms. Anita Nair	Head of Human Resource Department

10. Details of Review of NGRBCs by the Company:

S.No.	Subject for Review		Indicate whether review was undertaken by Direc- tor / Committee of the Board/ Any other Committee															
		P1	1 P2 P3 P4 P5 P6 P7 P8 P9							P 9	P1	P2	P 3	P5	P6	P7	P 8	P 9
1.	Performance against above policies and follow up action	heads	s a practice, BR policies of the company are reviewed periodically or on a need basis by department eads and Business responsibility committee. During this assessment, the efficacy of the policies is re- iewed and any changes needed are discussed and implemented.															
2.	Compliance with statutory requirements of relevance to the principles, and, rectification of any non-compliances	applic	ne organization is in compliance with all regulations as applicable. No evidence of any deviation from the oplicable compliance could be seen during the sampling assessment. Further, a confirmation was proded by the compliance head on 100% compliance with applicable requirements.															

11. Details on whether Entity has carried out assessment/ evaluation of its policies related to respective principles.

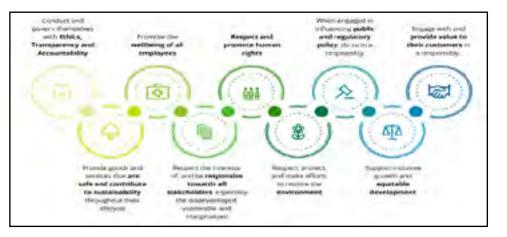
S.No.	Question	stion P1 P2		P 3	P 4	P5	P6	P7	P 8	P 9
	Has the entity carried out independent as- sessment/ evaluation of the working of its policies by an external agency? (Yes/No). If yes, provide name of the agency.	ISO auditors as a part of Environment								

12. Details on reasons if not all principles are covered in companies' policies.

S.No.	Questions	P1	P2	P3	P4	P5	P6	P7	P8	P9
1.	The entity does not consider the principles material to its business (Yes/No)	NA	NA	NA						
2. The entity is not at a stage where it is in a position to formulate and implement the policies on specified principles (Yes/No)		NA	NA	NA						
3.	B. The entity does not have the financial or/human and technical resources avail- able for the task (Yes/No)		NA	NA	NA	NA	NA	NA	NA	NA
4.			NA	NA	NA	NA	NA	Yes	NA	NA
5.	Any other reason (please specify)	NA	NA	NA						

PRINCIPLE- WISE DISCLOSURES

S. No.	NGRBC PRINCIPLES						
1.	Businesses should conduct and govern themselves with integrity and in a manner that is Ethical, Transparent and Accountable						
2.	Businesses should provide goods and services in a manner that is sustainable and safe.						
3.	Businesses should respect and promote the well-being of all employees, including those in their value chains.						
4.	Business should respect the interests of and be responsive to all its stakeholders.						
5.	Business should respect and promote human rights.						
6.	Business should respect and make efforts to protect and restore the environment.						
7.	Businesses, when engaging in influencing public and regulatory policy should do so in a manner that is that is responsible and transparent.						
8.	Businesses should promote inclusive growth and equitable development.						
9.	Businesses should engage with and provide value to their consumers in a responsible manner.						



PRINCIPLE - 1 DISCLOSURES

ESSENTIAL INDICATORS

1. Percentage coverage by training and awareness programmes on any of the principles during the financial year.

Segment	Total Number of Training and awareness Programs held	Topics / principles covered under the training and its impact	Percentage of persons in respective category covered by the awareness programmes
Board of Directors	2	POSH Training, Ethics training on business practices	100%
Key Managerial Personnel	6	POSH Training, Ethics training on business practices, Human rights issues	100%
Employees other than BoD and KMPs	72	Skill Development, Ethics, Team Building, Health and safety	15.15%
Workers	72	Skill Development, Ethics, Team Building, Health and safety	13.74%

Evidences for the trainings have been mail invitations, meeting link invitations, reminders and photographs.

year, in the following format.

No Fines / Penalties / Punishments or compounding fees were levied and paid by the company.

It is confirmed that the organization ensures 100% compliance with all applicable legal, regulatory and contractual obligation.

2.1 Monetary Compensation

Not Applicable

MONETARY								
	NGRBC Prin- ciple Agencies / judicial Institutions		Amount (in INR)	Brief of the Case	Has an appeal been preferred (Yes/No)	Is Evidence available? (Yes/No)	Attach Evidence if available	
Penalty/Fine	-	-	-	-	-	-	-	
Settlement Fee	-	-	-	-	-	-	-	
Compounding Fee	-	-	-	-	-	-	-	

2.2 Non-Monetary Compensation

Not Applicable

NON-MONETARY							
	NGRBC Principle	Name of Regulatory/ En- forcement Agencies/judicial Institutions	Amount (in INR)	Brief of the Case	Has an appeal been preferred (Yes/No)		
Imprisonment	-	-	-	-	-		
Punishment	-	-	-	-	-		

monetary action has been appealed

Not applicable

S.No.	Case Details	Nam
-	-	-
-	-	-

2. Details of fines / penalties /punishment/ award/ compounding fees/ settlement amount paid in proceedings (by the entity or by directors / KMPs) with regulators/ law enforcement agencies/ judicial institutions, in the financial

3. For instances of 2.1 and 2.2, give details of the Appeal/ Revision preferred in cases where monetary or non-

ne of the regulatory/ enforcement agencies/ judicial institutions

4. Does the entity have an anti-corruption or anti-bribery policy? If yes, provide details in brief and if available, provide a web-link to the policy.

S.No.	Question	Confirmation, if no, then give details of the reason		Provide Web-link/Evidence Avail- able of the same
1.	Does entity have anti-corrup- tion or anti-bribery policy?	Yes	To ensure ethical and transparent business con- duct in line with the core values of the company	Whistle Blower Policy (web link to the policy: <u>https://www.globusspirits.</u> <u>com/documents/key-policies/Whis-</u> <u>tle-Blower-Policy.pdf</u>
				http://www.globusspirits.com/docu- ments/Code_of_Ethics.pdf
				https://www.globusspirits.com/ documents/key-policies/Code-of- Conduct-Globus.pdf

5. Number of Directors/KMPs/employees/workers against whom disciplinary action was taken by any law enforcement agency for the charges of bribery/ corruption:

S.No.	Category	FY (Current Financial Year)	FY (Previous Financial Year)
1.	Directors	Nil	Nil
2.	KMPs	Nil	Nil
3.	Employees	Nil	Nil
4.	Worker	Nil	Nil

6. Details of complaints with regard to conflict of interest:

None, Not Applicable

Number of complaints in regards to conflict of interest	Current F	inancial Year	Previous Financial Year		
Category	Number	Remarks	Number	Remarks	
Number of complaints received in relation to issues of Conflict of Interest of the Directors	Nil	None, not applicable	Nil	None, not applicable	
Number of complaints received in relation to issues of Conflict of Interest of the KMPs	Nil	Not applicable	Nil	Not applicable	

7. Provide details of any corrective action taken or underway on issues related to fines / penalties / action taken by regulators/ law enforcement agencies/ judicial institutions, on cases of corruption and conflicts of interest.

Not Applicable

S. No.	Corrective Action	Details	Regulators/Law Enforcement agency Concerned	Evidence available
-	-	-	-	-

PRINCIPLE - 2 DISCLOSURES

ESSENTIAL INDICATORS

S.No.	% Of investment in specific technologies that improve entity's environmental and social impact to total R & D and CAPEX Investment made by entity		Previous Financial Year 2020-2021	Details of improvements in environmental and social impacts
1.	Research and Development	-	-	
2.	Capital Expenditure	Yes (4cr)	No	Unit have the facility to maintain the ZLD with MEE followed by decanter and dryers. Unit have invested approx. 4 cr on the facility in the current financial year to improve. Unit also have the ESP to maintain the air emission norms to reduce the carbon foot print.

Hyperlink for annual report evidence 2020-2021:

https://www.globusspirits.com/documents/AR_2021_Final_Sigle_page_view.pdf

2. Procedures for Sustainable Sourcing

S.No.	Information required	Information							
	Percentage of inputs which were sourced sustainably	No formal "sustainable sourcing process presently in place" Formulations of sustainable source ing framework in accordance with ISO 20400 is currently being reviewed and resulting progres will be reported in the next year.							
1.	Describe processes in place to safely	S. No.	Category	Processes in Place					
	reclaim your products for reusing, recycling and disposing at the end of life, for (a) Plastics (including pack-	а.	Plastics (including packag- ing)	Resale to manufacturers					
	aging) (b) E-waste (c) Hazardous waste and (d) other waste	b.	E-Waste	Disposing to PCBs authorized vendor for recy- cling and safe disposal.					
		с.	Hazardous Waste	Send oil to authorized vendor recycling/reus- ing.					
		d.	Other Waste	NA					
2.	Whether Extended Producer Re- sponsibility (EPR) is applicable to the entity's activities.	plan is avai	lable.	applicable to GSL and no process framework or establishing the EPR is presently under progress.					
3.	Whether the waste collection plan is in line with the Extended Producer Responsibility (EPR) plan submitted to Pollution Control Boards?	PCB authorized vendors is followed at all the locations.							
	If not, provide steps taken to address the same.	NA							

1. Percentage of R&D and capital expenditure (capex) investments in specific technologies to improve the environmental and social impacts of product and processes to total R&D and capex investments made by the entity, respectively.

PRINCIPLE - 3 DISCLOSURES

ESSENTIAL INDICATORS

1. A. Details of measures for well-being of employees

S. No.	Category		% Of employees covered by									
		Total (A)	Health Insurance			Accident Maternity Ben- Insurance efits		Paternity Ben- efits		Day Care Facilities		
Permanent Employees												
1.	Male	393	393	100%	393	Nil	393	Nil	393	Nil	393	Nil
2.	Female	2	2	100%	2	Nil	2	100%	2	Nil	2	Nil
3.	Total	395	395	100%	395	Nil	395	100%	395	Nil	395	Nil
Others F	Permanent Emp	oloyees	<u> </u>		·						·	
1.	Male	0	0	0%	0	Nil	0	Nil	0	Nil	0	Nil
2.	Female	1	1	100%	1	Nil	1	100%	1	Nil	1	Nil
3.	Total	1	1	100%	1	Nil	1	100%	1	Nil	1	Nil

1. B. Details of measures of well-being of workers

S. No.	Category		% Of workers covered by									
		Total (A)	Health Insurance		Accident Maternity Insurance Benefits		Paternity Benefits		Day Care Facilities			
			N* (B)	% (B/A)	N(C)	% (C/A)	N (D)	% (D/A)	N (E)	% (E/A)	N (F)	% (F/A)
Perman	Permanent Workers]	
1.	Male	329	329	100%	Nil	Nil	329	Nil	329	Nil	Nil	Nil
2.	Female	0	0	0%	Nil	Nil	0	Nil	Nil	Nil	Nil	Nil
3.	Total	329	329	100%	Nil	Nil	329	Nil	Nil	Nil	Nil	Nil
Other th	Other than Permanent Workers											
1.	Male	144	Nil	Nil	Nil	Nil	Nil	Nil	Nil	Nil	Nil	Nil
2.	Female	0	Nil	Nil	Nil	Nil	Nil	Nil	Nil	Nil	Nil	Nil
3.	Total	144	Nil	Nil	Nil	Nil	Nil	Nil	Nil	Nil	Nil	Nil

*N= Number

2. Details of retirement benefits, for Current FY and Previous Financial Year.

S.No.	Benefits	FY 2021-2	2 (Current Financi	ial Year)	FY2020-21 (prev. Financial Year)			
		No. of employees covered as a % of total employees	No. of workers covered as a % of total workers	Deducted and deposited with the authority (Y/N/N.A.)	No. of employees covered as a % of total employees	No. of workers covered as a % of total workers	Deducted and deposited with the authority (Y/N/N.A.)	
1.	Gratuity	100%	100%	Y	100%	100%	Y	
2.	ESI	0%	57.142%%	Y	0%	100%%	Y	
3.	Others, please specify	-	-	-	-	-		

3. Accessibility of workplaces

Are the premises / offices of the entity accessible to differently abled employees and workers, as per the requirements of the Rights of Persons with Disabilities Act, 2016? If not, whether any steps are being taken by the entity in this regard.

Yes, the premises/offices are accessible to differently abled employees and workers as per the requirements of the rights of persons with disabilities act, 2016. In elaboration, the facilities accessible to public are also accessible to visitors who fall under the category of PwD.

4. Does the entity have an equal opportunity policy as per the Rights of Persons with Disabilities Act, 2016? If so, provide a web-link to the policy.

Yes, HR Policy covers all aspects of Equal Opportunity Policy relevant to the entity. HR Policy is available to the employees and workers as a manual. Web-link of the same is unavailable.

5. Return to work and Retention rates of permanent employees and workers that took parental leave.

S. No. Gender		Permanent Employees		Permanent Workers			
		Return to work rate	Retention rate	Return to work rate	Retention rate		
	Nil	Nil	Nil	Nil	Nil		

During the reporting period, no such relevant incident took place.

6. Is there a mechanism available to receive and redress grievances for the following categories of employees and worker? If yes, give details of the mechanism in brief.

S.No.	Category for employees	Yes/No
1.	Permanent Employees	Yes, company has a
		All employees are fre at their respective lo
2.	Other than Permanent Employee	Yes, company has a
		All Temporary emplorespective locations tive locations
3.	Permanent Workers	Yes, company has a
		All employees are fre at their respective lo
4.	Other than permanent workers	Yes, company has a
		All Temporary emplores at their respective locations

7. Membership of employees and worker in association(s) or Unions recognised by the listed entity:

S.No.	Category	Current Financial Year			Previous Financial Year			
		Total employees in respective category (A)	No. of employees in respective category, who are part of association(s) or Union (B)	% (B / A)	Total employees in respective category (C)	Total employees in respective category (A)	No. of employees in respective category, who are part of association(s) or Union (B)	
1.	Total Permanent Employees	395	22	5.56%	328	22	6.707%	
2.	Male	393	22	5.59%	326	22	6.748%	
3.	Female	2	-	-	2	-	-	

a complaint and grievance reporting process in place.

- ree to reach and report any of their grievance directly to the HR SPOCs ocations
- a complaint and grievance reporting process in place.
- loyees are free to reach their Function Lead or the HR SPOC of the s to report any grievance directly or through their unions at their respec-
- a complaint and grievance reporting process in place.
- ree to reach and report any of their grievance directly to the HR SPOCs ocations
- a complaint and grievance reporting process in place.
- loyees are free to reach their Function Lead or the HR SPOC of the is to report any grievance directly or through their representative unions ocations

8. Details of training given to employees and workers:

Catego-	Current Financia	al Year				Previous Financial Year					
ry	Total (A)	On health and safety measures		On skill upgrada- tion		Total (D)		health and y measures	On skill upgrada tion		
		No. % (B/A) No. % (C/A) (B) (C) (C) (C)	No. (E)	% (E/D)	No. (F)	% (F/D)					
Employee	Employees										
Male	393	25	6.36%	16	4.07%	325	25	7.6%	16	4.92%	
Female	3	2	66.67%	2	66.67%	3	2	66.67%	2	66.67%	
Total	396	27	6.8%	18	4.5%	328	27	8.23%	18	5.48%	
Workers											
Male	473 (329+144)	128	27.06%	50	10.57%	374 (240+134)	130	34.75%	60	16.04%	
Female	0	0	0	0	0	0	0	0	0	0	
Total	473 (329+144)	128	27.06%	50	10.57%	374 (240+134)	130	34.75%	60	16.04%	

An approximate net number has been calculated from training records (per training per plant) from four plants (Samalkha, Behror, Hajipur, Panagarh) and Head Office.

9. Details of performance and career development reviews of employees and worker:

Records available: Release of variable pay

Quarterly review

Category	Curre	ent Financial Year (2	1-22)	Previo	us Financial Ye	ar (20-21)				
	Total (A)	No. (B)	% (B/A)	Total (C)	No. (D)	% (D/C)				
Employees										
Male	393	190	48.34%	325	138	42.07%				
Female	3	1	33.3%	3	1	33.3%				
Total	395	191	48.35%	328	139	42.37%				
Workers										
Male	-	-	-	-	-	-				
Female	-	-	-	-	-	-				
Total	-	_	-	-	-	_				

Annual Review

Category	Curre	ent Financial Year (2	1-22)	Previou	us Financial Yea	ar (20-21)
	Total (A)	No. (B)	% (B/A)	Total (C)	No. (D)	% (D/C)
Employees	` `		•			·
Male	393	205	52.16%	325	187	57.538%
Female	3	2	66.6%	3	2	66.67%
Total	396	207	52.27%	328	189	57.62%
Workers	I	I	1	1	1	1
Male	473	473	100%	374	374	100%
Female	0	0	Nil	0	0	0%
Total	473	473	100%	374	374	100%

10. Health and safety management system:

a. Whether an occupational health and safety management system has been implemented by the entity? (Yes/ No).

If yes, the coverage such system?

The occupational health and safety management system has been implemented in accordance with the requirements of OHSAS 18001:2007 to cover the following location

- 1. Samalkha, Haryana, India
- 2. Behror, Rajasthan, India
- 3. Panagarh, West Bengal, India
- basis by the entity?

and safety, environment assessment, hygiene and upholding of human rights.

Risk Assessment, as a part of OHSAS 18001:2007, the company (plants: Behror, Samalkha, Panagarh) has a risk and opportunity framework in place and properly maintained with respect to HESAP/ HIRA/ISO 14001: 2004/ OHSAS 18001:2007.

from such risks. (Y/N)

Yes, reporting and monitoring of leakage, induction and fire safety trainings are performed to inform workers about risks and safety processes to be followed.

(Yes/ No)

Yes

11. Details of safety related incidents, in the following format:

S. No.	Safety Incident/ number	Category	FY (2021-22)	FY (2020-21)
1.	Lost Time Injury Frequency Rate (LTIFR) (per one	Employees	Nil	Nil
2.	million-person hours worked)	Workers	Nil	Nil
3.	Total reportable work-related injuries	Employees	Nil	Nil
4.		Workers	Nil	Nil
5.	No. of fatalities	Employees	Nil	Nil
6.		Workers	Nil	Nil
7.	High consequence work-related injury or ill-health	Employees	Nil	Nil
8.	(excluding fatalities)	Workers	Nil	Nil

12. Describe the measures taken by the entity to ensure a safe and healthy work place.

A risk based Occupational health and safety framework in accordance with OHSAS 18001:2007 is in place at each of our manufacturing units and head office. We ensure security of our employees and workers along with creating and promoting a harmonious, safe and an environment which supports equal and fair treatment. We have a whistle blower policy in place which helps employees work in and maintain a transparent and ethical business environment.

b. What are the processes used to identify work-related hazards and assess risks on a routine and non-routine

The company assess their suppliers and focuses monitoring of health and safety conditions for employees and workers. The entity undergoes SMETA (Sedex Members Ethical Trade Audit) Four Pillar Audits to ensure health

c. Whether you have processes for workers to report the work-related hazards and to remove themselves

d. Do the employees/ worker of the entity have access to non-occupational medical and healthcare services?

HR Manual of the company ensures fair treatment of employees and workers along with following all regulations relevant for ensuring well-being of employees and workers.

We have a clear color-coding system for waste segregation on plants and office premises. Our hazardous waste (oil) is stored separately and supplied safely to vendors for further processes. We have put signage and posters over visible parts of our facilities providing safety instructions to workers and employees in regards to fire safety, safety from certain device handling which may be harmful to the staff. Training programs are also conducted on safety procedures for employees and workers to ensure a safe and healthy workplace.

13. Number of Complaints on the following made by employees and workers:

S.No.	Parameters	FY (Curre	nt Financial Year)		FY (Previous Financial Year)			
		Filed during the year	Pending resolution at the end of the year	Remarks	Filed during the year	Pending resolution at the end of the year	Remarks	
1.	Working Conditions	Nil	Nil	Nil	Nil	Nil	-	
2.	Health and Safety	Nil	Nil	Nil	Nil	Nil	-	

14. Assessments of the Year

S. No.	Area concerned	% of your plants and offices that were assessed (by entity or statutory authorities or third parties)
1.	SMETA Audits (Ethical trade audit- Health and safety, hygiene)	100%
2.	Internal Audits (Occupational health and safety)	Approx. 75% of the plants were assessed
3.	Internal audits (Environmental Manage- ment System)	Approx. 75% of the plants were assessed

15. Provide details of any corrective action taken or underway to address safety-related incidents (if any) and on significant risks / concerns arising from assessments of health & safety practices and working conditions.

Not Applicable as no incident requiring any corrective action was reported during the reporting period

PRINCIPLE - 4 DISCLOSURES

ESSENTIAL INDICATORS

1. Describe the processes for identifying key stakeholder groups of the entity.

Key stakeholder groups include all the groups of people affected by the company and have an interest in company and its various operations. We make sure to include vendors, suppliers and local community in our stakeholder groups to ensure transparency, accountability and inclusivity in our processes.

2. List stakeholder groups identified as key for your entity and the frequency of engagement with each stakeholder group.

S. No.	Stakeholder Group	Whether identi- fied as Vulnerable & Marginalized Group (Yes/No)	Channels of commu- nication (Email, SMS, Newspaper, Pamphlets, Advertisement, Com- munity Meetings, Notice Board, Website), Other	Frequency of engagement (Annually/ Half yearly/ Quarterly / others - please specify)	Purpose and scope of engagement includ- ing key topics and concerns raised during such engagement
1.	Shareholders	No	Website, E-Mail, newspaper advertisement	Periodically as per the Com- panies law. Shareholders and investor communities are be- ing informed regarding perfor- mance of the company every quarterly and also event based all the key material events are being informed to the share- holders and investor commu- nity under regulation 30 of SEBI (LODR) on happening of each material event. And also out- come of the Board and commit- tee meetings as well as share- holders meeting outcome and voting results are also informed to the shareholders on timely basis.	Reporting to the share- holders of the business performance, annual re- ports and notices for gen- eral and extra-ordinary meetings, as applicable
2.	Investors	No	Website, E-Mail	Shareholders and investor com- munities are being informed regarding performance of the company every quarterly and also event based all the key ma- terial events are being informed to the shareholders and inves- tor community under regulation 30 of SEBI (LODR) on happen- ing of each material event. And also outcome of the Board and committee meetings as well as shareholders meeting outcome and voting results are also in- formed to the shareholders on timely basis.	Business performance
3.	BoDs	No	Website, E-Mail	The Board of Directors and KMPs meet every quarterly and accordingly they discuss and evaluate the performances of the company each quarterly.	Business performance

4.	KMPs	No	Website, E-Mail	The Board of Directors and KMPs meet every quarterly and accordingly they discuss and evaluate the performances of the company each quarterly.	Generally the information shared is relating to the strategic and operations business requirements
5.	Permanent Employees	No	Website, E-Mail, notice board in the local language for ease of their understand- ing	Periodically, The periodicity may vary depending on the nature of information shared	Generally the information shared is relating to their personal wellbeing and operational business re- quirements
6.	Permanent Workers	No	 Website, E-Mail, notice board in the local language for ease of their understanding. Also, verbal communications are also held periodically through their concerned location team and supervisors as applicable 	Periodically, The periodicity may vary depending on the nature of information shared	Generally the information shared is relating to their personal wellbeing and operational business re- quirements
7.	Employees (Other than Permanent)	No	Website, E-Mail, notice board in the local language for ease of their understand- ing	Periodically, The periodicity may vary depending on the nature of information shared	Generally the information shared is relating to their personal wellbeing and operational business re- quirements
8.	Workers (Other than Permanent)	No	 Website, E-Mail, notice board in the local language for ease of their under- standing. Also, verbal communica- tions are also held peri- odically through their con- cerned location team and supervisors as applicable 	Periodically, the periodicity may vary depending on the nature of information shared	Generally, the information shared is relating to their personal wellbeing and operational business re- quirements
9.	Farmers	No	Personal Meetings	Periodically at the time of Pro- curement of the raw material or else relating to their welfare	Meetings are held with the farmers relating to the company's welfare poli- cies and also relating to the produce purchase
10.	Transporters	No	Meetings and instruction circulars	Periodically as based on the Business Requirements	The Business Transac- tions to be shared and also their welfare at peri- odic intervals
11.	Community	No	Community meetings	As and when required. For sim- ulation of emergency prepared- ness drills, it is periodically as per the plan	Generally, for the welfare of the community and to inform them on the spe- cific activities relating to the emergency prepared- ness simulation drills at the organization
12.	Consumer	No	Website, complaint and feedback cell	Ongoing on products and re- lated aspects.	Information relating to the products and their related specifications, features and other relevant as- pects are communica- tion either on specific communications with the Industrial customers or through the website for the retail consumers

PRINCIPLE - 5 DISCLOSURES

ESSENTIAL INDICATORS

following format:

S.No.	Category	FY _ (Current Fi	nancial Year)		FY _ (Prev	ious Financial Ye	ar)		
		Total (A)	No. of employees covered (B)	% (B / A)	Total (C)	No. of workers covered (D)	% (D / C)		
Employ	Employees								
1.	Permanent Employees	395	60	15.18%	328	55	23.01%		
2.	Other than Permanent Employees	1	0	0%	0	0	0		
3.	Total	396	60	15.15%	328	55	22.9%		
Worke	rs			`	·				
1.	Permanent Workers	329	55	16.71%	240	60	25%		
2.	Other than Permanent Workers	144	10	6.94%	134	15	11.19%		
3.	Total Workers	473	65	13.74%	374	75	20.05%		

*An approximate number has been calculated from training records of four plants and head office. Induction training for human rights policy and ethics is held.

2. Details of minimum wages paid to employees and workers, in the following format:

Category		Cu	rrent Financial Y	ear		Previous Financial					
	Total (A)	Equal to	Minimum Wage	More than Mini- mum Wage		Total (D)	Equal to Minimum Wage		More than Minimum Wage		
		No. (B)	% (B/A)	No. (C)	% (C/A)		No. (E)	% (E/D)	No. (F)	% (F/D)	
Employees	Employees										
Male	393	393	100%	393	100%	325	325	100%	325	100%	
Female	3	3	100%	3	100%	3	3	100%	3	100%	
Total	396	396	100%	396	100%	328	328	100%	325	100%	
Workers											
Male	473	473	100%	473	100%	374	374	100%	374	100%	
Female	0	0	Nil	0	Nil	0	0	Nil	0	Nil	
Total	473	473	100%	473	100%	374	374	100%	374	100%	

3. Details of remuneration/salary/wages, in the following format:

S.No.			Male		Female
		Number	Median remuneration/ salary/ wages of respective category	Number	Median remuneration/ salary/ wages of respective category
1)	Board of Directors	2	80,11,225	0	NA
2)	Key Managerial Personnel	5	49,00,000	1	49,00,000
3)	Employee other than BoD and KMP	396	2,82,400	2	282400
4)	Workers	473	269600	0	NA

Net Median remuneration: Rs. 2,49,233

4. Do you have a focal point (Individual/ Committee) responsible for addressing human rights impacts or issues caused or contributed to by the business? (Yes/No)

Yes, the responsibilities for all such situations is with the HR/ IR team SPOCs at the respective locations

1. Employees and workers who have been provided training on human rights issues and policy(ies) of the entity, in the

5. Describe the internal mechanisms in place to redress grievances related to human rights issues.

The entity regards respect for human rights as one of its fundamental and core values and strives to support, protect and promote human rights to ensure that fair and ethical business and employment practices are followed.

We are committed to maintain a safe and harmonious business environment and workplace for everyone, irrespective of the ethnicity, region, sexual orientation, race, caste, gender, religion, disability, work, designation and such other parameters.

Globus spirits limited believes that every workplace shall be free from violence, harassment, intimidation and/or any other unsafe or disruptive conditions, either due to external or internal threats.

Accordingly, Globus Spirits Limited has aimed to provide reasonable safeguards for the benefit of employees at the workplace, while having due regard for their privacy and dignity.

We, as an entity have zero tolerance towards and prohibits all forms of slavery, coerced labour, child labour, human trafficking, violence or physical, sexual, psychological or verbal abuse.

As a matter of policy, Globus Spirits Limited does not hire any underage employee or engage with any agent or vendor against their free will.

6. Number of Complaints on the following made by employees and workers:

S.No.	Issues	Current Finan	cial Year		Previous Fina	ancial Year	
		Filed during the year	Pending resolution at the end of year	Remarks	Filed during the year	Pending resolution at the end of year	Remarks
	Sexual Harassment	Nil	Nil	-	Nil	Nil	-
	Discrimination at workplace	Nil	Nil	-	Nil	Nil	-
	Child Labour	Nil	Nil	-	Nil	Nil	-
	Forced Labour/Involuntary Labour	Nil	Nil	-	Nil	Nil	-
	Wages	Nil	Nil	-	Nil	Nil	-
	Other Human Rights Related Issues	Nil	Nil	-	Nil	Nil	-

Mechanisms to prevent adverse consequences to the complainant in discrimination and harassment cases. 1.

Mechanisms are covered under the HR Policy. There is a firm internal process of ensuring anonymity and any form of harassment of violence is prohibited to ensure safety of complainant. Anonymity and strict data security and management is ensured along with stringent rules regarding ensuring employee security and violence and harassment -free workplace.

2. Do human rights requirements form part of your business agreements and contracts? (Yes/No)

Yes

3. Assessments for the year

S. No.		% Of your plants and offices that were assessed (by entity or statutory authorities or third parties)
1	Child Labour	All our offices and plants are compliant with all the laws and regulations applicable
2	Forced/Involuntary Labour	and periodic evaluation and the reporting is deemed to be reported unless an objection has been raised otherwise.
3	Sexual Harassment	
4	Discrimination at workplace	
5	Wages	
6	Others-Please specify	

4. Provide details of any corrective actions taken or underway to address significant risks / concerns arising from the assessments at Question 9 above.

NA

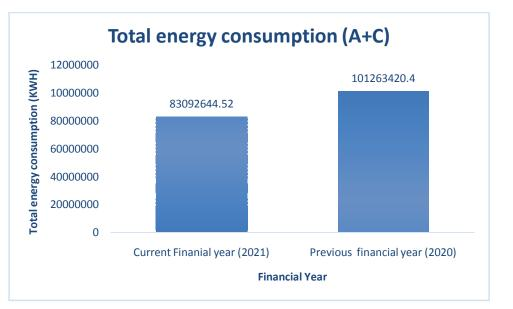
PRINCIPLE -6 DISCLOSURES

ESSENTIAL INDICATORS

1. Details of total energy consumption (in Joules or multiples) and energy intensity

S.No.	Parameter	Current Finan- cial Year	Previous Financial Year	Evidence	Justification	If any independent assess- ment/ evaluation/assurance has been carried out by an external agency? (Y/N) If yes, name of the external agency.
1.	Total electricity con- sumption (A) (kwh)	58020028.2	60657419.2	Record registers	NA	Ν
2.	Total fuel consump- tion (B) (Kgs)	190967099	40606001.2			
3.	Energy consumption through other sources (C) (kwh)	42617234.2	40606001.2			
4.	Total energy con- sumption (A+C)	83092644.52 (299.134 TJ)	101263420.4 (364.548 TJ)			
5.	Energy intensity per rupee of turnover (Total energy con- sumption/ turnover in rupees)	0.127625606 Terajoule/Cr	0.021801437126 Terajoule/Lac			
6.	Energy intensity (op- tional) – the relevant metric may be select- ed by the entity					

Methodology: Total energy consumption has been calculated from data of four plants of Globus Spirits limited: Samalkha plant, Behror Plant, Panagarh plant and Hajipur plant. The sources for electricity include turbine generated power on the plant itself, DG Sets for energies and Grid Electricity from the respective state. In case of fuel consumption, the fuels from used rice husk, diesel are included. Other sources include DG Sets and amount of fuel used for the same is also measured by the plants. The values are approximate total values added after data consolidation from each plant for the FY 2021 and FY 2020.



2. Does the entity have any sites / facilities identified as designated consumers (DCs) under the Performance, Achieve and Trade (PAT) Scheme of the Government of India? (Y/N) If yes, disclose whether targets set under the PAT scheme have been achieved. In case targets have not been achieved, provide the remedial action taken, if any.

PAT Scheme is not applicable to the entity as distilleries are not included in the energy intensive industries outlined in the PAT Scheme.

3. Provide details of the following disclosures related to water, in the following format:

S. No.	Parameter	Current Finan- cial Year	Previous Fi- nancial Year	Evidence	Justifica- tion	Indicate if any independent as- sessment/ evaluation/assurance has been carried out by an exter- nal agency? (Y/N) If yes, name of the external agency.
Water v	vithdrawal by source (in kild	olitres)				
1.	(i) Surface water	Nil	Nil	Water consumption records w.r.t	NA	Ν
2.	(ii) Groundwater	687292	717313	capacity of plant		
3.	(iii) Third party water	Nil	Nil	<u> </u>		
4.	(iv) Seawater / desalinated water	Nil	Nil			
5.	(v) Others	Nil	Nil			
6.	Total volume of water with- drawal (in kilolitres) (i + ii + iii + iv + v)	687292	717313			
7.	Total volume of water con- sumption (in kilolitres)	687292	717313			
8.	Water intensity per rupee of turnover (Water con- sumed / turnover)	293.23 Kl/Cr	4.2898203445 Kl/Lac			
9.	Water intensity (optional) – the relevant metric may be selected by the entity					

Methodology:

Total energy consumption has been calculated from data of four plants of Globus Spirits limited: Samalkha plant, Behror Plant, Panagarh plant and Hajipur plant. The values are total nearest approximate values calculated from consolidation of data from each plant. The water consumption is recorded as a per day value as well as record is kept updated for water consumption.

4. Has the entity implemented a mechanism for Zero Liquid Discharge? If yes, provide details of its coverage and implementation.

Yes, the entity has implemented a zero liquid discharge policy for all its plants and relevant procedures are in place and wellimplemented and the entirety of plants are covered under the zero liquid discharge policy. The ZLD process includes MEE (Multi effect Evaporation) followed vapour integration Plant and rotary tube bundle dryers. It has been installed in the plants to ensure zero liquid discharge. The entity is in compliant with all environmental regulations and laws of the land relevant to it.

5. Please provide details of air emissions (other than GHG emissions) by the entity, in the following format:

S.No.	Parameter	Unit	Current Financial Year	Previous Financial Year	Evidence	Justification	Indicate if any i assessment/ e assurance has be by an external ag yes, name of the ex	evaluation/ en carried out ency? (Y/N) If
							Y/N	Name of the agency
1.	NOx	Mg/Nm3	30.1	32.0	Station	NA	N	
2.	SOx	Mg/Nm3	31.6	33.2	reports of			
3.	Particulate Matter (PM)*	Mg/Nm3	75.02304	69.48015	Emissions maintained by the plant.			
4.	Persistent Organic Pollutants (POPs)	-	Nil	Nil	by the plant.			
5.	Volatile Organic Compounds (VOCs)	-	Nil	Nil				
6.	Hazardous Air Pollutants (HAPs)	-	Nil	Nil				
7.	Others-Please specify	-	Nil	Nil				

Particulate Matter value are cumulative of values from Behror Plant and Samalkha Plant. NOX and SOX data is not available in case of Samalkha Plant and Hajipur plant.

6. Provide details of greenhouse gas emissions (Scope 1 and Scope 2 emissions) & its intensity, in the following format:

S.No.	Parameter	Unit	Current Financial Year	Previous Financial Year	Evidence	Justification	pendent evaluation has been by an ex cy? (Y/N)	if any inde- assessment/ n/assurance carried out ternal agen- If yes, name ernal agency
							Y/N	Name of agency
1.	Total Scope 1 emissions (Break- up of the GHG into CO2, CH4, N2O, HFCs, PFCs, SF6, NF3, if available)	Metric Tonnes of CO2 Eq.	Not being presently done	Not being presently done		The greenhouse gas inventorying and footprint processes are in process of being implemented. However, CO2 Collection points	NA	NA
2.	Total Scope 2 emissions (Break- up of the GHG into CO2, CH4, N2O, HFCs, PFCs, SF6, NF3, if available)	Metric Tonnes of CO2 Eq.	Not being presently done	Not being presently done		have been installed to capture carbon di oxide being released sue to fermentation and manufacturing processes.		
3.	Total Scope 1 and Scope 2 emissions per rupee of turnover		Not being presently done	Not being presently done				
4.	Total Scope 1 and Scope 2 emission intensity (optional) – the relevant metric may be selected by the entity		Not being presently done	Not being presently done				

7. Does the entity have any project related to reducing Green House Gas emission? If yes, then provide details.

CO2 Collection plant is available in installed in our plants. Our Company is committed to Carbon footprint reduction. Globus Spirits has reduced carbon emission with respect to 2007 baseline through implementation of multiple projects to meet demand of operation through in-house power generation. Globus Spirits developed a strategy to increase Steam Turbine Power generation in factories. Each of our plants generates >3MW energy from waste.

8. Provide details related to waste management by the entity, in the following format:

S.No.	Parameter	Current Financial Year	Previous Financial Year	Evidence	Justification	Indicate if any independent assessment/ evaluation/ assurance has been carried out by an external agency? (Y/N) If yes, name of the external agency.
1.	Plastic waste (A) (Kg)	226091	826996	Record Registers; cumulative of Behror, Samalkha, Panagarh and Hajipur plant (Samalkha produced Okg plastic waste)	NA	N
2.	E-waste (B)	0	117 kg	Record Registers (Behror produced 117Kg e-waste)		
3.	Bio-medical waste (C)	0	0	Record Registers		
4.	Construction and demolition waste (D)	0	0	Record Registers		
6.	Battery waste (E)	0	0	Record Registers		
6.	Radioactive waste (F)	0	0	Record Registers		
7.	Other Hazardous waste. Please specify, if any. Specification: Oil (G)	423 litre	0	Record Registers (Samalkha produced 423 litre of oil)		
8.	Other Non-hazardous waste generated (H). Please specify, if any. (Break-up by composition i.e., by materials relevant to the sector)	0	0	Record Registers		
9.	Total (A+B + C + D + E + F + G + H)	226091 (Excluding 423 ltr)	827113 Kg	Record Registers		
	ch category of waste g tric tonnes)	generated, total w	vaste recovere	d through recycling, re	e-using or othe	r recovery operations
10	Category of waste	0	0	Record Registers		
11.	(i) Recycled	0	0	Record Registers		
12.	(ii) Re-used	0	0	Record Registers		
13.	(iii) Other recovery op- erations	0	0	Record Registers		
14.	Total	0	0	Record Registers		
For ea	ch category of waste g	generated, total w	aste disposed	by nature of disposal	method (in me	etric tonnes)
15.	Category of waste	0	0	Record Registers		
16.	(i) Incineration	0		Record Registers		
17.	(ii) Landfilling	0	0	Record Registers		
18.	(iii) Other disposal op- erations	0	0	Record Registers		
19.	Total	0	0	Record Registers		
	1	1	1	1		1

9. Briefly describe the waste management practices adopted in your establishments. Describe the strategy adopted by your company to reduce usage of hazardous and toxic chemicals in your products and processes and the practices adopted to manage such wastes.

The entity has installed Multi effect evaporator followed by Decanters and rotary tube bundle Dryers in all its plants.

10. If the entity has operations/offices in/around ecologically sensitive areas (such as national parks, wildlife sanctuaries, biosphere reserves, wetlands, biodiversity hotspots, forests, coastal regulation zones etc.) where environmental approvals / clearances are required, please specify details in the following format:

All our plants and offices have the relevant legal compliance and MOEF Approvals.

S.No.	Location of operations/offices	Type of operations	Whether the conditions of environmental approval / clearance are being complied with? (Y/N) If no, the reasons thereof and corrective action taken, if any.	Evidence
NA	NA NA		NA	NA

11. Details of environmental impact assessments of projects undertaken by the entity based on applicable laws, in the current financial year:

S.No.	Name and brief details of project	EIA Notification No.	Date	Whether conducted by independent external agency (Yes / No)	Results communicated in public domain (Yes / No)	Relevant Web link
1.	Project: Grain based dis- tillery (120 KLPD) along with co-generation pow- er plant (5MW) MY M/S Globus Spirits Limited at Village Olda, district Singhbhum, Jharkhand (Regarding Extension of validity of Environmental clearance to 3 years for implementation of proj- ect.)	EIA Notification dated 14 th September 2006	 Approval for extension granted till 21st September 2024 EC Granted: 22nd September 2014 	Yes	Public Consultation took place during the EIA on 10 th Feb, 2014	-

12. Is the entity compliant with the applicable environmental law/ regulations/ guidelines in India; such as the Water (Prevention and Control of Pollution) Act, Air (Prevention and Control of Pollution) Act, Environment protection act and rules thereunder (Y/N). If not, provide details of all such non-compliances, in the following format:

	S.No.	Specify the law / regulation / guidelines which was not com- plied with	Provide details of the non-compli- ance	Any fines / penalties / action taken by regulatory agencies such as pollution control boards or by courts	Corrective action taken, if any	Evidence
--	-------	--	--	--	---------------------------------	----------

The entity is compliant with all applicable environmental laws, regulations, guidelines and provisions of India such as Water (Prevention and Control of Pollution) Act, 1974, Air (Prevention and control of pollution) Act, 1981, the Environment Protection Act, 1986, Hazardous Wastes (Management and Handling Rules, 2003/2008/2016, public liability Insurance act, 1991 along with their amendments and rules.

PRINCIPLE -7 DISCLOSURES

ESSENTIAL INDICATORS

- 1. Affiliations with trade and industry chambers/ associations
 - a. Number of affiliations with trade and industry chambers/ associations.

We are affiliated with two trade and Industry chambers/ associations.

b. List the top 10 trade and industry chambers/ associations (determined based on the total members of such body) the entity is a member of/ affiliated to.

S.No.	Name of the trade and industry chambers/ associations	Reach of trade and industry chambers/ associations (State/National)	Evidence, if available
	PHD Chamber of Commerce	National	https://www.globusspirits.com/documents/AR_2021_Final_Sigle_page_view.pdf
	All India Distillery Association	National	https://www.globusspirits.com/documents/AR_2021_Final_Sigle_page_view.pdf

2. Provide details of corrective action taken or underway on any issues related to anti-competitive conduct by the entity, based on adverse orders from regulatory authorities

S.No.	Name of Authority	Brief of the case	Corrective action taken	Evidence, if available
NA	NA	NA	NA	NA

PRINCIPLE - 8 DISCLOSURES

ESSENTIAL INDICATORS

1. Details of Social Impact Assessments (SIA) of projects undertaken by the entity based on applicable laws, in the current financial year.

S.No.	Name and brief details of project	SIA Notification No.	Date of notifi- cation	Whether conducted by independent external agency (Yes / No)	Results communicat- ed in public domain (Yes / No)	Relevant Web-link
-	-	-	-	-	-	-

2. Provide information on project(s) for which ongoing Rehabilitation and Resettlement (R&R) is being undertaken by your entity, in the following format:

S.No.	Name of project for which R&R is ongoing	State	District	No. of Project Affected Families (PAFs)	% Of PAFs covered by R&R	Amounts paid to PAFs in the FY (In INR)	Evidence, if available
NA	NA	NA	NA	NA	NA	NA	NA

3. Describe the mechanisms to receive and redress grievances of the community.

Community complaints are recorded and resolved through complaint forum, community is made aware of policies and procedures through our website www. globusspirits.com.

Discussions with community are also held where concerns of community are heard. Several CSR Activities of supporting nearby villages and community also leads to understanding of their concerns and grievances. A proper cell dedicated to resolve complaints by local community is in process of being proposed and planned.

4. Percentage of input material (inputs to total inputs by value) sourced from suppliers:

S.No.	Producer category	Current Financial Year	Previous Financial Year	Evidence
	Directly sourced from MSMEs/ small producers	3.53%	0.98%	Financial records
	Sourced directly from within the district and neighbouring districts	Not available	Not available	Financial records

PRINCIPLE - 9 DISCLOSURES

ESSENTIAL INDICATORS

- 1. Describe the mechanisms in place to receive and respond to consumer complaints and feedback.
- 2. Turnover of products and/ services as a percentage of turnover from all products/service that carry information about:

S.No.	Parameters	As a percentage to total turnover	Evidence
1.	Environmental and social parameters relevant to the product	All our products contain general information, appropriate warnings with respect to environmental and social parameters relevant to the products; safe and responsible	Product information is available on the product.
2.	Safe and responsible usage	usage and safe disposal of the product container.	Product specifications and material safety sheets are available on our website: www.globusspirits.com
3.	Recycling and/or safe disposal	General Information:	
		Branding	
		• MRP	
		Manufacturing unit address	
		Reg. office address	
		FSSAI License number	
		Customer care phone number and Mail ID	
		Ingredients	
		Quantity and strength declarations	
		Batch number and date of manufacturing	
		Bar code	
		Excise mandates as per state excise regulation	
		Country of Origin	
		Warnings:	
		"Be safe: Do not drink and drive"	
		"Consumption of liquor is injurious to health"	
		Appropriate warnings for the manufacturing segment are also duly present.	

3. Number of consumer complaints in respect of the following:

S.No.	Complaint category	Current Financial Year		Remarks	Previous Fi	nancial Year	Remarks
		Received during the year	Pending resolution at the end of the year		Received during the year	Pending resolution at the end of the year	
1.	Data-Privacy	Nil	NA	All consumer com- plaints are received	Nil	NA	All consumer com- plaints are received
2.	Advertising			at complaint forum. Process of seq-			at complaint forum. Process of segrega-
3.	Cyber-security			regation of com- plaints on basis of			tion of complaints on
4.	Delivery of essential services		certa ment	certain categories mentioned in SEBI			basis of certain cat- egories mentioned in SEBI BRSR For-
.5.	Restrictive Trade Practices			BRSR Format is in process of being			mat is in process of being planned and
6.	Unfair Trade Practices			planned and imple- mented.			implemented.
7.	Other						

Consumer complaint cells are available and in place to receive and respond to consumer complaints and feedback.

4. Details of instances of product recalls on account of safety issues:

S.No.	Category for recalls	Number	Reasons for recall	Evidence
	Voluntary Recalls	Nil	Nil	Nil
	Forced Recalls	Nil	Nil	Nil

5. Does the entity have a framework/ policy on cyber security and risks related to data privacy? (Yes/No) If available, provide a web-link of the policy.

Yes, policy on cyber security and framework for risks related to data privacy are covered under our IT Policy.

6. Provide details of any corrective actions taken or underway on issues relating to advertising, and delivery of essential services; cyber security and data privacy of customers; re-occurrence of instances of product recalls; penalty / action taken by regulatory authorities on safety of products / services:

Nil

-----End of Report-----

Independent Auditor's Report Report on the Financial Statements

To The Members of Globus Spirits Limited **Report on the Audit of the Financial Statements**

Opinion

We have audited the accompanying financial statements of Globus Spirits Limited ("the Company"), which comprise the Balance Sheet as at March 31, 2022, and the Statement of Profit and Loss (including Other Comprehensive Income), the Statement of Cash Flows and the Statement of Changes in Equity for the year then ended, and a summary of significant accounting policies and other explanatory information.

In our opinion and to the best of our information and according to the explanations given to us, the aforesaid financial statements give the information required by the Companies Act, 2013 ("the Act") in the manner so required and give a true and fair view in conformity with the Indian Accounting Standards prescribed under section 133 of the Act read with the Companies (Indian Accounting Standards) Rules, 2015, as amended, ("Ind AS") and other accounting principles generally accepted in India, of the state of affairs of the Company as at March 31, 2022, and its profit, total comprehensive income, its cash flows and the changes in equity for the year ended on that date.

Basis for Opinion

We conducted our audit of the financial statements in accordance with the Standards on Auditing specified under section 143(10) of the Act (SAs). Our responsibilities under those Standards are further described in the Auditor's Responsibility for the Audit of the Financial statements section of our report. We are independent of the Company in accordance with the Code of Ethics issued by the Institute of Chartered Accountants of India (ICAI) together with the ethical requirements that are relevant to our audit of the financial statements under the provisions of the Act and the Rules made thereunder, and we have fulfilled our other ethical responsibilities in accordance with these requirements and the ICAI's Code of Ethics. We believe that the audit evidence obtained by us is sufficient and appropriate to provide a basis for our audit opinion on the financial statements.

Key Audit Matters

Key audit matters are those matters that, in our professional judgment, were of most significance in our audit of the financial statements of the current period. These matters were addressed in the context of our audit of the financial statements as a whole, and in forming our opinion thereon, and we do not provide a separate opinion on these matters. We have determined the matters described below to be the key audit matters to be communicated in our report.

Sr. Key Audit Matter No.	Auditor's Response
Indirect Inproceedings (Renote 1.3(XI) and note 32(a)(iii) and (iv) to the finance statements): The Company H indirect tax matter (Goods and Service Tax and Haryana Va Added Tax) which a subject to ongo proceedings indirect tax authorit and involve use significant judgement by the management in evaluating the like outcome. The amounts involve are significant, and fassessment involve interpretation of late assumptions are significant, and fassessment involve interpretation of late assumptions are significant which are significant and inherently subject to determine the likelihood are or timing cash outflows accordance with find AS. M a n a g e m e n t judgements are significantly affect the recognition liabilities or contingentiability disclosures. In light of the recognition liability disclosures. In light of the and significantly affect the recognition liability disclosures. In light of the and significantly affect the recognition liability disclosures.	 Obtained an understanding of the company's processes for evaluating the indirect tax proceedings. Tested the design, implementation and operating effectiveness of relevant internal controls relating to the management's evaluation of indirect tax matters. Obtained management's evaluation and latest correspondence with the concerned authorities, discussed with company's indirect tax experts and opinion obtained by the management from the company's legal counsel/tax consultants regarding the management's assessment of the expected outcome of the outstanding cases related to indirect tax matters. On a sample basis, tested the completeness and accuracy of the underlying data and assumptions made by management when evaluating the uncertainty of ongoing proceedings. Assessed the independence, competency and objectivity of the management expert involved. We obtained inputs from our indirect tax authorities, regarding the reasonableness of management assumptions and assessment based on prevailing law, past decisions from indirect tax authorities, recent developments and new information as applicable and relevant.

Information Other than the Financial Statements and Auditor's Report Thereon

- The Company's Board of Directors is responsible for the other information. The other information comprises the information included in the Board Report and annexures to the Board Report including Management's Discussion and Analysis, but does not include the financial statements and our auditor's report thereon. The Board Report is expected to be made available to us after the date of this auditor's report.
- Our opinion on the financial statements does not cover the other information and we do not express any form of assurance conclusion thereon.
- In connection with our audit of the financial statements, our responsibility is to read the other information and, in doing so, consider whether the other information is materially inconsistent with the financial statements or our knowledge obtained during the course of our audit or otherwise appears to be materially misstated.
- When we read the Board Report, if we conclude that there is a material misstatement therein, we are required to communicate the matter to those charged with governance as required under SA 720 'The Auditor's responsibilities Relating to Other Information'

Management's Responsibility for the Financial statements

The Company's Board of Directors is responsible for the matters stated in section 134(5) of the Act with respect to the preparation of these financial statements that give a true and fair view of the financial position, financial performance including other comprehensive income, cash flows and changes in equity of the Company in accordance with the Ind AS and other accounting principles generally accepted in India. This responsibility also includes maintenance of adequate accounting records in accordance with the provisions of the Act for safeguarding the assets of the Company and for preventing and detecting frauds and other irregularities; selection and application of appropriate accounting policies; making judgments and estimates that are reasonable and prudent; and design, implementation and maintenance of adequate internal financial controls, that were operating effectively for ensuring the accuracy and completeness of the accounting records, relevant to the preparation and presentation of the financial statement that give a true and fair view and are free from material misstatement, whether due to fraud or error.

In preparing the financial statements, management is responsible for assessing the Company's ability to continue as a going concern, disclosing, as applicable, matters related to going concern and using the going concern basis of accounting unless management either intends to liquidate the Company or to cease operations, or has no realistic alternative but to do so.

Those Board of Directors are also responsible for overseeing the Company's financial reporting process.

Auditor's Responsibility for the Audit of the Financial statements

Our objectives are to obtain reasonable assurance about whether the financial statements as a whole are free from material misstatement, whether due to fraud or error, and to issue an auditor's report that includes our opinion. Reasonable assurance is a high level of assurance, but is not a guarantee that an audit conducted in accordance with SAs will always detect a material misstatement when it exists. Misstatements can arise from fraud or error and are considered material if, individually or in the aggregate, they could reasonably be expected to influence the economic decisions of users taken on the basis of these financial statements.

As part of an audit in accordance with SAs, we exercise professional judgment and maintain professional skepticism throughout the audit. We also:

- Identify and assess the risks of material misstatement of the financial statements, whether due to fraud or error, design and perform audit procedures responsive to those risks, and obtain audit evidence that is sufficient and appropriate to provide a basis for our opinion. The risk of not detecting a material misstatement resulting from fraud is higher than for one resulting from error, as fraud may involve collusion, forgery, intentional omissions, misrepresentations, or the override of internal control.
- Obtain an understanding of internal financial control relevant to the audit in order to design audit procedures that are appropriate in the circumstances. Under section 143(3)(i) of the Act, we are also responsible for expressing our opinion on whether the Company has adequate internal financial controls system in place and the operating effectiveness of such controls.
- Evaluate the appropriateness of accounting policies used and the reasonableness of accounting estimates and related disclosures made by the management.
- Conclude on the appropriateness of management's use of the going concern basis of accounting and, based on the audit evidence obtained, whether a material uncertainty exists related to events or conditions that may cast significant doubt on the Company's ability to continue as a going concern. If we conclude that a material uncertainty exists, we are required to draw attention in our auditor's report to the related disclosures in the financial statements or, if such disclosures are inadequate, to modify our opinion. Our conclusions are based on the audit evidence obtained up to the date of our auditor's report. However, future events or conditions may cause the Company to cease to continue as a going concern.
- Evaluate the overall presentation, structure and content of the financial statements, including the disclosures, and whether the financial statements represent the underlying transactions and events in a manner that achieves fair presentation.

Materiality is the magnitude of misstatements in the financial statements that, individually or in aggregate, makes it probable that the economic decisions of a reasonably knowledgeable user of the financial statements may be influenced. We consider quantitative materiality and qualitative factors in (i) planning the scope of our audit work and in evaluating the results of our work; and (ii) to evaluate the effect of any identified misstatements in the financial statements.

We communicate with those charged with governance regarding, among other matters, the planned scope and timing of the audit and significant audit findings, including any significant deficiencies in internal control that we identify during our audit.

We also provide those charged with governance with a statement that we have complied with relevant ethical requirements regarding independence, and to communicate with them all relationships and other matters that may reasonably be thought to bear on our independence, and where applicable, related safeguards.

From the matters communicated with those charged with governance, we determine those matters that were of most significance in the audit of the financial statements of the current period and are therefore the key audit matters. We describe these matters in our auditor's report unless law or regulation precludes public disclosure about the matter or when, in extremely rare circumstances, we determine that a matter should not be communicated in our report because the adverse consequences of doing so would reasonably be expected to outweigh the public interest benefits of such communication.

Report on Other Legal and Regulatory Requirements

- 1. As required by Section 143(3) of the Act, based on our audit we report that:
 - a) We have sought and obtained all the information and explanations which to the best of our knowledge and belief were necessary for the purposes of our audit.
 - b) In our opinion, proper books of account as required by law have been kept by the Company so far as it appears from our examination of those books.
 - c) The Balance Sheet, the Statement of Profit and Loss including Other Comprehensive Income, the Statement of Cash Flows and Statement of Changes in Equity dealt with by this Report are in agreement with the books of account.
 - d) In our opinion, the aforesaid financial statements comply with the Ind AS specified under Section 133 of the Act.
 - e) On the basis of the written representations received from the directors as on March 31, 2022 taken on record by the Board of Directors, none of the directors is disqualified as on March 31, 2022 from being appointed as a director in terms of Section 164(2) of the Act.

- f) With respect to the adequacy of the internal financial controls over financial reporting of the Company and the operating effectiveness of such controls, refer to our separate Report in "Annexure A". Our report expresses an unmodified opinion on the adequacy and operating effectiveness of the Company's internal financial controls over financial reporting.
- g) With respect to the other matters to be included in the Auditor's Report in accordance with the requirements of section 197(16) of the Act, as amended,

In our opinion and to the best of our information and according to the explanations given to us, the remuneration paid by the Company to its directors during the year is in accordance with the provisions of section 197 of the Act.

- h) With respect to the other matters to be included in the Auditor's Report in accordance with Rule 11 of the Companies (Audit and Auditors) Rules, 2014, as amended in our opinion and to the best of our information and according to the explanations given to us:
 - i. The Company has disclosed the impact of pending litigations on its financial position in its financial statements. Refer note 32 to the financial statements.
 - ii. The Company did not have any long-term contracts including derivative contracts for which there were any material foreseeable losses. Refer note 40(c) to the financial statements.
 - iii. There has been no delay in transferring amounts, required to be transferred, to the Investor Education and Protection Fund by the Company. Refer note 32 to the financial statements.
 - iv. (a) The Management has represented that. to the best of it's knowledge and belief, , no funds have been advanced or loaned or invested (either from borrowed funds or share premium or any other sources or kind of funds) by the Company to or in any other person(s) or entity(ies), including foreign entities ("Intermediaries"), with the understanding, whether recorded in writing or otherwise, that the Intermediary shall, directly or indirectly lend or invest in other persons or entities identified in any manner whatsoever by or on behalf of the Company ("Ultimate Beneficiaries") or provide any quarantee. security or the like on behalf of the Ultimate Beneficiaries.

- (b) The Management has represented, that, to the best of it's knowledge and belief, no funds have been received by the Company from any person(s) or entity(ies), including foreign entities ("Funding Parties"), with the understanding, whether recorded in writing or otherwise, that the Company shall, directly or indirectly, lend or invest in other persons or entities identified in any manner whatsoever by or on behalf of the Funding Party ("Ultimate Beneficiaries") or provide any guarantee, security or the like on behalf of the Ultimate Beneficiaries.
- (c) Based on the audit procedures that have been considered reasonable and appropriate in the circumstances, nothing has come to our notice that has caused us to believe that the representations under sub-clause (i) and (ii) of Rule 11(e), as provided under (a) and (b) above, contain any material misstatement.
- v. The final dividend proposed in the previous year, declared and paid by the Company during the year is in accordance with section 123 of the Act, as applicable.

As stated in note 48 to the financial statements, the Board of Directors of the Company have proposed final dividend for the year which is subject to the approval of the members at the ensuing Annual General Meeting. The amount of dividend proposed is in accordance with section 123 of the Act, as applicable.

 As required by the Companies (Auditor's Report) Order, 2020 ("the Order") issued by the Central Government in terms of Section 143(11) of the Act, we give in "Annexure B" a statement on the matters specified in paragraphs 3 and 4 of the Order.

> For **Deloitte Haskins & Sells** Chartered Accountants (Firm's Registration No. 015125N)

Rajesh Kumar Agarwal

(Partner) (Membership No. 105546) UDIN: 22105546AJMCJQ2535

Place: Gurugram Date: May 24, 2022

ANNEXURE "A" TO THE INDEPENDENT AUDITOR'S REPORT

(Referred to in paragraph 1(f) under 'Report on Other Legal and Regulatory Requirements' of our report of even date)

Report on the Internal Financial Controls Over Financial Reporting under Clause (i) of Sub-section 3 of Section 143 of the Companies Act, 2013 ("the Act")

We have audited the internal financial controls over financial reporting of Globus Spirits Limited ("the Company") as of March 31, 2022 in conjunction with our audit of the Ind AS financial statements of the Company for the year ended on that date.

Management's Responsibility for Internal Financial Controls

The Company's management is responsible for establishing and maintaining internal financial controls based on the internal control over financial reporting criteria established by the Company considering the essential components of internal control stated in the Guidance Note on Audit of Internal Financial Controls Over Financial Reporting issued by the Institute of Chartered Accountants of India. These responsibilities include the design, implementation and maintenance of adequate internal financial controls that were operating effectively for ensuring the orderly and efficient conduct of its business, including adherence to respective company's policies, the safeguarding of its assets, the prevention and detection of frauds and errors, the accuracy and completeness of the accounting records, and the timely preparation of reliable financial information, as required under the Companies Act, 2013.

Auditor's Responsibility

Our responsibility is to express an opinion on the internal financial controls over financial reporting of the Company based on our audit. We conducted our audit in accordance with the Guidance Note on Audit of Internal Financial Controls Over Financial Reporting (the "Guidance Note") issued by the Institute of Chartered Accountants of India and the Standards on Auditing prescribed under Section 143(10) of the Companies Act, 2013, to the extent applicable to an audit of internal financial controls. Those Standards and the Guidance Note require that we comply with ethical requirements and plan and perform the audit to obtain reasonable assurance about whether adequate internal financial controls over financial reporting was established and maintained and if such controls operated effectively in all material respects.

Our audit involves performing procedures to obtain audit evidence about the adequacy of the internal financial controls system over financial reporting and their operating effectiveness. Our audit of internal financial controls over financial reporting included obtaining an understanding of internal financial controls over financial reporting, assessing the risk that a material weakness exists, and testing and evaluating the design and operating effectiveness of internal control based on the assessed risk. The procedures selected depend on the auditor's judgement, including the assessment of the risks of material misstatement of the financial statements, whether due to fraud or error.

We believe that the audit evidence we have obtained is sufficient and appropriate to provide a basis for our audit opinion on the Company's internal financial controls system over financial reporting.

Meaning of Internal Financial Controls Over Financial Reporting

A company's internal financial control over financial reporting is a process designed to provide reasonable assurance regarding the reliability of financial reporting and the preparation of financial statements for external purposes in accordance with generally accepted accounting principles. A company's internal financial control over financial reporting includes those policies and procedures that (1) pertain to the maintenance of records that, in reasonable detail, accurately and fairly reflect the transactions and dispositions of the assets of the company: (2) provide reasonable assurance that transactions are recorded as necessary to permit preparation of financial statements in accordance with generally accepted accounting principles, and that receipts and expenditures of the company are being made only in accordance with authorisations of management and directors of the company; and (3) provide reasonable assurance regarding prevention or timely detection of unauthorised acquisition, use, or disposition of the company's assets that could have a material effect on the financial statements.

Inherent Limitations of Internal Financial Controls Over Financial Reporting

Because of the inherent limitations of internal financial controls over financial reporting, including the possibility of collusion or improper management override of controls, material misstatements due to error or fraud may occur and not be detected. Also, projections of any evaluation of the internal financial controls over financial reporting to future periods are subject to the risk that the internal financial control over financial reporting may become inadequate because of changes in conditions, or that the degree of compliance with the policies or procedures may deteriorate.

Opinion

In our opinion, to the best of our information and according to the explanations given to us, the Company has maintained, in all material respects, an adequate internal financial controls over financial reporting and such internal financial controls over financial reporting were operating effectively as of March 31, 2022, based on the criteria for internal financial control over financial reporting criteria established by the Company considering the essential components of internal control stated in the Guidance Note on Audit of Internal Financial Controls Over Financial Reporting issued by the Institute of Chartered Accountants of India.

For Deloitte Haskins & Sells

Chartered Accountants (Firm's Registration No. 015125N)

Rajesh Kumar Agarwal

(Partner) (Membership No. 105546) UDIN: 22105546AJMCJQ2535

Place: Gurugram Date: May 24, 2022

ANNEXURE B TO THE INDEPENDENT AUDITOR'S REPORT

(Referred to in paragraph 2 under 'Report on Other Legal and Regulatory Requirements' section of our report of even date)

In terms of the information and explanations sought by us and given by the Company and the books of account and records examined by us in the normal course of audit and to the best of our knowledge and belief, we state that:

 (i) (a) The Company has maintained proper records showing full particulars, including quantitative details and situation of Property, Plant and Equipment, (Capital work-in-progress and relevant details of right-of-use assets).

The Company has maintained proper records showing full particulars of intangible assets.

(b) The Property, Plant and Equipment, capital work-in-progress and right-of-use assets were physically verified during the year by the Management which, in our opinion, provides for physical verification at reasonable intervals.

No material discrepancies were noticed on such verification.

(iii)

- (c) Based on the examination of the registered sale deed and Memorandum of Entry provided to us, we report that, the title deeds of all the immovable properties of land and self constructed buildings (other than properties where the Company is the lessee and the lease agreements are duly executed in favour of the Company) disclosed in the financial statements included in property, plant and equipment, are held in the name of the Company as at the balance sheet date. Immovable properties of land and buildings whose title deeds have been pledged as security for loans are held in the name of the Company based on the confirmations received by us from lenders.
- (d) The Company has not revalued any of its property, plant and equipment (including Right of Use assets) and intangible assets during the year.
- (e) No proceedings have been initiated during the year or are pending against the Company as at March 31, 2022 for holding any benami property under the Benami Transactions (Prohibition) Act, 1988 (as amended in 2016) and rules made thereunder.
- (ii) (a) The inventories except for (goods-in-transit and stocks held with third parties), were physically verified during the year by the Management at reasonable intervals. In our opinion and based on information and explanations given to us, the coverage and procedure of such verification by

the Management is appropriate having regard to the size of the Company and the nature of its operations. No discrepancies of 10% or more in the aggregate for each class of inventories were noticed on such physical verification of inventories/alternate procedures performed, when compared with the books of account.

- (b) According to the information and explanations given to us, the Company has been sanctioned working capital limits in excess of Rs. 5 crores, in aggregate, at points of time during the year, from banks or financial institutions on the basis of security of current assets. In our opinion and according to the information and explanations given to us, the quarterly returns or statements comprising (stock statements, book debt statements) filed by the Company with such banks or financial institutions are in agreement with the unaudited books of account of the Company of the respective quarters and no material discrepancies have been observed.
- (a) The Company has not made any investments in, provided any guarantee or security and granted any loans or advances in the nature of loans, secured or unsecured, to companies, firms, Limited Liability Partnerships or any other parties other than the loans to employees during the year.

Par	ticulars	Loans
A.	Aggregate amount granted / provided during the year to employees	₹ 3.46 Lacs
В.	Balance outstanding as at balance sheet date in respect of above cases	₹ 2.74 Lacs

The Company has not provided any guarantee or security to any other entity during the year.

- (b) The terms and conditions of the grant of all the above-mentioned loans and advances in the nature of loans provided, during the year are, in our opinion, prima facie, not prejudicial to the Company's interest.
- (c) In respect of loans granted or advances in the nature of loans provided by the Company, the schedule of repayment of principal and payment of interest has been stipulated and the repayments of principal amounts and receipts of interest are regular as per stipulation.
- (d) According to information and explanations given to us and based on the audit procedures performed, in respect of loans granted and advances in the nature of loans provided by the

Company, there is no overdue amount remaining outstanding as at the balance sheet date.

- (e) No loan or advance in the nature of loan granted by the Company which has fallen due during the year, has been renewed or extended or fresh loans granted to settle the overdues of existing loans given to the same parties.
- (f) According to information and explanations given to us and based on the audit procedures performed, the Company has not granted any loans or advances in the nature of loans either repayable on demand or without specifying any terms or period of repayment during the year. Hence, reporting under clause (iii)(f) is not applicable.
- (iv) According to information and explanation given to us, the Company has not granted any loans, made investments or provided guarantees or securities that are covered under the provisions of sections 185 or 186 of the Companies Act, 2013, and hence reporting under clause (iv) of the Order is not applicable.
- (v) The Company has not accepted any deposit or amounts which are deemed to be deposits. Hence, reporting under clause (v) of the Order is not applicable.
- (vi) The maintenance of cost records has been specified by the Central Government under section 148(1) of the Companies Act, 2013. We have broadly reviewed the cost records maintained by the Company pursuant to the Companies (Cost Records and Audit) Rules, 2014, as amended prescribed by the Central Government under sub-section (1) of Section 148 of the Companies Act, 2013, and are of the opinion that, *prima facie*, the prescribed cost records have been made and maintained. We have, however, not made a detailed examination of the cost records with a view to determine whether they are accurate or complete.

(vii)

(a) Undisputed statutory dues, including Goods and Services Tax, Provident Fund, Employees' State Insurance, Income-tax, duty of Custom, duty of Excise, Value Added Tax, Central Sales Tax and cess and other material statutory dues applicable to the Company have generally been regularly deposited by it with the appropriate authorities though there has been a delay in respect of remittance of Goods and Services Tax, Provident Fund, Employees' State Insurance, Value Added Tax and Central Sales Tax dues.

There were no undisputed amounts payable in respect of Goods and Services Tax, Provident Fund, Income-tax, Sales tax, duty of Custom, duty of Excise, Value Added Tax, cess and other material statutory dues in arrears as at March 31, 2022 for a period of more than six months from the date they became payable.

(b) Details of statutory dues referred to in sub-clause (a) above which have not been deposited as on March 31, 2022 on account of disputes are given below:

(₹	in	Lacs)

Name of statute	Nature of Dues	Amount due*	Amount unpaid*	Period to Which the Amount Relates	Forum where dispute is pending
Excise Laws	Excise Duty	169.69	169.69	FY 1995-96, 2004-10	High Court of Rajasthan and High Court of Punjab and Haryana
		11.11	11.11	FY 1996- 97	Appellate authority up to commissioner's level
Sales Tax Laws	Sales Tax	324.68	324.68	FY 2004-06, 2007-08, 2009-10	Supreme Court
		1,084.01	1,084.01	FY 2010-17	Haryana Tax Tribunal
		2.43	2.43	FY 2017-18	Appellate authority up to commissioner's level
		75.10	75.10	FY 2018-19	Appellate authority up to commissioner's level
Goods and Services Tax Laws	Goods and Services Tax	7.50	7.50	FY 2017-18	Appellate authority up to commissioner's level
Service Tax Laws	Service Tax	107.97	107.97	FY 2013- 2017	Appellate authority up to commissioner's level
Income Tax Laws	Income Tax	196.61	196.61	AY 2017-18	Appellate authority up to commissioner's level

*Amount as per demand orders including interest and penalty wherever indicated in the Order.

There were no dues of Customs Duty which have not been deposited as at March 31, 2022 on account of disputes.

- (viii) There were no transactions relating to previously unrecorded income that were surrendered or disclosed as income in the tax assessments under the Income Tax Act, 1961 (43 of 1961) during the year.
- (ix) (a) The Company has not defaulted in the repayment of loans or other borrowings or in the payment of interest thereon to any lender during the year.
 - (b) The Company has not been declared willful defaulter by any bank or financial institution or government or any government authority.

- To the best of our knowledge and belief, in our (C) opinion, term loans availed by the Company were, applied by the Company during the year for the purposes for which the loans were obtained.
- (d) On an overall examination of the financial statements of the Company, the funds raised on short term basis have not been utilised for long term purposes.
- The Company did not have any subsidiary or associate or joint venture during the year and hence, reporting under clause (ix)(e) of the Order is not applicable.
- (f) The company has not raised loans during the year on the pledge of securities held in its subsidiaries, joint ventures or associate companies.
- The Company has not raised moneys by way of (X) (a) initial public offer (including debt instruments) during the year and hence reporting under clause (x)(a) of the Order is not applicable.
 - During the year the Company has not made any (b) preferential allotment or private placement of shares or convertible debentures (fully or partly or optionally) and hence reporting under clause (x)(b) of the Order is not applicable to the Company.
- (a) To the best of our knowledge, no fraud by the (xi) Company and no material fraud on the Company by its officers or employees has been noticed or reported during the year.
 - To the best of our knowledge, no report under sub-(b) section (12) of section 143 of the Companies Act has been filed in Form ADT-4 as prescribed under rule 13 of Companies (Audit and Auditors) Rules, 2014 with the Central Government, during the year and up to the date of this report.
 - (C) As represented to us by the Management, there were no whistle blower complaints received by the Company during the year and up to the date of this report.
- The Company is not a Nidhi Company and hence (xii) reporting under clause (xii) of the Order is not applicable.
- In our opinion, the Company is in compliance with (xiii) Section 177 and 188 of the Companies Act, where applicable, for all transactions with the related parties and the details of related party transactions have been disclosed in the financial statements etc. as required by the applicable accounting standards.
- (a) In our opinion the Company has an adequate (xiv) internal audit system commensurate with the size and the nature of its business.
 - We have considered, the internal audit reports (b) issued to the Company during the year April, 2021 to March, 2022 for the period under audit.

- In our opinion and according to the information and (xv) explanations given to us, during the year the Company has not entered into any non-cash transactions with its directors or directors of its holding, subsidiary or persons connected with them and hence provisions of section 192 of the Companies Act, 2013 are not applicable.
- The Company is not required to be registered under (xvi) section 45-IA of the Reserve Bank of India Act, 1934. Hence, reporting under clause (xvi)(a), (b), (c) and (d) of the Order is not applicable.
- (xvii) The Company has not incurred cash losses during the financial year covered by our audit and the immediately preceding financial year.
- (xviii) There has been no resignation of the statutory auditors of the Company during the year.
- On the basis of the financial ratios, ageing and expected (xix) dates of realization of financial assets and payment of financial liabilities, other information accompanying the financial statements and our knowledge of the Board of Directors and Management plans and based on our examination of the evidence supporting the assumptions, nothing has come to our attention, which causes us to believe that any material uncertainty exists as on the date of the audit report indicating that Company is not capable of meeting its liabilities existing at the date of balance sheet as and when they fall due within a period of one year from the balance sheet date. We, however, state that this is not an assurance as to the future viability of the Company. We further state that our reporting is based on the facts up to the date of the audit report and we neither give any guarantee nor any assurance that all liabilities falling due within a period of one year from the balance sheet date, will get discharged by the Company as and when they fall due.
- The Company has fully spent the required amount (XX)towards Corporate Social Responsibility (CSR) and there are no unspent CSR amount for the year requiring a transfer to a Fund specified in Schedule VII to the Companies Act or special account in compliance with the provision of sub-section (6) of section 135 of the said Act. Accordingly, reporting under clause (xx) of the Order is not applicable for the year.

For Deloitte Haskins & Sells

Chartered Accountants (Firm's Registration No. 015125N)

Rajesh Kumar Agarwal

(Partner) (Membership No. 105546) UDIN: 22105546AJMCJQ2535

Place: Gurugram Date: May 24, 2022

Globus Spirits Limited

Balance Sheet as at March 31, 2022 All amounts are in ₹ Lacs, unless otherwise stated

Particulars

ASSETS

I.

Non - current assets

- Property, plant and equipment (b) Capital work-in-progress
- Right to use of assets (C)
- Intangible assets (d)
- Financial assets (e)
- Investments
- (ii) Other financial assets
- Income tax assets (net) (f)
- Other non current assets

2 Current assets

- Inventories
- Financial assets (b)
 - Trade receivables
 - Cash and cash equivalents
 - (iii) Bank balances other than (ii) above
 - Loans Others financial assets
- (c) Other current assets

EQUITY AND LIABILITIES

Equity

- Equity share capital Share suspense account (b)
- Other equity (C)

2 Liabilities

- Non current liabilities
- (a) Financial liabilities
- Borrowings
- Lease liabilities
- (b) Provisions
- Deferred tax liabilites (net)
- Other non current liabilities

3 Current liabilities

- Financial liabilities
- Borrowings Lease liabilities
- (iiii) Trade payables
- -Total Outstanding dues of Micro Enterprises and Small Enterpr -Total Outstanding dues to creditors other than. Micro Enterpris
- Other financial liabilities
- (b) Other current liabilities
- (c) Provisions
- Current tax liabilities (net) (d)

То

Total r

TOTAL EQUI

See accompanying notes to the financial statements In terms of our report attached.

For Deloitte Haskins & Sells Chartered Accountants Firm's Registration Number - 015125N

Rajesh Kumar Agarwal Partner Membership No. 105546

Place · New Delhi Date : May 24, 2022

Ajay K. Swarup Managing Director DIN-00035194 Nilanian Sarkar Chief Financial Officer

	Note	As at March 31, 2022	As at March 31, 2021
	2(a) 2(b) 3 4	64,909.86 9,800.32 1,995.84 58.55	55,602.13 4,831.04 2,211.42 40.86
	5 7 8 9	0.30 2,737.26 102.19 5,342.05	0.30 1,749.10 102.19 4,377.25
Total non-current assets		84,946.37	68,914.29
	10	10,848.89	10,214.74
	11 12 (a) 12 (b) 6 7 9	11,804.84 2,561.86 5,050.33 2.74 602.83 7,834.79	8,790.90 4,815.55 1,130.23 2.03 373.64 5,059.47
Total current assets		38,706.28	30,386.56
TOTAL ASSETS		123,652.65	99,300.85
	13 13 13	2,880.28 - 74,350.31 77,230.59	2,879.93 0.35 56,186.89 59,067.17
	14 (a) 15 16 17 18	10,894.97 424.01 328.44 8,873.98 250.79	10,670.60 565.97 300.82 4,937.64 204.01
otal non-current liabilities		20,772.19	16,679.04
Interprises	14(b) 15 19	6,503.76 207.86 852.18	7,213.33 252.27 131.85
terprises and Small Enterprises	20 18 16 21	12,973.57 1,260.56 2,942.56 673.88 235.50	11,742.53 227.39 3,214.24 677.07 95.96
Total current liabilities		25,649.87	23,554.64
Total liabilities		46,422.06	40,233.68
EQUITY AND LIABILITIES		123,652.65	99,300.85

For and on behalf of the Board of Directors

Shekhar Swarup Joint Managing Director DIN-00445241

Santosh Kumar Pattanayak **Company Secretary** ACS-18721

Bhaskar Roy Executive Director DIN-02805627

Place · New Delhi Date : May 24, 2022

Statement of Profit and Loss for the year ended March 31, 2022 All amounts are in ₹ Lacs, unless otherwise stated

	Particulars	Note	For the year ended March 31, 2022	For the year ended March 31, 2021
I	Revenue from operations	22	234,383.64	167,212.83
II	Other income		662.52	656.18
ш	Total income (I + II)		235,046.16	167,869.01
IV	Expenses:			
	(a) Cost of materials consumed	24	83,020.24	64,493.81
	(b) Changes in inventories of finished goods	25	818.28	822.45
	(c) Excise duty on sale of goods	26	76,467.12	44,136.22
	(d) Employee benefits expenses	27	5,007.94	3,842.39
	(e) Finance costs	28	1,143.32	1,882.83
	(f) Depreciation and amortisation expenses	29	4,256.07	4,065.67
	(g) Other expenses	30	36,209.16	28,397.19
	Total expenses (IV)		206,922.13	147,640.56
.,				00.000.45
v	Profit before tax (III - IV)		28,124.03	20,228.45
VI	Tax expenses:			
	(a) Current tax	31 (a)	5,469.75	3,528.70
	(b) Deferred tax	31 (b)	3,928.85	2,300.33
			9,398.60	5,829.03
VII	Profit for the year (V-VI)		18,725.43	14,399.42
VIII	Other comprehensive income (OCI)			
		01 (-)	01.45	9.89
	 (i) Items that will not be reclassified to profit or loss (ii) Income tax relating to items that will not be reclassified to profit or loss 	31 (c)	21.45	
	(ii) Income tax relating to items that will not be reclassified to profit or loss	31 (c)	(7.49)	(3.45)
	Other comprehensive income		13.96	6.44
IX	Total comprehensive income for the year (VII+VIII)		18,739.39	14,405.86
			, .	
Х	Earnings per share (of Rs. 10 each):	35		
	Basic		65.01	50.00
	Diluted		65.01	50.00

See accompanying notes to the financial statements In terms of our report attached.

For Deloitte Haskins & Sells Chartered Accountants Firm's Registration Number - 015125N

Rajesh Kumar Agarwal Partner Membership No. 105546

Place : New Delhi Date : May 24, 2022

For and on behalf of the Board of Directors

Ajay K. Swarup

DIN-00035194

Nilanjan Sarkar

Place : New Delhi

Date : May 24, 2022

Chief Financial Officer

Managing Director

Shekhar Swarup Joint Managing Director DIN-00445241

Santosh Kumar Pattanayak **Company Secretary** ACS-18721

Bhaskar Roy **Executive Director** DIN-02805627

Globus Spirits Limited

Statement of Cash Flow for the year ended March 31, 2022 All amounts are in ₹ Lacs, unless otherwise stated

Particulars

Cash flow from operating activities Α.

Profit for the yea Adjustments for

- Income tax expense recognised in statement of profit and loss
- Depreciation and amortisation expenses
- Finance costs Interest income
- Liabilities written back
- Foreign exchange gains
- Credit impaired trade and other receivables, loans and advances written off Loss allowance on credit impaired trade receivables and advances Gain on disposal of property, plant and equipments
- Loss on accounts of non moving/slow moving inventories

Operating profit before working capital changes

Movement in working capital (Increase)/decrease in inventories (Increase) in trade receivables (Increase) in other assets Increase in trade payables (Decrease)/increase in other liabilities and provisions

Cash generated from operations

Income taxes paid

Net cash flow from operating activities (A)

B. Cash flow from investing activities

Payment for property, plant and equipments Proceeds from disposal of property, plant and equipments Payment for bank deposits and margin money Interest received

Net cash (used) in investing activities (B)

C. Cash flow from financing activities

Proceeds from borrowings Repayment of borrowings Movement in working capital utilization Lease liabilities against right to use of assets created Repayment of lease liabilities Interest and other borrowing cost paid Dividend Paid

Net cash (used) in financing activities (C)

Net increase / (decrease) in Cash and cash equivalents (A+B+C) Cash and cash equivalents at the beginning of the year Cash and cash equivalents at the end of the year

Reconciliation of cash and cash equivalents:

Cash in hand Balances with banks (i) In current accounts (ii) Bank deposits (iii) Others (staff imprest)

Net cash and cash equivalents

Note: Bank deposits held as margin money for bank guarantees and others is included in cash flow from investing activity

See accompanying notes to the financial statements In terms of our report attached.

For Deloitte Haskins & Sells Chartered Accountants Firm's Registration Number - 015125N

Ajay K. Swarup Managing Director DIN-00035194

Nilanjan Sarkar **Chief Financial Officer**

Place : New Delhi Date : May 24, 2022

Membership No. 105546

Partner

Place : New Delhi Date : May 24, 2022

Rajesh Kumar Agarwal

$ \begin{array}{ c c c c c c c c c c c c c c c c c c c$	For the ye March 3		For the year ended March 31, 2021		
$ \begin{array}{ c c c c c c c c c c c c c c c c c c c$		18,725.43		14,399.42	
$\begin{array}{ c c c c c c c c c c c c c c c c c c c$	4,256.07 1,143.32 (452.53) (109.06) (42.73) 30.03		4,065.67 1,882.83 (334.46) (3.79) (28.80) 0.46		
$ \begin{array}{ c c c c c c c c c c c c c c c c c c c$	-	14.212.65	87.02	11.526.78	
$ \begin{array}{c ccccccccccccccccccccccccccccccccccc$					
$\begin{array}{ c c c c c c c c c c c c c c c c c c c$	(3,003.24) (3,980.35) 1,951.37		(5,438.21) (5,625.74) 1,029.26		
(5,049.77) (3,429.18) 21,879.37 14,159.02 (17,307.17) 20.00 (8,923.93) (1,111.37) 370.38 (1,111.37) 238.06 (4,846.43) 370.38 (1,111.37) 238.06 (9,797.24) 12,415.70 11,608.25 (13,774.55) 2,254.60 (9,797.24) 12,415.86) (13,774.55) (13,774.55) (282.41) (1,125.86) (1,849.81) (282.41) (572.41) (2,369.84) (1,493.54) (2,253.69) 2,868.24 (1,493.54)		(6,008.94)		(8,337.98)	
$ \begin{array}{ c c c c c c c c c c c c c c c c c c c$,		,	
20.00 - (4,846.43) (1,111.37) 370.38 (21,763.22) 12,415.70 11,608.25 (15,155.50) (13,774.55) 2,254.60 2,280.75 44.08 811.43 (230.45) (282.41) (1,125.86) (1,849.81) (572.41) (2,369.84) (2,253.69) 2,868.24		21,879.37		14,159.02	
(15,155.50) (13,774.55) 2,254.60 2,280.75 44.08 811.43 (230.45) (282.41) (1,125.86) (1,849.81) (572.41) (2369.84) (2,253.69) 2,868.24	20.00 (4,846.43)	(21,763.22)	- (1,111.37)	(9,797.24)	
(2,253.69) 2,868.24	(15,155.50) 2,254.60 44.08 (230.45) (1,125.86)	(2.250.94)	(13,774.55) 2,280.75 811.43 (282.41) (1,849.81)	(1 402 54)	
		4,815.55		1,947.31	
2,561.86 4,815.55		2,561.86		4,815.55	
0.77 4.18		0.77		4.18	
106.62 180.69 2,436.00 4,627.00 18.47 3.68 2,561.86 4,815.55		2,436.00 18.47		4,627.00 3.68	

For and on behalf of the Board of Directors

Shekhar Swarup Joint Managing Director DIN-00445241

Santosh Kumar Pattanayak **Company Secretary** ACS-18721

Bhaskar Roy Executive Director DIN-02805627

Statement of Changes in Equity for the year ended March 31, 2022

(a) Equity share capital

Balance as at April 01, 2021	Changes in equity	Restated balance	Changes in equity	Balance
	share capital due to	as at	share capital	as at
	prior period errors	March 31, 2021	during the year	March 31, 2022
2,879.93	-	2,879.93	0.35	2,880.28
Balance as at April 01, 2020	Changes in equity	Restated balance	Changes in equity	Balance
	share capital due to	as at	share capital during	as at
	prior period errors	March 31, 2020	the year	March 31, 2021

(b) Share suspense account

Particulars	Amount
Balance as at March 31, 2021	0.35
Equity shares issued during the year	(0.35)
Balance as at March 31, 2022	-

As provided in the Scheme of Amalgamation described in Note 1.3(l) and Note 47, 3,481 number of equity shares have been issued to the equity shareholder of Unibev Limited ("Transferor Company") whose name appears in the register of members on the record date i.e. November 12, 2021, in the swap ratio of 245 equity shares of ₹10 each in Transferee Company for 1,000 equity shares of ₹ 10 each held in the Transferor Company.

In terms of the scheme, the said equity shares which have been issued and alloted by the Transferee Company rank for dividend, voting right and in all respect pari pasu with the existing equity shares of the Transferee Company. Post issue of the said equity shares, the amount has been disclosed under "Equity Share Capital" as at March 31, 2022.

(c) Reserves and surplus

		Reserves a	nd surplus		
Particulars	Securities premium account	General reserve	Capital Reserve	Surplus in Statement of Profit and Loss	Total
Balance as at March 31, 2020	14,894.92	1,415.65	(41.34)	25,799.79	42,069.02
Changes in accounting policy or prior period errors	-	-	-	-	-
Restated balance at the beginning of the current reporting period	-	-	-	-	-
Profit for the year	-	-	-	14,399.43	14,399.43
Dividend Paid	-	-	-	(287.99)	(287.99)
Other comprehensive income for the year, net of income tax	-	-	-	6.45	6.45
Total comprehensive income for the year	-	-	-	14,117.89	14,117.89
Balance as at March 31, 2021	14,894.92	1,415.65	(41.34)	39,917.68	56,186.91
Changes in accounting policy or prior period errors	-	-	-	-	-
Restated balance at the beginning of the current reporting period	-	-	-	-	-
Profit for the year	-	-	-	18,725.43	18,725.43
Dividend Paid	-	-	-	(575.99)	(575.99)
Other comprehensive income for the year, net of income tax	-	-	-	13.96	13.96
Total comprehensive income for the year	-	-	-	18,163.40	18,163.40
Balance as at March 31, 2022	14,894.92	1,415.65	(41.34)	58,081.08	74,350.31

Aiav K. Swarup

DIN-00035194

Managing Director

Place : New Delhi

Date : May 24, 2022

See accompanying notes to the financial statements In terms of our report attached.

For Deloitte Haskins & Sells **Chartered Accountants**

Firm's Registration Number - 015125N

Raiesh Kumar Agarwal Partner Membership No. 105546

Place : New Delhi Date : May 24, 2022 For and on behalf of the Board of Directors

Shekhar Swarup Joint Managing Director DIN-00445241

Bhaskar Boy

Santosh Kumar Pattanayak Company Secretary ACS-18721

Executive Director DIN-02805627

Nilanjan Sarkar Chief Financial Officer

Globus Spirits Limited Notes forming part of the financial statements All amounts are in ₹ Lacs, unless otherwise stated

Note 1 - General information and Significant Accounting Policies

Note 1.1 - General information

Globus Spirits Limited (the Company) is a public Company domiciled in India and incorporated under the provisions of the Companies Act. The registered office of the Company is located at F-0, Ground Floor, The Mira Corporate Suites, Plot No. 1 & 2, Ishwar Nagar, Mathura Road, New Delhi - 110065. The Company is primarily engaged in the business of manufacturing and sale of Indian Made Indian Liquor (IMIL), Indian Made Foreign Liquor (IMFL), Bulk Alcohol, Hand Sanitizer and Franchise Bottling.

Note 1.2 - Statement of compliance

These Ind AS financial statements of the Company have been prepared in accordance with the Indian Accounting Standards (Ind AS) as prescribed under the Companies (Indian Accounting Standards) Rules, 2015.

Note 1.3 - Significant Accounting Policies

I Basis of preparation and presentation

The financial statements have been prepared on accrual basis under the historical cost basis except for certain financial instruments which are measured at fair value at the end of each reporting period.

Fair value is the price that would be received to sell an asset or paid to transfer a liability in an orderly transaction between market participants at the measurement date, regardless of whether that price is directly observable or estimated using another valuation technique. In estimating the fair value of an asset or a liability, the Company takes into account the characteristics of the asset or liability if market participants would take those characteristics into account when pricing the asset or liability at the measurement date. Fair value for measurement and/or disclosure purposes in these financial statements is determined on such a basis, except for leasing transactions that are within the scope of Ind AS 116, and measurements that have some similarities to fair value but are not fair value, such as net realizable value in Ind AS 2 or value in use in Ind AS 36.

In addition, for financial reporting purposes, fair value measurements are categorised into Level 1, 2, or 3 based on the degree to which the inputs to the fair value measurements are observable and the significance of the inputs to the fair value measurement in its entirety, which are described as follows:

Level 1 inputs are quoted prices (unadjusted) in active markets for identical assets or liabilities that the entity can access at the measurement date;

Level 2 inputs are inputs, other than guoted prices included within Level 1, that are observable for the asset or liability, either directly or indirectly; and

Level 3 inputs are unobservable inputs for the asset or liability.

Use of estimates and critical accounting judgments

The preparation of these financial statements in conformity with the recognition and measurement principles of Ind AS requires the management of the Company to make estimates and assumptions that affect the reported balances of assets and liabilities, disclosures relating to contingent liabilities as at the date of the financial statements and the reported amounts of income and expense for the periods presented. Estimates and the underlying assumptions are reviewed on an ongoing basis. Revisions to accounting estimates are recognised in the period in which the estimates are revised and future periods are affected

Key source of estimation of uncertainty at the date of the financial statements, which may cause a material adjustment to the carrying amounts of assets and liabilities within the next financial year, are in respect of useful lives of property, plant and equipment and provision for employee benefits.

Scheme of Amalgamation

The financial statements of the Globus Spirits Limited 'the Company' as at and for the year ended March 31, 2021 were adopted by the Board of Directors on June 14, 2021. Subsequent to the adoption, a Scheme of Amalgamation between the Company and its subsidiary by the name of Unibev Limited became effective w.e.f. the appointed date i.e. April 01, 2019 on approval of National Company Law Tribunal ('NCLT') on September 17, 2021 and filing of order received from NCLT in Form INC-28 with Registrar of Companies (ROC) on October 14. 2021.

Accordingly, amounts for the year ended March 31, 2021 have been prepared by the Management based on the audited special purpose financial statements dated February 11, 2022 after giving effect to the scheme of amalgamation as described in Note 47.

II Revenue recognition

Revenue from contracts with customers

Sale of goods

The Company derives revenue from manufacture and sale of Indian Made Indian Liquor (IMIL), Indian Made Foreign Liquor (IMFL), Bulk alcohol and Franchisee Bottling.

The Company has applied Ind AS 115 'Revenue from contracts with customers' with effect from 1 April 2018, using the retrospective method with restatement of comparative period. Upon application of Ind AS 115, Revenue is recognized upon transfer of control of promised goods to the customers. The point at which control passes is determined by each customer arrangement when there is no unfulfilled obligation that could affect the customer's acceptance of goods.

At contract inception, the company assesses its promise to transfer products or services to a customer to identify separate performance obligations. Where the contracts include multiple performance obligations, the transaction price is allocated to each performance obligation based on the standalone selling prices.

Revenue is measured based on the transaction price i.e. the consideration to which the Company expects to be entitled from a customer, net of returns and allowances, trade discounts and volume rebates. Revenue includes both fixed and variable consideration. Variable consideration arises on the sale of goods as a result of discounts and allowances given and accruals for estimated future returns and rebates. Revenue is not recognised in full until it is highly probable that a significant reversal in the amount of cumulative revenue recognised will not occur. The methodology and assumptions used to estimate rebates and returns are monitored and adjusted regularly in the light of contractual and legal obligations, historical trends and past experience. Once the uncertainty associated with the returns and rebates is resolved, revenue is adjusted accordingly. Revenue includes excise duty but excludes goods and services tax.

Revenue in excess of billing is classified as unbilled revenue while billing in excess of revenue is classified as unearned revenue.

Critical judgements

Judgement is required to determine the transaction price for the contract

Transaction Price: The transaction price could either be a fixed amount of customer consideration or variable consideration with elements such as discounts and incentives. The estimated amount of variable consideration is adjusted in the transaction price only to the extent that it is highly probable that a significant reversal in the amount of cumulative revenue recognized will not occur and is reassessed at the end of each reporting period.

Rendering of services

Revenue from bottling contracts with brand franchise is recognised in the accounting period in which the services are rendered and related costs are incurred in accordance with the agreement between the parties.

Other Operating income

Income from export incentives are recognised on an accrual basis.

Other income

Interest income is recognised using the effective interest rate method. The effective interest rate is the rate that exactly discounts estimated future cash receipts through the expected life of the financial asset to the gross carrying amount of a financial asset. When calculating the effective interest rate, the Company estimates the expected cash flows by considering all the contractual terms of the financial instrument but does not consider the expected credit losses.

III Property, plant and equipment

i. Property, plant and equipment are stated at cost of acquisition or construction less accumulated depreciation and impairment losses, if any. All items of property, plant and equipment have been measured at fair value at the date of transition to Ind-AS. The Company has opted for such fair valuation as deemed cost as at the transition date i. e. April 01, 2016.

Cost is inclusive of inward freight, duties and taxes and incidental expenses related to acquisition or construction. All upgradation / enhancements are charged off as revenue expenditure unless they bring similar significant additional benefits. An item of property, plant and equipment is derecognised upon disposal or when no future economic benefits are expected to arise from the continued use of asset. Any gain or loss arising on the disposal or retirement of an item of property, plant and equipment is determined as the difference between the sales proceeds and the carrying amount of the asset and is recognised in the Statement of Profit and Loss. Depreciation of these assets commences when the assets are ready for their intended use which is generally on commissioning. Items of property, plant and equipment are depreciated in a manner that amortizes the cost (or other amount substituted for cost) of the assets after commissioning, less its residual value, over their useful lives as specified in Schedule II of the Companies Act, 2013 on a straight line basis.

Subsequent costs are included in the assets's carrying amount or recognised as a separate asset, as appropriate, only when it is probable that future economic benefits associated with the item will flow to the company and the cost of the item can be measured reliably. The carrying amount of any component accounted for as a separate asset is derecognised when replaced. All other repairs and maintenance are charged to profit or loss during the reporting period in which they are incurred.

Government Grants related to purchase of property, plant & equipment's are presented in the balance sheet as a deduction from the carrying amount of property ,plant and equipment.

- ii. Machinery spares which can be used only in connection with an item of fixed asset and whose use is expected to be irregular are capitalised and depreciated over the useful life of the principal item of the relevant assets.
- Capital work-in-progress Projects under which tangible fixed assets are not yet ready for their intended use are carried at cost, comprising direct cost, related incidental expenses and attributable interest.

IV Intangible assets :

Intangible assets including those acquired by the Company are initially measured at cost. Following initial recognition, intangible assets are carried at cost less accumulated amortisation and impairment losses, if any.

i. Subsequent expenditure

Subsequent expenditure is capitalised only when it increases the future economic benefits embodied in the specific asset to which it relates. All other expenditure, including expenditure on internally generated goodwill and brands, is recognised in profit or loss as incurred.

ii. Amortisation

Amortisation is calculated to write off the cost of intangible assets less their estimated residual values over their estimated useful economic lives using straight line basis, and is included in depreciation and amortisation in Statement of Profit and Loss.

The estimated useful lives are as follows:

Asset	Useful life
Software- ERP	5 Years

Amortisation method, useful lives and residual values are reviewed at the end of each financial year and adjusted if appropriate.

V A. Depreciation

 Depreciation has been provided on the cost of the assets less their residual values on straight line method on the basis of estimated useful life of the assets as prescribed in Schedule II to the Companies Act, 2013.

Estimated useful lives of the assets is as given below :

Asset	Useful Life
Buildings (including roads)	10-60 years
Plant and machinery	5-25 years
Furniture and fixtures	10 years
Computers and data processing units	3-6 years
Electrical installations and equipment	10 years
Vehicles	8 years
Office equipment	5 years

ii. Depreciable amount for assets is the cost of an asset, or other amount substituted for cost, less its estimated residual value.

B. Impairment

(i) Financial assets

The Company recognizes loss allowances using the expected credit loss for the financial assets which are not measured at fair value through profit or loss. Loss allowance for trade receivables with no significant financing component is measured at an amount equal to lifetime expected credit loss.

(ii) Non - financial assets

Tangible and intangible assets

Property, plant and equipment and intangible assets are tested for impairment whenever events or changes in circumstances indicate that the carrying amount may not be recoverable. If any such indication exists, the recoverable amount (i.e. higher of the fair value less cost of disposal and the value-in-use) is determined on an individual asset basis to determine the extent of the impairment loss (if any). An impairment loss is recognised in the statement of profit or loss. The Company reviews at each reporting date if there is any indication that an asset may be impaired. Non financial assets that suffered an impairment are reviewed for possible reversal of the impairment at the end of each reporting period.

VI Foreign currency transactions

Transactions in foreign currency are recorded on initial recognition at the exchange rate prevailing at the time of transaction.

Monetary items (i.e. trade receivables) denominated in foreign currency are reported using the closing exchange rate on each balance sheet date.

The exchange differences arising on the settlement of monetary items or on reporting these items at rates different from rates at which these were initially recorded / reported in previous financial statements are recognised as income / expense in the period in which they arise.

VII Financial instruments Initial recognition

Financial assets and financial liabilities are initially measured at fair value. Transaction costs that are directly attributable to the acquisition or issue of financial assets and financial liabilities (other than financial assets and financial liabilities at fair value through profit or loss) are added to or deducted from the fair value of financial asset or financial liabilities, as appropriate, on initial recognition.

Subsequent measurement

- i Financial assets carried at amortised cost : A financial asset is subsequently measured at amortised cost if it is held in order to collect contractual cash flows and the contractual terms of the financial asset give rise on specified dates to cash flows that are solely payments of principal and interest on the principal amount outstanding.
- ii Financial assets carried at fair value through other comprehensive income (FVTOCI): A financial asset is subsequently measured at FVTOCI if it is held not only for collection of cash flows arising from payments of principal and interest but also from the sale of such assets. Such assets are subsequently measured at fair value, with unrealised gains and losses arising from changes in the fair value being recognised in other comprehensive income.
- iii Financial assets carried at fair value through profit or loss (FVTPL): A financial asset which is not classified in any of the above categories (at amortised cost or through other comprehensive income) are subsequently measured at fair value through profit or loss.

iv Financial liabilities : Financial liabilities are subsequently measured at amortized cost using the effective interest method. For trade and other payables maturing within one year from the Balance Sheet date, the carrying amounts approximate fair value due to the short maturity of these instruments.

VIII Investments

The Company reviews its carrying value of long term investments in equity instrument which are carried at cost at the end of each reporting period. If the recoverable amount is less than its carrying amount, the impairment loss is accounted for.

IX Inventories

Inventories are valued at the lower of cost (weighted average basis) and the net realisable value after providing for obsolescence and other losses, wherever considered necessary.

Cost includes all charges in bringing the goods to the point of sale, including duties and levies, transit insurance and receiving charges. Finished goods include appropriate proportion of overheads and, where applicable, excise duty.

X Employee benefits

The Company has various schemes of employee benefits such as provident fund, employee state insurance scheme and gratuity fund, which are dealt with as under:

- i The Company's contribution to provident fund and employee state insurance scheme are considered as defined contribution plans and are charged as an expense based on the amount of contribution required to be made and when services are rendered by the employees.
- ii For defined benefit plans in the form of gratuity fund the cost of providing benefits is determined using the Projected Unit Credit method, with actuarial valuations being carried out at each balance sheet date. Actuarial gains and losses are recognised in the Statement of Profit and Loss in the period in which they occur through other comprehensive income.
- iii The undiscounted amount of short-term employee benefits expected to be paid in exchange for the services rendered by employees are recognised during the year when the employees render the service. These benefits include performance incentive which are expected to occur within twelve months after the end of the period in which the employee renders the related service.
- iv The Company uses assumptions to determine current service cost, net interest cost for the period and recognizes in statement of profit or loss as past service cost, gain or loss on settlement, any reduction in a surplus.

The cost of short-term compensated absences is accounted on actual basis.

XI Contingent liabilities and provisions

Contingent liabilities are disclosed after evaluation of the facts and legal aspects of the matter involved, in line with the provisions of Ind AS 37. The Company records a liability for any claims where a potential loss is probable and capable of being estimated and discloses such matters in its financial statements, if material. For potential losses that are considered possible, but not probable, the Company provides disclosures in the financial statements but does not record a liability in its financial statements unless the loss becomes probable.

Provisions are recognised when the Company has a present obligation (legal / constructive) as a result of a past event, for which it is probable that a cash outflow may be required and a reliable estimate can be made of the amount of the obligation. When a provision is measured using the cash flows estimated to settle the present obligation, its carrying amount is the present value of those cash flows (when the effect of the time value of money is material).

XII Leases

The Company as a lessee

From 1 April 2019, leases are recognised as a right-of-use asset and a corresponding liability at the date at which the leased asset is available for use by the Company.

Assets and liabilities arising from a lease are initially measured on a present value basis. Lease liabilities include the net present value of the following lease payments:

- i fixed payments (including in-substance fixed payments), less any lease incentives receivable.
- ii variable lease payment that are based on an index or a rate, initially measured using the index or rate as at the commencement date.
- iii amounts expected to be payable by the Company under residual value guarantees.
- iv the exercise price of a purchase option if the Company is reasonably certain to exercise that option and
- v Payments of penalties for terminating the lease, if the lease term reflects the Company exercising that option

Lease payments to be made under reasonably certain extension options are also included in the measurement of the liability. The lease payments are discounted using the interest rate implicit in the lease. If the rate cannot be readily determined, which is generally the case for leases in the Company, the lessee's incremental borrowing rate is used, being the rate that the individual lessee would have to pay to borrow the funds necessary to obtain an asset of similar value to the right-ofuse asset in a similar economic environment with similar terms, security and conditions.

To determine the incremental borrowing rate, the Company:

i where possible, uses recent third-party financing received by the individual lessee as a starting point, adjusted to reflect changes in financing conditions since third party financing was received

- ii uses a build-up approach that starts with a risk-free interest rate adjusted for credit risk for leases held by the Company, which does not have recent third-party financing, and
- iii makes adjustments specific to the lease, e.g. term, country, currency and security.

The Company is exposed to potential future increases in variable lease payments based on an index or rate, which are not included in the lease liability until they take effect. When adjustments to lease payments based on an index or rate take effect, the lease liability is reassessed and adjusted against the right-of-use asset.

Lease payments are allocated between principal and finance cost. The finance cost is charged to statement of profit or loss over the lease period so as to produce a constant periodic rate of interest on the remaining balance of the liability for each period.

Variable lease payments that depend on sales are recognised in statement of profit or loss in the period in which the condition that triggers those payments occurs.

Right-of-use assets are measured at cost comprising the following:

- i the amount of the initial measurement of lease liability
- ii any lease payments made at or before the commencement date less any lease incentives received
- iii any initial direct costs, and
- iv restoration costs.

Right-of-use assets are generally amortised over the shorter of the asset's useful life and the lease term on a straight-line basis. If the Company is reasonably certain to exercise a purchase option, the right-of-use asset is depreciated over the underlying assets useful life.

Payments associated with short-term leases of equipment and all leases of low-value assets are recognised on a straight-line basis as an expense in profit and loss account. Short term leases are the leases with a lease term of 12 months or less. Low-value assets comprise IT equipments and small items of office furniture.

XIII Earnings per share

Basic earnings / (loss) per share is calculated by dividing the net profit / (loss) for the current year attributable to equity shareholders by the weighted average number of equity shares outstanding during the year. The number of shares used in computing diluted earnings per share comprises the weighted average share considered for calculating basic earnings / (loss) per share, and also the weighted average number of shares, which would have been issued on the conversion of all dilutive potential equity shares.

XIV Income taxes

Provision for current taxation is ascertained on the basis of assessable profits computed in accordance with the provisions of the Income-tax Act, 1961.

Minimum Alternate Tax (MAT) paid in accordance with the tax laws, which gives future economic benefits in the form of adjustment to future income tax liability, is considered as an asset if there is convincing evidence that the Company will pay normal income tax. Accordingly, MAT is recognised as an asset in the Balance Sheet when it is highly probable that future economic benefit associated with it will flow to the Company.

Deferred tax is provided on temporary differences between the tax bases of assets and liabilities and their carrying amounts at the reporting date. Deferred tax is measured using the tax rates and the tax laws enacted or substantively enacted as at the reporting date. Deferred tax assets and liabilities are offset if such items relate to taxes on income levied by the same governing tax laws and the Company has a legally enforceable right for such set off. The carrying amount of deferred tax assets is reviewed at each reporting date and reduced to the extent that it is no longer probable that sufficient taxable profit will be available to allow all or part of the deferred tax asset to be utilised. Unrecognised deferred tax assets are re-assessed at each reporting date and are recognised to the extent that it has become probable that future taxable profits will allow the deferred tax asset to be recovered. Deferred tax relating to items recognised outside statement of profit and loss is recognised outside statement of profit and loss i.e. in other comprehensive income when there is uncertainty over income tax treatments.

The current and deferred tax asset or liability shall be recognized and measured by applying the requirements in Ind AS 12- Income Taxes based on the taxable profit/ (loss), tax base, unused tax losses, unused tax credits and tax rates determined by applying this appendix. Deferred tax assets are recognised only to the extent that it is probable that the temporary differences will reverse in the foreseeable future and taxable profit will be available against which the temporary differences can be utilised.

XV Use of estimates and judgement

The preparation of the financial statements in conformity with recognition and measurement principles of Ind AS requires the Management to make estimates and assumptions considered in the reported amounts of assets and liabilities (including contingent liabilities) and the reported income and expenses during the year. Estimates and underlying assumptions are reviewed on an ongoing basis. Revisions to accounting estimates are recognized in the period in which estimates are revised if the revision affects only that period or in the period of the revision and future periods. The following are the key assumptions concerning the future, and other sources of estimation uncertainty at the end of the reporting period that may have risk of causing a material adjustment to the carrying amounts of assets and liabilities in future are:

i Useful lives and residual value of property, plant and equipment and intangible assets: Useful life and residual value are determined by the management based on a technical evaluation considering nature of asset, past experience, estimated usage of the asset, vendor's advice etc and same is reviewed at each financial year end.

interest subvention

plans.

XVI Operating cycle

Government grants and subsidies are recognised as income over the periods necessary to match them with the costs for which they are intended to compensate, on a systematic basis. Government grants related to purchase of property, plant and equipment's are presented in the balance sheet as a deduction from the carrying amount of property, plant and equipment's.

Deferred tax assets : The Company has reviewed the

carrying amount of deferred tax assets including MAT credit

entitlement at the end of each reporting period and reduced

to the extent that it is no longer probable that sufficient

taxable profits will be available to allow all or part of the asset

Transaction Price - Sale of goods: The transaction price

could either be a fixed amount of customer consideration or

variable consideration with elements such as discounts and

incentives. The estimated amount of variable consideration

is adjusted in the transaction price only to the extent that it

is highly probable that a significant reversal in the amount

of cumulative revenue recognized will not occur and is

benefits: The cost of the defined benefit plans and

other long term employee benefit plans are determined

using actuarial valuations. An actuarial valuation involves making various assumptions that may differ from actual

developments in the future. These include the determination

of the discount rate, future salary increases and mortality

rates. Due to the complexities involved in the valuation

and its long-term nature, a defined benefit obligation

is highly sensitive to changes in these assumptions. All assumptions are reviewed at each reporting date.

The parameter most subject to change is the discount rate.

The management considers the interest rates of government

securities based on expected settlement period of various

Based on the nature of products / activities of the Company and

the normal time between acquisition of assets and their realisation

in cash or cash equivalents, the Company has determined its operating cycle as 12 months for the purpose of classification of

Grants from the government are recognised at their fair value where there is a reasonable assurance that the grant will be received and the company will comply with all attached

its assets and liabilities as current and non-current.

XVII Government grants, subsidies, export incentives and

iv Defined benefit plans/ other long term employee

reassessed at the end of each reporting period.

ii

iii

to be recovered.

The Company is entitled for interest subvention from Government of India, Department of Food and Public Distribution (DFPD) for loans sanctioned vide notification dated January 14, 2021 for the purpose of setting up/ expansion of new/existing grain based distilleries. The Company recognises amount receivable from government as interest subvention when the Company is entitled to receive it. The interest cost is recorded net of interest reimbursement received under the interest subvention scheme.

XVIII Borrowing costs

Borrowing costs directly attributable to the acquisition, construction or production of qualifying assets, which are assets that necessarily take a substantial period of time to get ready for their intended use or sale, are added to the cost of those assets, until such time as the assets are substantially ready for their intended use or sale.

Interest income earned on the temporary investment of surplus funds out of specific borrowings pending their expenditure on qualifying assets are deducted from the borrowing costs eligible for capitalisation. All other borrowing costs are recognised in the Statement of profit or loss in the period in which they are incurred.

XIX Cash and Cash Equivalents

Cash comprises of cash on hand and bank. Cash equivalents are short term balances, highly liquid investments that are readily convertible into known amounts of cash and which are subject to insignificant risk of changes in value.

XX Business Combination:

Ind AS 103 - Business Combinations" Business combinations arising from transfers of interests in entities that are under the common control.

Business combinations involving entities or businesses under common control shall be accounted for using the pooling of interests method. The assets and liabilities acquired are recognised at their carrying amounts. The identity of the reserves is preserved as they appear in the financial statements of the Company in the same form in which they appeared in the financial statements of the acquired entities. The difference, if any, between the consideration and the amount of share capital of the acquired entities is treated as capital reserve/ goodwill. Transaction costs are expensed as they are incurred in respective periods.

Globus Spirits Limited

Notes forming part of the financial statements

All amounts are in ₹ Lacs, unless otherwise stated

Note -2 (a) : Schedule of Property, Plant and Equipments as at March 31, 2022*

Particulars		Gross carry	ying amount			Accumulated	depreciation		Net carryir	ng amount
	As at March 31, 2021	Additions	Disposals / adjustment to assets	As at March 31, 2022	As at March 31, 2021	Depreciation for the year	Eliminated on disposal / adjustment to assets	As at March 31, 2022	As at March 31, 2022	As at March 31, 2021
LAND										
Freehold land	2,907.33	-	-	2,907.33	-	-	-	-	2,907.33	2,907.33
	2,907.33	-	-	2,907.33	-	-	-	-	2,907.33	2,907.33
BUILDINGS										
Factory buildings	10,417.82	288.90	-	10,706.72	1,744.47	369.70	-	2,114.17	8,592.55	8,673.35
	10,417.82	288.90	-	10,706.72	1,744.47	369.70	-	2,114.17	8,592.55	8,673.35
PLANT AND EQUIPMENTS										
Plant and machinery	58,456.32	12,735.00	-	71,191.32	14,891.76	3,519.58	-	18,411.34	52,779.98	43,564.56
Electrical installations and equipments	357.98	64.89	-	422.87	148.82	38.53	-	187.35	235.52	209.16
Computer	77.61	22.97	-	100.58	55.26	13.80	-	69.06	31.52	22.34
	58,891.92	12,822.86	-	71,714.77	15,095.84	3,571.91	-	18,667.75	53,047.02	43,796.06
FURNITURE AND FIXTURES										
Furniture and fixtures	193.94	5.23	-	199.17	103.93	18.48	-	122.41	76.76	90.00
	193.94	5.23	-	199.17	103.93	18.48	-	122.41	76.76	90.00
VEHICLES										
Owned	265.29	158.99	75.21	349.07	161.74	36.34	66.27	131.81	217.26	103.57
Taken under finance lease*	-	-	-	-	-	-	-	-	-	-
	265.29	158.99	75.21	349.07	161.74	36.34	66.27	131.81	217.26	103.57
OFFICE EQUIPMENTS										
Office equipments	127.10	55.43	-	182.53	95.27	18.32	-	113.59	68.94	31.83
	127.10	55.43	-	182.53	95.27	18.32	-	113.59	68.94	31.83
Total	72,803.40	13,331.41	75.21	86,059.59	17,201.25	4,014.75	66.27	21,149.73	64,909.86	55,602.13

*For lien / charge against property, plant and equipments refer note 14

Notes forming part of the financial statements All amounts are in ₹ Lacs, unless otherwise stated

Note 2 (a) [i]- Property, plant and equipments as at March 31, 2021*

Particulars		Gross carr	ying amount			Accumulated	depreciation		Net carrying amount		
	As at March 31, 2020	Additions	Disposals / adjustment of assets	As at March 31, 2021	As at March 31, 2020	Depreciation for the year	Eliminated on disposal / adjustment of assets	As at March 31, 2021	As at March 31, 2021	As at March 31, 2020	
LAND											
Freehold land	2,907.33	-	-	2,907.33	-	-	-	-	2,907.33	2,907.33	
	2,907.33	-	-	2,907.33	-	-	-	-	2,907.33	2,907.33	
BUILDINGS											
Factory buildings	10,268.77	149.05	-	10,417.82	1,379.04	365.43	-	1,744.47	8,673.35	8,889.73	
	10,268.77	149.05	-	10,417.82	1,379.04	365.43	-	1,744.47	8,673.35	8,889.73	
PLANT AND EQUIPMENTS											
Plant and machinery	54,695.57	3,760.75	-	58,456.32	11,614.35	3,277.41	-	14,891.76	43,564.56	43,081.22	
Electrical installations and equipments	357.98	-	-	357.98	112.97	35.85	-	148.82	209.16	245.01	
Computer	63.10	14.51	-	77.61	43.90	11.36	-	55.26	22.34	19.20	
	55,116.65	3,775.27	-	58,891.92	11,771.22	3,324.62	-	15,095.84	43,796.06	43,345.43	
FURNITURE AND FIXTURES											
Furniture and fixtures	167.78	26.16	-	193.94	82.14	21.79	-	103.93	90.01	85.64	
	167.78	26.16	-	193.94	82.14	21.79	-	103.93	90.01	85.64	
VEHICLES											
Owned	265.29	-	-	265.29	128.86	32.88	-	161.74	103.55	136.43	
	265.29	-	-	265.29	128.86	32.88	-	161.74	103.55	136.43	
OFFICE EQUIPMENTS											
Office equipments	125.75	1.35	-	127.10	73.04	22.23	-	95.27	31.83	52.71	
	125.75	1.35	-	127.10	73.04	22.23	-	95.27	31.83	52.71	
Total	68,851.57	3,951.83	_	72,803.40	13,434.30	3,766.95		17,201.25	55,602.13	55,417.27	

*For lien / charge against property, plant and equipments refer note 14

Note 2(b) - Capital work-in-progress

Particulars	As at March 31, 2022	As at March 31, 2021
Capital work-in-progress	9,800.32	4,831.04
Total	9,800.32	4,831.04

(a) Capital work-in-progress ageing as at March 31, 2022 and March 31, 2021

Particulars	Am	Total			
	Less than 1 year	1-2 Years	2-3 Years	More than 3 Years	
Projects in Progress	9,734.20	41.90	17.07	7.15	9,800.32
	4,585.72	162.96	82.36	-	4,831.04
Projects temporarily suspended	-	-	-	-	-
	-	-	-	-	-

Globus Spirits Limited

Notes forming part of the financial statements All amounts are in ₹ Lacs, unless otherwise stated

Particulars	To be completed in							
	Less than 1 year	1-2 Years	2-3 Years	More than 3 Years				
Projects in Progress :								
ENA tank and spent wash tank	42.32	-	-	-				
Godown structure, road and drainage system	23.80	-	-	-				
Projects suspended:	-	-	-	-				
	npared to its original plan, the p	oject wise de	tails of when	the project				
	npared to its original plan, the p	roject wise de To be com		the project				
s expected to be completed is given below as at March 31, 2021	npared to its original plan, the p Less than 1 year			the project More than 3 Years				
For capital work-in progress, whose completion is overdue as con s expected to be completed is given below as at March 31, 2021 Particulars Projects in Progress:	Less than	To be com	pleted in	More than				
s expected to be completed is given below as at March 31, 2021 Particulars	Less than	To be com	pleted in	More than				
s expected to be completed is given below as at March 31, 2021 Particulars Projects in Progress:	Less than 1 year	To be com	pleted in	More than				
s expected to be completed is given below as at March 31, 2021 Particulars Projects in Progress: IMFL bottling hall	Less than 1 year	To be com 1-2 Years	pleted in	More than				

Note 3 - Right to use of Assets as at March 31, 2022

Particulars		Gross Carr	ying amount			Accumulated	amortisation		Net carryir	ng amount
	As at March 31, 2021	Additions/ adjustments of assets	Disposals / adjustment of assets	As at March 31, 2022	As at March 31, 2021	Amortisation for the year	Elimination on disposals / adjustment of assets	As at March 31, 2022	As at March 31, 2022	As at March 31, 2021
Leasehold land	1,331.28	-	-	1,331.28	53.16	18.17	-	71.33	1,259.95	1,278.12
Motor Vehicle	350.80	-	-	350.80	75.44	50.02	-	125.46	225.34	275.36
Other	974.51	67.31	-	1,041.82	316.57	214.70	-	531.27	510.55	657.94
	2,656.59	67.31	-	2,723.90	445.17	282.89	-	728.06	1,995.84	2,211.42

Right to use of Assets as at March 31, 2021

Particulars		Gross Carr	ying amount			Accumulated		Net carryir	ng amount	
	As at March 31, 2020	Additions/ adjustments of assets	Disposals / adjustment of assets		As at March 31, 2020	Amortisation for the year	Elimination on disposals / adjustment of assets	As at March 31, 2021	As at March 31, 2021	As at March 31, 2020
Leasehold land	1,006.47	291.54	-	1,298.01	10.72	13.67	-	24.39	1,273.62	995.75
Motor Vehicle	319.01	56.33	24.54	350.80	39.10	43.03	6.69	75.44	275.36	279.91
Other	315.14	784.33	91.69	1,007.78	116.31	229.03	-	345.34	662.44	198.83
	1,640.62	1,132.20	116.23	2,656.59	166.13	285.72	6.69	445.17	2,211.42	1,474.49

Note 4 - Intangible Assets

articulars		Gross carr	ying amount	nt Accumulat			amortisation		Net carrying amount	
	As at March 31, 2021	Additions/ adjustments of assets	Disposals / adjustment of assets		As at March 31, 2021	Amortisation for the year		As at March 31, 2022	As at March 31, 2022	As at March 31, 2021
Softwares	61.29 61.29	42.33 42.33	-	103.62 103.62	20.43 20.43	24.64 24.64	-	45.07 45.07	58.55 58.55	40.86 40.86

ct

Notes forming part of the financial statements All amounts are in ₹ Lacs, unless otherwise stated

Note 5- Investments

Particulars	As March 3		As March 3 ⁻	
	Quantity (in numbers)	Amount	Quantity (in numbers)	Amount
Investment in equity instruments (valued at cost) (Unquoted)				
(i) India Paryavaran Sahayak Foundation (IPSF) 3,000 shares (as at March 31, 2021: 3,000 Shares) of ₹ 10 each fully paid up	3,000	0.30	3,000	0.30
Total investment in equity instruments		0.30		0.30
Aggregate carrying value of unquoted investments		0.30		0.30
		0.30		0.30

Note: Investments in IPSF (a company incorporated under section 8 of companies Act, 2013) are made with no objective to obtain economic benefits from its activities.

Note 6 - Loans

Particulars	As at March 31, 2022	As at March 31, 2021
Loan to employees		
Unsecured-considered good	2.74	2.03
Total	2.74	2.03

Note 7 - Others financial assets

Particulars	As March 3 ⁻		As at March 31, 2021		
	Non Current	Current	Non Current	Current	
Security Deposits					
Unsecured - considered good	769.62	186.83	662.42	188.49	
Unsecured - considered doubtful	14.00	-	25.49	-	
	783.62	186.83	687.91	188.49	
Less: Provision for doubtful security deposits	(14.00)	-	(25.49)	-	
	769.62	186.83	662.42	188.49	
Bank deposits with more than 12 months maturity	1,775.82	-	902.18	-	
Other bank balances - balance held as margin money against bank guarantees	191.82	45.36	184.49	-	
Interest accrued on deposits	-	267.30	-	185.15	
Interest receivable from banks (Refer Note 28)	-	103.34	-	-	
Total	2,737.26	602.83	1,749.10	373.64	

Note 8 - Income tax assets (net)

Particulars		As at March 31, 2022	As at March 31, 2021
Tax Assets		102.19	102.19
	Total	102.19	102.19

Globus Spirits Limited

Notes forming part of the financial statements All amounts are in ₹ Lacs, unless otherwise stated

Note 9 - Other assets

Particulars	As at March 31, 2022		As at March 31, 2021	
	Non Current	Current	Non Current	Current
Capital advances				
Unsecured, considered good	2,243.71	-	2,273.48	
Unsecured, considered doubtful	44.05	-	11.89	
	2,287.76	-	2,285.37	
Less: Provision for doubtful advances	(44.05)	-	(11.89)	
	2,243.71	-	2,273.48	
Goods and Services Tax deposited under protest (Refer Note 32)	2,741.04	-	1,989.97	
Excise Duty paid under protest	4.59	-	-	
Prepaid expenses	352.71	1,090.69	113.80	683.8
Advances to vendors	-	1,582.77	-	519.0
Less: Provision for doubtful advances to vendors	-	(28.44)	-	(56.4
	-	1,554.33	-	462.6
Amount recoverable from customer	-	125.01	-	125.0
Less : Provision for amount recoverable from customer	-	(125.01)		(125.0
	-	-	-	
Unbilled revenue	-	64.61	-	
Advance to brand franchise	-	-	-	50.0
Balance with government authorities *	-	5,109.14	-	3,862.9
Others	-	16.02	-	
	5,342.05	7,834.79	4,377.25	5,059.4

* includes Excise duty paid in advance, GST receivable and other receivable.

Note 10 - Inventories*

(valued at lower of cost and net realisable value)

Particulars		As at March 31, 2022	As at March 31, 2021
(a) Raw materials		2,219.41	1,272.29
(b) Work in progress		596.09	415.23
(c) Finished goods**		5,351.69	6,169.97
Less: Provision for slow and non moving inventory		(87.02)	(87.02)
(d) Packing material		1,137.62	830.59
(e) Fuel, Chemicals, Stores and spares		1,631.10	1,613.68
	Total	10,848.89	10,214.74

* For parri passu charge against Inventories refer note 14.

** Finished Goods include Stock in transit of ₹ 16.52 Lacs (March 31, 2021 ₹ 29.93 Lacs).

Notes forming part of the financial statements

All amounts are in ₹ Lacs, unless otherwise stated

Note 11 - Trade receivables*

Particulars		As at March 31, 2022	As at March 31, 2021
Undisputed Trade Receivables:			
Considered good		11,804.84	8,790.90
Credit impaired		24.30	28.35
		11,829.14	8,819.25
Less: Loss Allowance		(24.30)	(28.35)
	Total	11,804.84	8,790.90

* For parri passu charge against trade receivables refer note 14.

Trade receivables - Ageing as on March 31, 2022 and March 31, 2021

	Outstanding for following periods from due date of payment						Total
Particulars	Not Due	Less than 6 months	6 months- 1 year	1-2 years	2-3 years	More than 3 years	
i) Undisputed Trade receivables –	10,897.06	183.94	717.30	6.54	-	-	11,804.84
considered good	2,153.34	6,285.22	352.34	-	-	-	8,790.90
(ii) Undisputed Trade Receivables – which	-	-	-	-	-	-	-
have significant increase in credit risk	-	-	-	-	-	-	-
(iii) Undisputed Trade Receivables –	-	-	-	24.30	-	-	24.30
credit impaired	-	-	28.35	-	-	-	28.35
(iv) Disputed Trade Receivables-	-	-	-	-	-	-	-
considered good	-	-	-	-	-	-	-
(v) Disputed Trade Receivables – which	-	-	-	-	-	-	-
have significant increase in credit risk	-	-	-	-	-	-	-
(vi) Disputed Trade Receivables – credit	-	-	-	-	-	-	-
impaired	-	-	-	-	-	-	-
Total	10,897.06	183.94	717.30	30.84	-	-	11,829.14
	2,153.34	6,285.22	380.69	-	-	-	8,819.25
Less: Loss allowance							24.30
							28.35
Total trade receivables							11,804.84
							8,790.90

Note 12 - Cash and cash equivalents

Particulars		As at March 31, 2022	As at March 31, 2021
(a) Cash and cash equivalents			
Cash on hand		0.77	4.18
Balances with banks			
(i) In current accounts		106.62	180.69
(ii) Bank deposits		2,436.00	4,627.00
(iii) Others (staff imprest)		18.47	3.68
	Total (a)	2,561.86	4,815.55
(b) Bank balances other than (a) above			
(i) Unpaid dividend account		4.37	0.79
(ii) Bank deposits		5,045.96	1,129.44
	Total (b)	5,050.33	1,130.23

Globus Spirits Limited

Notes forming part of the financial statements

All amounts are in ₹ Lacs, unless otherwise stated

Note 13 - Equity share capital

(b)

	As at Marc	h 31, 2022	As at March 31, 2021	
Particulars	Number of shares	Amount	Number of shares	Amount
(a) Authorised				
Equity shares of ₹ 10 each with voting rights	35,000,000	3,500.00	35,000,000	3,500.00
Cumulative compulsorily convertible preference shares (CCCPS) of ₹ 140 each	5,100,000	7,140.00	5,100,000	7,140.00
	40,100,000	10,640.00	40,100,000	10,640.00
(b) Issued, subscribed and fully paid up				
Equity shares of ₹ 10 each with voting rights	28,802,749	2,880.28	28,799,268	2,879.93
Total	28,802,749	2,880.28	28,799,268	2,879.93
(c) Share capital suspense account (Refer SOCE)	-	-	3,481	0.35

(a) Changes in equity share capital during the year :

Particulars	As at March	As at March 31, 2022		
	Number of shares	Amount	Number of shares	Amount
Equity shares with voting rights				
Shares outstanding at the beginning of the year	28,799,268	2,879.93	28,799,268	2,879.93
Equity shares issued during the year	3,481	0.35	-	-
Shares outstanding at the end of the year	28,802,749	2,880.28	28,799,268	2,879.93
Shareholder holding more than 5 percent shares :				
Particulars	As at March	As at March 31, 2022 As a		
	No. of shares held	% of holding	No. of shares held	% of holding

Fully paid equity shares with voting rights

Chandbagh Investments Limited Templeton Strategic Emerging Markets Fund IV Ajay Kumar Swarup

(c) Shareholding of promoters and promoters group :

Particulars	As at Marcl	h 31, 2022	As at Marc	h 31, 2021	Change in %
	No. of shares held	% of holding	No. of shares held	% of holding	
Chandbagh Investments Limited	11,219,840	38.95%	11,209,140	38.92%	0.03%
Globus Infosys Private Limited	538,854	1.87%	538,854	1.87%	0.00%
Ram Bagh Facilities Services LLP	237,177	0.82%	52,000	0.18%	0.64%
Ajay Kumar Swarup	1,924,254	6.68%	1,924,254	6.68%	0.00%
Shekhar Kumar Swarup	766,835	2.66%	748,935	2.60%	0.06%
Surabhi Bishnoi & Ajay Kumar Swarup (Trustees representing on behalf of M/s Surabhi Family Trust)	-	0.00%	1,426,860	4.95%	(4.95%)
Anoop Bishnoi	-	0.00%	192,960	0.67%	(0.67%)
Radika Swarup	4,400	0.02%	-	0.00%	0.02%
Bhupendra Kumar Bishnoi	90	0.00%	90	0.00%	0.00%
Roshni Bishnoi	90	0.00%	90	0.00%	0.00%
Late. Madhav Kumar Swarup	60	0.00%	60	0.00%	0.00%
Madhavi Swarup	60	0.00%	60	0.00%	0.00%
Late. Saroj Rani Swarup	60	0.00%	60	0.00%	0.00%

Rights, preferences and restrictions on equity shares:

The Company has one class of equity shares having a par value of ₹ 10 each. Each shareholder is eligible for one vote per share held and carry a right to dividend. The dividend proposed by the Board of Directors is subject to the approval of the shareholders in the ensuing Annual General Meeting, except in case of interim dividend. In the event of liquidation, the equity shareholders are eligible to receive the remaining assets of the Company, in proportion to their shareholding.

Other Equity (d)

Particulars	As at March 31, 2022	As at March 31, 2021
Securities Premium	14,894.92	14,894.92
General Reserve	1,415.65	1,415.65
Capital Reserve	(41.34)	(41.34)
Retained Earnings	58,067.12	39,911.24
Other Comprehensive Income	13.96	6.44
Total	74,350.31	56,186.91

As at March 31, 2022		As at March 31, 2021			
No. of shares held	% of holding	No. of shares held	% of holding		
11,219,840	38.95%	11,209,140	38.92%		
-	-	4,970,766	17.26%		
1,924,254	6.68%	1,924,254	6.68%		

Globus Spirits Limited Notes forming part of the financial statements

All amounts are in ₹ Lacs, unless otherwise stated

Note 14 (a) - Non - current financial liabilities - Borrowings (at amortised cost)

Particulars		As at March 31, 2022	As at March 31, 2021
Secured			
Term loans			
from banks		10,894.97	10,670.49
Others		-	0.11
	Total	10,894.97	10,670.60

Notes :-

(i) During the year ended March 31, 2022, the Company has availed following loans under interest subvention scheme notified by Government of India (Department of Food and Public Distribution) vide notification dated January 14, 2021, for setting up/ expansion of new/existing grain based distilleries:

Bank Name	Sanctioned Amount	Rate of Inter- est (p.a)	Effective rate (p.a)	Monthly principal repayment*	Installment start date*	As at March 31, 2022	As at March 31, 2021
HDFC	7,000.00	7.80%	3.90%	145.83	July, 2022	7,000.00	-
HDFC	10,000.00	7.80%	3.90%	3.44	April, 2023	165.00	-
HDFC	10,000.00	7.80%	3.90%	3.14	April, 2023	150.80	-
Axis	10,000.00	7.70%	3.85%	2.08	April, 2023	100.00	-
Axis	19,000.00	7.70%	3.85%	52.08	January, 2023	2,500.00	-
Standard Chartered	6,500.00	8.00%	4.00%	52.08	March, 2023	2,500.00	-

* The above loans are repayable in 48 equal installments post availing one year moratorium.

(ii) During the year ended March 31, 2022, the Company has repaid the following borrowings:

Bank Name	Rate of Interest	Repayment date	Repayment amount	As at March 31, 2022	As at March 31, 2021
Axis	8.90%	2-Aug-21	6,356.24	-	6,356.24
Axis	7.40%	10-Mar-22	1,646.00	-	1,646.00
SVC Co-operative	8.90%	8-Jul-21	2,776.73	-	2,776.73
HDFC	11.00%	16-Jun-21	25.00	-	25.00
HDFC	9.00%	30-Mar-22	250.00	-	250.00
HDFC	9.80%	30-Mar-22	1,125.19	-	1,125.19
HDFC	9.40%	30-Mar-22	157.82	-	157.82
HDFC	8.00%	30-Mar-22	2,818.52	-	2,818.52

The above mentioned loans in note (i) and note (ii) are secured by

-First pari passu charge on movable fixed assets and equitable mortgage of factory land & building of the plants at Behror, Samalkha, West Bengal and Bihar.

-Second pari passu charge by way of extension of charge on all the current assets of the Company.

-Letter of comfort from Chandbagh Investments Limited.

In respect of borrowings mentioned in note (ii) above, the Company is yet to receive no dues certificate from the banks, pending which, satisfaction of charges is yet to be registered with ROC.

Globus Spirits Limited

Notes forming part of the financial statements

All amounts are in ₹ Lacs, unless otherwise stated

Note 14 (b) - Current financial liabilities - Borrowings (at amortised cost)

Particulars	As at March 31, 2022	As at March 31, 2021
Secured borrowings		
Cash credit*	4,842.58	2,471.91
Overdraft **	140.35	256.41
Current maturities of long term borrowings	1,520.83	4,485.01
Total	6,503.76	7,213.33

- and letter of comfort from Chandbagh Investments Limited.
- in range of 5.00% to 8.00% p.a (March 31, 2021 interest rate in the range of 5.00% to 8.00% p.a).

Note 15 - Lease liabilities

Particulars	As March 3 ⁻		As at March 31, 2021	
	Non current	Current	Non current	Current
Lease liabilities on motor vehicles	50.92	33.88	84.71	71.71
Other lease liabilities	373.09	173.98	481.26	180.56
Total	424.01	207.86	565.97	252.27

Note 16 - Provisions

Particulars	As at March 31, 2022		As at March 31, 2021	
	Non current	Current	Non current	Current
Provision for gratuity	328.44	142.08	300.82	149.03
Other provisions	-	531.80	-	528.04
Total	328.44	673.88	300.82	677.07
				Provision

Other provisions

Balance at April 1, 2020

Provision made during the year Provision written back/ utilised during the year Balance at March 31, 2021

Balance at April 1, 2021

Provision made during the year Provision written back/ utilised during the year

Balance at March 31, 2022

* Cash credit of ₹ 4,842.58 Lacs (March 31, 2021 ₹ 2,471.91 Lacs) which is secured by first pari passu charge by way of hypothecation of entire present and future current assets including stocks and book debts and second pari passu charge by way of extension of charge on all the fixed assets of the Company including equitable mortgage of factory land & building at Behror, Samalkha, West Bengal and Bihar

** Overdraft of ₹ 140.35 Lacs is hypothecated against fixed deposits from Axis Bank (March 31, 2021 ₹ 256.41 Lacs) carrying interest rate

Provision against customer contracts
402.27
125.77
-
528.04
528.04
3.76
-
531.80

Globus Spirits Limited Notes forming part of the financial statements All amounts are in ₹ Lacs, unless otherwise stated

Note 17 - Deferred tax liabilities (net)

Particulars		As at March 31, 2022	As at March 31, 2021
Deferred tax assets		478.02	3,473.14
Deferred tax liabilities		(9,352.01)	(8,410.78)
	Total	(8,873.98)	(4,937.64)
Tax effect of items constituting deferred tax assets			
MAT credit entitlement		-	2,958.94
Provision for employee benefits		197.39	186.36
Provision for doubtful debts and advances		38.71	41.88
Others		241.92	285.96
	Total	478.02	3,473.14
Tax effect of items constituting deferred tax liabilities			
Property, plant & equipments		9,352.01	8,410.78
	Total	9,352.01	8,410.78
Deferred tax liabilities (net)	-	(8,873.98)	(4,937.64)

Note 18 - Other liabilities

Particulars	-	As at 1 31, 2022	As at March 31, 2021	
	Non current Current		Non current	Current
Subsidy received from ministry of new and renewable energy	114.10	13.27	52.80	15.20
Import duty grants	136.69	-	151.21	-
Advances from customers	-	718.35	-	1,118.22
Statutory liabilities	-	2,202.90	-	2,070.30
Other liabilities	-	8.04	-	10.52
Total	250.79	2,942.56	204.01	3,214.24

Note 19 - Trade payables

Particulars	As at March 31, 2022	As at March 31, 2021
Undisputed Trade Payables:		
MSME	852.18	131.85
Other than MSME	12,973.57	11,742.53
Total (a)	13,825.75	11,874.38
Disputed Trade Payables:		
MSME	-	-
Other than MSME	-	-
Total (b)	-	-
Total (a+b)	13,825.75	11,874.38

Globus Spirits Limited

Notes forming part of the financial statements All amounts are in ₹ Lacs, unless otherwise stated

Trade payables ageing as at March 31, 2022 and March 31, 2021

Particulars	Outstanding	Outstanding for following periods from due date of payment				
	Less than 1 year	1-2 years	2-3 years	More than 3 years	Total	
MSME	852.18	-	-	-	852.18	
	131.85	-	-	131.85	131.85	
Other than MSME	12,741.50	207.63	17.69	6.75	12,973.57	
	11,390.04	345.74	6.75	-	11,742.53	
Disputed dues - MSME	-	-	-	-	-	
	-	-	-	-	-	
Disputed dues - Other than MSME	-	-	-	-	-	
	-	-	-	-	-	
Total Trade Payables	13,593.68	207.63	17.69	6.75	13,825.75	
	11,521.89	345.74	6.75	-	11,874.38	

Note 20 - Other financial liabilities

Particulars

Security deposits from customers

Payables towards purchase of property, plant & equipments Interest accrued but not due on borrowings

Unpaid dividend

Note 21 - Current tax liabilities (net)

Particulars

Current tax liabilities

Provision for income tax (net of advance tax including TDS receivable of ₹ 5, Lacs) (March 31, 2021 ₹ 3,363.94 Lacs)

Note 22 - Revenue from operations

Particulars

Revenue from Contract with customers (a) Sale of goods

(b) Rendering of services Bottling Charges and Cleaning Charges

Other operating Revenue

Duty drawback and other export incentives

	As at March 31, 2022	As at March 31, 2021
	43.42	49.54
	1,129.28	111.03
	83.49	66.03
	4.37	0.79
Total	1,260.56	227.39

		As at March 31, 2022	As at March 31, 2021
5,093.93		235.50	95.96
	Total	235.50	95.96

	For the year ended March 31, 2022	For the year ended March 31, 2021
	232,393.21	165,368.17
	1,935.19	1,794.48
Total	55.24 234,383.64	50.18 167,212.83

Notes forming part of the financial statements All amounts are in ₹ Lacs, unless otherwise stated

Note 23 - Other income

Par	liculars	For the year ended March 31, 2022	For the year ended March 31, 2021
(a)	Interest income		
	Interest income earned on financial assets that are not designated as at Fair value through profit or loss :		
	On financial assets carried at amortised cost	452.53	334.46
(b)	Other non-operating income		
	(a) Net foreign exchange gain	42.73	28.80
	(b) Income on EPCG and duty grants on property, plant & equipments	-	7.31
	(c) Others	167.26	285.61
	Total	662.52	656.18

Note 24 - Cost of materials consumed

Particulars		For the year ended March 31, 2022	For the year ended March 31, 2021
Raw materials, work in progress and packing materials			
Opening stock		2,518.11	2,297.45
Add: Purchases		84,455.25	64,714.47
		86,973.36	67,011.92
Less: Closing stock		(3,953.12)	(2,518.11)
	Total	83,020.24	64,493.81

Note 25 - Changes in inventory of finished goods

Particulars	For the year ended March 31, 2022	For the year ended March 31, 2021
Opening stock	6,169.97	6,992.42
Closing stock	(5,351.69)	(6,169.97)
Total	818.28	822.45

Note 26 - Excise Duty

Particulars		For the year ended March 31, 2022	For the year ended March 31, 2021
Excise duty on sale of goods		76,467.12	44,136.22
	Total	76,467.12	44,136.22

Note 27 - Employee benefits expenses

Particulars	For the year ended March 31, 2022	For the year ended March 31, 2021
Salaries and wages, including bonus	4,717.89	3,607.44
Contribution to provident fund & other funds	155.75	126.21
Gratuity expenses	95.79	76.37
Staff welfare expenses	38.51	32.37
Total	5,007.94	3,842.39

Globus Spirits Limited

Notes forming part of the financial statements All amounts are in ₹ Lacs, unless otherwise stated

Note 28 - Finance costs

Partio	culars		For the year ended March 31, 2022	For the year endeo March 31, 2021
(a)	Interest expense on:			
	Term loans*#		705.96	1,594.00
	Working capital loans		260.95	114.87
	Lease liabilities		62.21	72.51
(b)	Other borrowing costs:			
	Bank charges including processing fees		114.20	101.45
		Total	1,143.32	1,882.83

(Department of Food and Public Distribution) vide notification dated January 14, 2021, for setting up/ expansion of new/existing grain based distilleries.

Borrowing Cost capitalized during the year ₹ 178.01 Lacs (March 31, 2021 – ₹ Nil).

Note 29 - Depreciation and amortisation expenses

Particulars
Depreciation on property, plant and equipments
Amortisation of intangible assets
Amortisation of right of use assets

Note 30 - Other expenses

nsumption of lab chemicals and en crease)/ increase of excise duty on ver and fuel tling expenses/fees ise license, establishment and sup purity expenses uent disposal ur and pet coke feeding	inventory
ver and fuel tling expenses/fees ise license, establishment and sup surity expenses uent disposal	
tling expenses/fees ise license, establishment and sup curity expenses uent disposal	ervision fees
ise license, establishment and sup curity expenses uent disposal	ervision fees
curity expenses uent disposal	ervision fees
uent disposal	
ur and pet coke feeding	
nt including lease rentals	
pairs and maintenance - buildings	
pairs and maintenance - machinery	
pairs and maintenance - others	
Irance	
es and taxes	
nmunication	
elling and conveyance	
iting and stationery	
ght and handling charges	
iness promotion and marketing	
nations and contributions	
al and professional	
ments to auditors (refer note 36)	
oscription books & periodicals	
ector's sitting fee	
dit impaired trade and other receiv	ables, loans and advances written o
s allowance on credit impaired trac	
s allowance on slow/non-moving i	nventories
enditure on corporate social respo	nsibility (refer note 34)

	For the year ended March 31, 2022	For the year ended March 31, 2021
	3,948.53	3,766.21
	24.64	20.43
	282.90	279.03
Total	4,256.07	4,065.67

	For the year ended	For the year ended
	March 31, 2022	March 31, 2021 815.81
	1,200.95	
	(478.98)	666.97
	15,293.75	11,521.55
	8,280.68	6,440.17
	1,009.63	824.59
	205.20	201.20
	101.79	74.07
	616.64	594.37
	380.83	355.09
	238.46	162.48
	2,157.22	1,745.37
	139.86	193.09
	226.82	175.71
	84.47	60.97
	37.87	36.89
	379.39	212.96
	27.23	21.72
	4,312.22	2,943.91
	840.47	453.97
	50.22	20.45
	517.45	393.19
	85.01	71.28
	38.07	49.99
	10.83	9.25
	30.03	2.76
	-	26.05
	-	87.02
	214.26	85.29
	208.79	151.02
Total	36,209.16	28,397.19

Notes forming part of the financial statements

All amounts are in ₹ Lacs, unless otherwise stated

Note 31 - Tax expenses

Parti	culars	For the year ended March 31, 2022	For the year ended March 31, 2021
(a)	Current tax		
.,	Current tax expenses	5,469.75	3,528.70
		5,469.75	3,528.70
(b)	Deferred tax charge		
	In respect of current year	969.91	314.15
	MAT credit utilisation	2,958.94	1,986.18
		3,928.85	2,300.33
	Income tax recognised in statement of profit and loss	9,398.61	5,829.03
	The income tax expense for the year can be reconciled to the accounting profit as follows :-		
	Profit before tax	28,124.03	20,228.47
	Income tax expense #	9,827.66	7,068.64
	Effect of items that are not deductible in determining taxable profit	96.57	40.19
	Effect of tax benefit on exempted income	(577.13)	(1,261.19)
	Others	51.51	18.61)
	Income tax expense recognised in statement of profit and loss	9,398.61	5,829.03
(c)	Income tax recognised in other comprehensive income (OCI)		
	Remeasurement of defined benefit liabilities	21.45	9.89
	Tax adjustment in respect of remeasurement of defined benefit liabilities	(7.49)	(3.45)
		(7.49)	(3.45)

* Income tax expense for the year ended March 31, 2022 and year ended March 31, 2021 includes MAT credit utilisation amounting to ₹ 2,958.94 Lacs and ₹ 1,986.18 Lacs respectively.

On September 20, 2019, vide the Taxation Laws (Amendment) Ordinance 2019, the Government of India inserted Section 115BAA in the Income Tax Act, 1961 which provides domestic companies a non-reversible option to pay corporate tax at reduced rates effective April 01, 2019 subject to certain conditions. However, the Company has not availed the option to pay corporate tax at lower rate under section 115BAA and continues to pay corporate tax at existing tax rate of 34.94% (previous year 34.94%).

Globus Spirits Limited

Notes forming part of the financial statements

All amounts are in ₹ Lacs, unless otherwise stated

Note 32 - Contingent liabilities and commitments

Partic	culars	As at March 31, 2022	As at March 31, 2021
(a)	Contingent liabilities*		
	Claims against the company not acknowledged as debts		
	(i) Excise duty	180.81	180.81
	(ii) Income tax	196.61	196.61
	(iii) Goods and Services tax **	3,265.35	2,179.42
	(iv) Haryana Value Added tax ***	1,060.77	1,060.77
	(v) Central Goods and Services tax	115.47	115.47
	(vi) Sales tax	100.78	788.27
	Guarantees by bank on behalf of Company****	63.00	63.00
		4,982.79	4,584.35
)	Commitments		
	Estimated amount of contracts remaining to be executed on capital account and not provided for (net of capital advances)	3,102.33	4,290.38
	Total	8,085.12	8,874.73

* The above disclosure excludes an amount of ₹ 324.68 Lacs, wherein the demand is in respect of sales made by the company on behalf of its brand franchisees, and contractually, these brand franchisees are required to reimburse the company for the liability, if any.

** In June, 2020, Directorate General of Goods and Services Tax (GST) Intelligence (DGGI) carried out search proceedings at various premises of the Company; at factories and at head office. Pursuant to the aforesaid search proceeding the Company has deposited ₹ 1,989.97 Lacs under protest towards GST liability which may arise on account of issue regarding classification of one of the item sold by the Company for the period July, 2017 to December, 2020. The Company has filed writ petition before Hon'ble Delhi High Court on February 17, 2021 challenging the action of DGGI and seeking refund of amount deposited by the Company. The matter is pending disposal at Hon'ble Delhi High Court and the next hearing in the matter is scheduled on July 27, 2022.

DGGI issued summons to the Managing Director and Joint Managing Director of the Company in connection with payment of GST liability on October 01, 2021 and The Ministry of Finance, Department of Revenue vide its Circular No. 163/19/2021-GST dated October 06, 2021 has provided clarification on the classification of the said item on the recommendations of the GST Council and accordingly the said item is classified as taxable

Pursuant to the summon and circular in the above matter, the Company has deposited ₹751.06 Lacs under protest towards GST liability for the period January 01, 2021 to October 10, 2021. Further, the Company has started collecting GST on the said item from its customers w.e.f October 11, 2021 and has deposited ₹ 524.32 Lacs under protest towards GST liability, which will be reimbursed to the customers, if the Company wins the case. Basis the legal advice obtained by the management, that the circular issued by the government is ultra vires the provisions of the GST laws, the Company has filed writ petition challenging the constitutional validity of imposing GST on the said item and challenging para 8 of the said circular dated October 06, 2021 before Hon'ble Delhi High Court on January 18, 2022. The matter is pending for disposal at Hon'ble Delhi High Court and the next hearing in the matter is scheduled on July 20, 2022.

On the basis of legal opinion obtained, the Management is confident that ultimately no liability will devolve on the Company and the Company will be able to get refund of amount deposited from the Department

*** The Company has ongoing proceedings under Haryana Value Added Tax Act, 2003 in respect of Value Added Tax liability arising on account of issue regarding classification of one of the item sold by the Company for the year 2010-11 to 2016-17 in Samalkha involving amount of ₹. 735.20 lacs and for the year 2010-11 to 2012-13 in Hisar involving amount of ₹ 325.57 lacs. The Company has filed appeals against the demand orders received in respect of these proceedings, which are pending for disposal at various forums.

**** Guarantees by bank on behalf of company as on March 31, 2022 are excluding performance guarantees amounting to ₹1,150.36 Lacs.

There has been no delay in transferring amounts, required to be transferred, to the Investor Education and Protection Fund by the Company.

Note 33 - Disclosures required under Section 22 of the Micro, Small and Medium Enterprises Development Act, 2006

There are no dues to enterprises as defined under Micro, Small and Medium Enterprises Development Act, 2006 (MSMED Act, 2006). Further no interest has been paid under the terms of MSMED Act, 2006. Micro and Small Enterprises have been determined to the extent such parties have been identified on the basis of information collected by the Management.

Particulars

Principal amount remaining unpaid to any supplier as at the end of the

Interest due thereon remaining unpaid to any supplier as at the end of The amount of interest paid along with the amounts of the payment mad beyond the appointed day

The amount of interest due and payable for the year

The amount of interest accrued and remaining unpaid at the end of the The amount of further interest due and payable even in the succeedin date when the interest dues as above are actually paid

	As at March 31, 2022	As at March 31, 2021
e year	852.18	131.85
f the year	-	-
de to the supplier	-	-
	-	-
ie year	-	-
ng year, until such	-	-

Globus Spirits Limited Notes forming part of the financial statements

All amounts are in ₹ Lacs, unless otherwise stated

Note 34 - Corporate social responsibility expenditure

Gross amount required to be spent by the Company during the year ₹ 205.97 Lacs (March 31, 2021 ₹ 85.29 Lacs)

Amount spent during the year on:	As at March 31, 2022	As at March 31, 2021
(i) Construction / acquisition of any asset		
- in cash	-	-
- yet to be paid in cash	-	-
	-	-
(ii) On purpose other than above		
- in cash	214.23	85.29
- yet to be paid in cash	-	-
	214.23	85.29
Unspent amount	-	-
Total	214.23	85.29

Particulars	As at March 31, 2022	As at March 31, 2021
Amount required to be spent by company during the year	205.97	85.29
Amount of expenditure incurred	214.23	85.29
Excess at the end of the year	8.26	-
Nature of CSR activities	Education for children, peo pandemic	ople welfare during
Details of related party transactions, e.g., contribution to a trust controlled by the company in relation to CSR expenditure as per relevant Accounting Standard (Refer Note 44)	Grass Skill Foundation, IPS	SF
Provision made with respect to liability incurred by entering into a contractual obligation	99.07	-

Note 35 - Earnings per share (EPS)

Particulars		For the year ended March 31, 2022	For the year ended March 31, 2021
Profit for the year attributable to equity shareholders of the Company	₹ in Lacs	18,725.43	14,399.43
Weighted average number of equity shares outstanding for basic EPS	Numbers	28,802,749	28,799,268
Basic EPS (face value - ₹ 10 per share)	Rs.	65.01	50.00
Weighted average number of equity shares outstanding for diluted EPS	Numbers	28,800,594	28,799,268
Diluted EPS (face value - ₹ 10 per share)	Rs.	65.01	50.00

Note 36 - Auditors' remuneration (excluding taxes)

Particulars		For the year ended March 31, 2022	For the year ended March 31, 2021
Statutory Audit		44.00	42.00
Limited Reviews		22.50	21.00
Audit of Special Purpose Financial Statements		15.00	-
Certificates		2.50	6.00
Reimbursement of out-of-pocket expenses		1.01	0.84
	Total	85.01	69.84

Globus Spirits Limited

Notes forming part of the financial statements

All amounts are in ₹ Lacs, unless otherwise stated

Note 37 : Leases

The Company leases land, offices, and motor vehicles. Rental contracts are typically made for fixed periods of 3 to 8 years, but may have extension options. Land has a lease term of 99 years.

The RoU assets are as follows:

Particulars	As at March 31, 2022	As at March 31, 2021
Land leases	1,259.95	1,273.62
Motor Vehicle leases	225.34	275.36
Building leases	510.55	662.44
Total	1,995.84	2,211.42
Note:-		

Additions/Adjustments to the RoU assets during the year amounts to ₹ 67.31 Lacs.

rticulars		

Lease liabilities

Current

Non-current

Note:-

Pa

The weighted average discount rate applied to lease liabilities as at April 1, 2021 is 8.00% for the remaining lease term.

Amounts recognised in the statement of profit and loss

The statement of profit or loss shows the following amounts relating to leases:

Particulars

Amortisation of right-of-use assets (refer note 29) Land leases Building leases Motor vehicles leases

Particulars

Interest expense (refer note 28)

The total cash outflow for leases for the year ended March 31, 2022 was ₹ 230.45 Lacs. Rent expense recorded for short-term leases was ₹ 380.23 Lacs for the year ended March 31, 2022. The details of contractual maturities of lease liabilities as at March 31, 2022 on an undiscounted basis are as follows:

Particulars

1. Payable not later than 1 year

2. Payable later than 1 year and not later than 5 years

Extension and termination options

Extension and termination options are included in a number of property, plant and equipment leases across the Company. These are used to maximise operational flexibility in terms of managing the assets used in the Company's operations. The majority of extension and termination options held are exercisable only by the Company and not by the respective lessor.

	As at March 31, 2022	As at March 31, 2021
	207.86	252.27
	424.01	565.97
Total	631.87	818.24

	For the year ended March 31, 2022	For the year ended March 31, 2021
	10.17	10.07
	18.17	13.67
	50.02	229.03
	214.70	36.34
Total	282.89	279.04

For the year ended March 31, 2022	For the year ended March 31, 2021		
62.21	72.51		

	As at March 31, 2022	As at March 31, 2021
	248.53	278.25
	454.95	661.50
Total	703.48	939.75

Globus Spirits Limited Notes forming part of the financial statements All amounts are in ₹ Lacs, unless otherwise stated

Note 38 - Financial instruments by categories

The criteria for recognition of financial instruments is explained in significant accounting policies note 1.

Particulars	As at March 31, 2022		As at March 31, 2021			
	Amortised cost	FVTPL	FVTOCI	Amortised cost	FVTPL	FVTOCI
Financial assets						
Trade receivables	11,804.84	-	-	8,790.90	-	-
Loans	2.74	-	-	-	-	-
Cash and cash equivalents	2,561.86	-	-	4,815.55	-	-
Other bank balances	5,050.33	-	-	1,130.23	-	-
Other financial assets	2,737.26	-	-	1,749.10	-	-
Total	22,157.03	-	-	16,485.77	-	-
Financial liabilities						
Borrowings	17,398.73	-	-	17,883.93	-	-
Trade payables	13,825.75	-	-	11,874.38	-	-
Other financial liabilities	1,260.56	-	-	227.39	-	-
Lease liabilities	631.87	-	-	818.25		
Total	33,116.91	-	-	30,803.95	-	-

Note 39 - Capital management

The Company manages its capital to ensure that the Company will be able to continue as a going concern while maximising the return to stakeholders through the optimisation of the debt and equity balance.

For the purpose of the Company's capital management, capital includes equity capital, securities premium and all other equity reserves attributable to the equity shareholders.

The Company's risk management committee reviews the capital structure on a quarterly basis. The committee considers the cost of capital and risks associated with the capital.

Gearing Ratio

Particulars	Note	As at March 31, 2022	As at March 31, 2021
Non current borrowings	14 (a)	10,894.97	10,670.60
Current maturities of non current borrowings	14 (b)	1,520.83	4,485.01
Current borrowings	14 (b)	4,982.93	2,728.33
Less : Cash and cash equivalents	12(a)	2,561.86	4,815.55
Less : Other bank balance	12(b)	5,050.33	1,130.23
Net Debt (a)		9,786.54	11,938.16
Equity share capital	13	2,880.28	2,879.93
Share suspense account	SOCE	-	0.35
Other Equity	SOCE	74,350.31	56,186.91
Total Capital (b)		77,230.59	59,067.19
Gearing Ratio (a/b)		12.67%	20.21%

Globus Spirits Limited

Notes forming part of the financial statements All amounts are in ₹ Lacs, unless otherwise stated

Note 40 - Financial risk management

The Company is exposed to various financial risks arising from underlying operations and finance activities. The Company is primarily exposed to credit risk, liquidity risk and market risk.

Financial risk management within the Company is governed by policies and guidelines approved by the senior management and board of directors. These policies and guidelines cover foreign currency risk, credit risk and liquidity risk.

(a) Credit risk management

Credit risk refers to the risk that a counterparty will default on its contractual obligations resulting in financial loss to the Company if the counterparty defaults on its obligations.

The Company is exposed to credit risk from its operating activities, primarily trade receivables.

To manage trade receivables, the Company periodically assessess the financial reliability of customers, taking into account the financial conditions, economic trends, analysis of historical bad debts and ageing of such receivables.

The Company accounts for loss allowance based on its experience of write offs in the previous years.

The movement in loss allowance is as under:

Particulars
Opening balance
Loss Allowances-
Trade Receivables - credit impaired
Trade Receivables which have significant increase in credit risk
Written off during the year
Amount received
Balance at the end

(b) Liquidity risk management

(i) The Company manages liquidity by ensuring control on its working capital which involves adjusting production levels and purchases to market demand and daily sales of production and low receivables. It also ensures adequate credit facilities sanctioned from bank to finance the peak estimated funds requirements. The working capital credit facilities are continuing facilities which are reviewed and renewed every year.

Parti	iculars
	Total sanctioned limits from banks
	Utilized
	Unutilized

(ii) Maturities of financial liabilities

The tables below analyse the Company's financial liabilities into relevant maturity groupings based on their contractual maturities. The amount disclosed in the table are the contractual undiscounted cash flow.

Particulars	Upto 1 year	Between 1 year to 5 years	Over 5 years	Total
As at March 31, 2022				
Non-derivatives				
Borrowing *	1,520.83	10,894.97	-	12,415.80
Trade payable	13,593.68	232.07	-	13,825.75
Other financial liabilities	1,260.56	-	-	1,260.56
Lease Liabilities	207.86	424.01	-	631.87
Total non-derivatives liabilities	16,582.93	11,551.05	-	28,133.98

Trade receivables		
28.35		
-		
-		
(2.00)		
(2.05)		
24.30		

As at March 31, 2022	As at March 31, 2021
12,200.00	6,700.00
4,982.93	2,728.32
7,217.07	3,971.68

Notes forming part of the financial statements

All amounts are in ₹ Lacs, unless otherwise stated

As at March 31, 2021				
Non-derivatives				
Borrowing *	4,485.01	10,670.60	-	15,155.61
Trade payable	11,874.37	-	-	11,874.37
Other financial liabilities	226.60	-	-	226.60
Lease Liabilities	252.27	565.98	-	818.25
Total non-derivatives liabilities	16,838.25	11,236.58	-	28,074.83

* Excludes utilized working capital limit disclosed above under liquidity risk management.

(c) Market risk

Market risk is the risk that the fair value of future cash flows of a financial instrument that will fluctuate because of changes in market prices. Market risk comprise of three types of risk i.e interest rate risk, foreign currency risk and other price risk.

Financial instruments affected by market risk include trade receivables and advances.

The Company enters into derivative contracts to manage its exposure to foreign currency risk.

Foreign Currency risk management

Foreign currency risk also known as Exchange Currency Risk is the risk that the fair value or future cash flows of an exposure will fluctuate because of changes in foreign exchange rates. Foreign currency risk in the Company is attributable to Company's operating activities.

The carrying amounts of the Company's foreign currency denominated monetary assets and monetary liabilities at the end of the reporting period demoninated in Rupees are as follows :

Assets		Liab	ilities		
Particulars		As at March 31, 2022	As at March 31, 2021	As at March 31, 2022	As at March 31, 2021
USD		75.77	123.27	-	86.80
	Total	75.77	123.27	-	86.80

Foreign currency senstivity analysis

The Company is mainly exposed to USD.

The following table details the Company's sensitivity to a 1% increase and decrease in the Rupee against the foreign currency. The sensitivity analysis includes only outstanding foreign currency denominated monetary item as tabulated above and adjusts their translation at the period end for 1% change in foreign currency rates. A positive number indicates an increase in profit before tax or vise-versa.

Particulars	For the year ended March 31, 2022strenthensweakens by 1%by 1%by 1 %		For the year ended March 31, 2021	
			strenthens by 1%	weakens by 1 %
Impact on profit for the year *				
USD	0.76	(0.76)	0.36	(0.36)

* Holding all other variables constant

Forward foreign exchange contracts

The Company uses derivative financial instruments exclusively for hedging financial risks that arise from its commercial business. The Company manages its foreign currency risk by hedging transactions that are expected to occur within of 2 to 3 months for hedges of forecasted sales. When a derivative is entered into for the purpose of being a hedge, the Company negotiates the terms of those derivatives to match the terms of the hedged exposure. For hedges of forecast transactions, the derivatives cover the period of exposure from the point the cash flows of the transactions are forecasted up to the point of settlement of the resulting receivable that is denominated in the foreign currency. All identified exposures are managed as per the policy duly approved by the Board of Directors.

The Company does not have any foreign currency derivatives contracts outstanding as at March 31, 2022 and March 31, 2021.

Globus Spirits Limited

Notes forming part of the financial statements All amounts are in ₹ Lacs, unless otherwise stated

Note 41 - Employee benefits plans

Defined benefits plans

Gratuity scheme - The Company makes contributions for gratuity for qualifying employees. The scheme provides for a lumpsum payment to vested employees at retirement, death while in employment or on termination of employment.



- 1. Present value of obligation as at the beginning of the year
- 2. Current service cost
- 3. Past service cost
- 4. Interest cost
- 5. Actuarial (gain) / losses arising from change in Demographic Assumption
- 6. Actuarial (gain) / losses arising from change in Financial Assumption
- 7. Actuarial (gain) / losses arising from change in Experience Adjustments
- 8. Benefits paid
- 9. Present value of obligation as at the end of the year

Liability recognized in the financial statement (A-B)

Main actuarial assumption

Discount rate Expected rate of increase in compensation levels Mortality rates inclusive of provision for disability (100% of Indian Assured Live Age upto 30 years Age from 31 to 44 years Age above 44 years Retirement age (years)

Maturity profile of defined benefit obligation

Gratuity Amount
142.08
14.96
8.89
23.03
17.65
20.14
243.77

Cost for the period

1. Current service cost

2. Past service cost

3. Net interest cost

Total amount recognised in statement of profit or loss

Re-measurements recognised in Other comprehensive income

1. Actuarial (gain) / losses arising from change in demographic assumption 2. Actuarial (gain) / losses arising from change in financial assumptions 3. Actuarial (gain) / losses arising from change in experience adjustments

Total re-measurements included in Other Comprehensive Income

Total amount recognised in statement of profit and loss

	Gratuity		
	As at March 31, 2022	As at March 31, 2021	
	449.85	393.91	
	65.59	49.85	
	-	-	
	30.20	26.52	
	-	-	
	(13.42)	(0.33)	
	(8.03)	(9.56)	
	(53.67)	(10.54)	
	470.52	449.85	
	470.52	449.85	
	7.18%	6.80%	
	8.00%	8.00%	
es Mortality (IALM) (2006-08):-			
	3.00%	3.00%	
	2.00%	2.00%	
	1.00%	1.00%	
	58	58	

Gratuity		
 For the year ended March 31, 2022	For the year ended March 31, 2021	
65.59	49.85	
-	-	
30.20	26.52	
95.79	76.37	
-	-	
(13.42)	(0.33)	
(8.03)	(9.56)	
(21.45)	(9.89)	
74.34	66.48	

Globus Spirits Limited Notes forming part of the financial statements

All amounts are in ₹ Lacs, unless otherwise stated

Sensitivity analysis of the defined benefit obligation

The significant actuarial assumption for the determination of defined benefit obligations are discount rate and expected salary increase.

articulars	
a) Impact of the change in discount rate *	
Present value of obligation at the end of the year	470.52
i). Impact due to increase of 0.50%	(17.51)
ii). Impact due to decrease of 0.50%	19.04
b) Impact of the change in salary increase *	
Present value of obligation at the end of the year	470.52
i). Impact due to increase of 0.50%	18.36
ii). Impact due to decrease of 0.50%	(17.06)

Holding all other variable constant

Defined contribution plans

The Company makes contribution towards employees' provident fund and employees' deposit linked insurance scheme for qualifying employees. Under the schemes, the Company is required to contribute a specified percentage of payroll cost, as specified in the rules of the schemes, to these defined contribution schemes.

The Company has recognised for contributions to these plans in the statement of profit and loss as under :

Particulars	For the year ended March 31, 2022	For the year ended March 31, 2021
Company's contribution to provident fund and other funds	155.75	126.21
Total	155.75	126.21

Note 42 - Segment reporting

The Company is engaged in the business of manufacture and sale of Indian Made Indian Liquor (IMIL), Indian Made Foreign Liquor (IMFL), Ethanol, Bulk Alcohol and Franchise Bottling. This is the only activity performed and is thus also the main source of risks and returns. The Company's seqments as reviewed by the Chief Operating Decision Maker (CODM) does not result into identification of different ways / sources in to which they see the performance of the Company. Accordingly, the Company has a single reportable segment. Hence, the disclosure requirments in terms of Ind AS 108 "Operating Segments" are not applicable.

Note 43 - Information about major customer

Particulars	For the year ended March 31, 2022	For the year ended March 31, 2021
Sale to Rajasthan State Ganganagar Sugar Mills Limited (RSGSM) (includes excise duty of ₹ 57,534.95 Lacs for the year ended March 31, 2022 and Rs. 30,297.31 Lacs for the year ended March 31, 2021)	113,126.24	69,746.60
Total	113.126.24	69.746.60

No other single customer contributed 10% or more to the company's revenue during financial year 2021-22 and 2020-21.

Globus Spirits Limited

Notes forming part of the financial statements

All amounts are in ₹ Lacs, unless otherwise stated

Note 44 - Related party

Key management personnel and their relatives :

Mr. Ajay Kumar Swarup, Managing Director

- Mr. Shekhar Swarup, Joint Managing director
- Mr. Nilanjan Sarkar, Chief Financial officer (from February 12, 2022)
- Mr. Manik Lal Dutta, Executive Director Mr. Santosh Kumar Pattanayak, Company Secretary

Enterprises over which key management personnel and / or their relatives exercise significant influence :

Biotech India Limited GRAS Skill Foundation (till October 21, 2021) Rajasthan Distilleries Private Limited

- ADL Agrotech Limited (Formerly known as Associated Distilleries Limited) Rambagh Facility Services LLP India Paryavaran Sahayak Foundation

(i) Transactions with related parties

Particulars

Rent Rajasthan Distilleries Private Limited

Biotech India Limited ADL Agrotech Limited

Maintenance charges

Rambagh Facility Services LLP

Security deposit given

Biotech India Limited

Purchase of assets

GRAS Skill Foundation

CSR amount paid

India Paryavaran Sahayak Foundation GRAS Skill Foundation

Closing balances with related parties :

Particulars

Security deposit given

ADL Agrotech Limited Rajasthan Distilleries Private Limited Rambagh Facility Services LLP **Biotech India Limited**

Other receivable / (payable)

Rajasthan Distilleries Private Limited **Biotech India Limited GRAS Skill Foundation** Investment outstanding

India Paryavaran Sahayak Foundation

(ii) Transactions with key managerial personnel and their relatives:

Particulars	For the year ended March 31, 2022	For the year ended March 31, 2021
Managerial remuneration		
Mr. Ajay Kumar Swarup	307.69	236.02
Mr. Shekhar Swarup	270.88	205.15
Dr. Bhaskar Roy	96.97	90.92
Mr. Manik Lal Dutta	63.25	59.76
Mr. Ajay Goyal	-	37.52
Mr. Nilanjan Sarkar (For the period from February 12, 2022 to March 31, 2022)	14.80	-
Mr. Santosh Kumar Pattanayak	19.87	17.90

Dr. Bhaskar Roy, Executive Director, Chief Operating Officer and Chief Financial Officer (from November 09, 2020 till February 11, 2022)

For the year ended March 31, 2022	For the year ended March 31, 2021
46.04	83.72
46.04	74.05
158.40	72.00
29.06	52.80
-	4.14
-	1.70
25.00	40.00
10.98	41.57

As at March 31, 2022	As at March 31, 2021
369.08	341.74
38.05	38.05
12.00	12.00
34.66	34.66
26.04	-
26.04	-
-	(1.05)
0.30	0.30

Globus Spirits Limited Notes forming part of the financial statements All amounts are in ₹ Lacs, unless otherwise stated

Note 45 - Key ratios

Ratios	Numerator	Denominator	Measurement	As at March 31, 2022	As at March 31, 2021	% Variance	Reason for Variance*
Current Ratio	Current assets	Current Liabilities	Current Asset/ Current Liabilities	1.51	1.29	16.97%	
Debt-Equity Ratio	Total Debt	Shareholder's Equity	Total Debt/ Shareholder's Equity	0.23	0.30	(25.59%)	Decrease in ratio due to increase in profit earned during the year
Debt Service Coverage Ratio	Earning available for debt service	Debt Service	Earning available for debt service/ Debt service	1.49	1.28	16.15%	
Return on Equity Ratio	Net Profit after tax (PAT)	Average shareholder's equity	PAT/Average shareholder's equity	27.48%	27.69%	(0.76%)	
Inventory Turnover Ratio	Cost of goods sold or sales	Average inventory	Cost of goods sold/Average Inventory	7.96	6.27	27.01%	Increase in ratio due to increase in price of raw material consumed during the year.
Trade Receivables Turnover Ratio	Net Credit Sales	Average accounts receivables	Sale of product and services/ Avg. accounts reecivables	15.33	20.21	(24.16%)	
Trade Payables Turnover Ratio	Net Credit Purchases	Average accounts payables	Purchase of goods and services/ average accounts payable	6.57	5.70	15.39%	
Net Capital Turnover Ratio	Net Sales	Working Capital	Net Sales/Working Capital	12.09	18.01	(32.86%)	Decrease in ratio due to increase in working capital utilisation and increase in volume of sales
Net Profit Ratio	Net Profit after tax (PAT)	Revenue from operations	PAT/Revenue from operations	7.99%	8.61%	(7.23%)	
Return on Capital Employed	Earning before interest and taxes (EBIT)	Capital Employed	EBIT/Capital Employed	28.28%	27.00%	4.72%	
Return on Investment	Net return on investment	Average value of investment	Net return on investment /Average value of investment	0.00%	0.00%	0.00%	

* Explanation has been provided where change in the ratio is more than 25% as compared to the ratio of preceeding year.

Globus Spirits Limited

Notes forming part of the financial statements All amounts are in ₹ Lacs, unless otherwise stated

Note 46- Fair value hierarchy

None of the company's financial assets are measured at fair value at the end of each reporting period.

Note 47- Scheme of Amalgamation

- (ROC) on October 14, 2021
- to Transferor Company has been cancelled.
- C) quent adjustment have been made in reserve & surplus.

In terms of the scheme, the said equity shares which have been issued and alloted by the Transferee Company rank for dividend, voting right and in all respect pari pasu with the existing equity shares of the Transferee Company. Post issue of the said equity shares, the amount has been disclosed under "Equity Share Capital" as at March 31, 2022.

Detailed breakup of assets and liabilities of Transferor Company taken over by Transferee Company as at April 01, 2019 is as under: d)

Assets

e)

Property, Plant and Equipment (net) 2.23 Non Current Financial Assets- Loans 52.85 Other non-current assets 4.70 Inventories 693.84 153.30 Trade receivables Cash and cash equivalents 3.00 Current Financial Assets- Loans 32.33 Other current assets 171.45 Total Assets (a) 1,113.70 Deferred tax liabilities (net) 0.10 Trade Payables 179.37 Other current liabilities 17.21 Total Liabilities (b) 196.68 917.02 Net assets/ (liabilities) acquired on amalgamation (a) - (b) = (c) The debit balance in Statement of Profit and Loss taken over as at April 01, 2019 amounted to ₹ 1,297.25 Lacs. Subsequent to the year ended March 31, 2019 and before the scheme was approved by NCLT. Transferor Company had received proceeds from issue of equity share capital of ₹ 2,251.41 Lacs pursuant to issue of 54,87,806 equity shares of ₹ 10 each at a premium of ₹ 31 to Transferee Company and issue of 14,207 equity shares of ₹ 10 each to its other shareholder. Further, Transferee Company purchased 1,27,870 equity shares of ₹ 10 each in Transferor Company for ₹ 51.15 Lacs from the other shareholder.

On effectuation of the Scheme, investment by the Transferee Company in the Transferor Company has been cancelled. Equity share capital of the Transferor Company issued to Transferee Company has been cancelled and based on the swap ratio, Transferee Company has recorded ₹ 0.35 Lacs as Share Capital Suspense Account for 3,481 equity shares to be issued to the other shareholder.

- balance under the head Capital Reserve
- been eliminated.
- i) Transferor Company.
- Company amounting to ₹ 961.18 Lacs which has resulted in a tax benefit of ₹ 360.52 Lacs.
- k) Transferee Company amounting to ₹ 850.51 Lacs which has resulted in a tax benefit of ₹ 266.27 Lacs.
- mentioned above.

a) The scheme of Amalgamation ('the scheme') between the Company ('Transferee Company') and its subsidiary ('Transferor Company') by the name of Unibev Limited as approved by the National Company Law Tribunal ('NCLT') has become effective w.e.f. the appointed date i.e. April 01, 2019 on approval of NCLT on September 17, 2021 and filing of order received from NCLT in Form INC-28 with Registrar of Companies

b) Pursuant to the approval of the Scheme and completion of all the required formalities, the amalgamation of Transferor Company has been accounted for in accordance with Indian Accounting Standard (Ind AS) 103 "Business Combinations" and the assets and liabilities of the Transferor Company have been accounted for at their carrying value in the Transferee Company and the Transferee Company's investment in and loan

Pursuant to the said amalgamation, the Transferee Company has issued fresh equity shares aggregating to ₹ 0.35 Lacs (3,481 equity shares of ₹ 10 each) to the shareholder of Transferor Company in the swap ratio of 245 equity shares for every 1,000 equity shares held, accordingly for 14,207 equity shares of Transferor Company, 3,481 equity shares of transferee company have been issued on November 12, 2021 and conse-

Net Amount

Consequent to takeover of net assets, cancellation of equity share/ share capital, Transferee Company has accounted for ₹41.34 Lacs as debit

The operations of the Transferor Company have been carried on by the Transferor Company in trust on behalf of the Transferee Company for the period from the Appointed Date till the Effective Date i.e. October 14, 2021 and as such the operations of the Transferor Company for the period April 01, 2019 to March 31, 2021 have been merged with the Transferee Company and intercompany transactions and balances have

The employees of the Transferor Company have been transferred to the Transferree Company on their exisiting terms of employment with the

The losses of Transferor Company for the year ended March 31, 2020 has also been accounted for in the Reserves and Surplus of the Transferee

The losses of Transferor Company for the year ended March 31, 2021 has also been accounted for in the Statement of Profit and Loss of the

Figures for the year ended March 31, 2021 have been prepared by the Management after giving effect to the scheme of amalgamation as

Globus Spirits Limited Notes forming part of the financial statements

All amounts are in ₹ Lacs, unless otherwise stated

Note 48 Dividend paid

The Company has paid final dividend amounting to ₹ 575.99 Lacs (₹ 2 per equity share (par value of ₹ 10 each)), basis the dividend declared by the board of directors in their meeting held on June 14, 2021. The payment was made post approval by the shareholders in the Annual General Meeting (AGM) of the Company. The dividend was paid on the 5th working day from the date of declaration of the final dividend by the shareholders in the AGM.

For the financial year 2021-22, the Board of Directors recommended a final dividend of \mathfrak{F} 3 per equity share (par value of \mathfrak{F} 10 each). This payment is subject to the approval of shareholders in the AGM of the Company. The dividend will be paid on the 5th working day from the date of declaration of the final dividend to the shareholders. The book closure date for the purpose of the payment of final dividend and AGM date will be announced in due course.

Note 49 Subsequent Events

All events or transactions that have taken place between March 31, 2022 and date of signing of the financial statements and for which the Indian Accounting Standard 10 – 'Events after the Reporting Period' ("Ind AS 10") requires disclosure/adjustment are disclosed and/or adjusted in the financial Statements.

Note 50 Additional Disclosures

Particulars	Notes in financial statements
Details of Benami Property held	The company does not have any benami property, where any proceeding has been initiated or pending against the company for holding any benami property
Relationship with Struck off Companies	The company does not have any transactions with struck-off companies
Registration of charges or satisfaction with Registrar of Companies (ROC)	The company does not have any charges which are yet to be registered with ROC beyond the statutory period. In respect of borrowings repaid during the year, the Company is yet to receive no dues certificate from the banks, pending which, satisfaction of charges is yet to be registered with ROC.
Details of Crypto Currency or Virtual Currency	The company have not traded or invested in crypto currency or virual currency during the year.
Utilisation of Borrowed funds and share premium	The company have not advanced or loaned or invested funds to any other person or entity including foreign entities (Intermediaries) with the understanding that the intermediary shall directly or indirectly lend or invest in other persons or entities identified in any manner whatsoever by or on behalf of company (Ultimate Beneficiaries); or provide any guarantee, security or the like to or on behalf of the ultimate beneficiaries.
	The company have not received any fund from any person or entity, including foreign entities (Funding Party) with the understanding (whether recorded in writing or otherwise) that the company shall: directly or indirectly lend or invest in other persons or entities identified in any manner whatsoever by or on behalf of funding party (Ultimate Beneficiaries); or provide any guarantee, security or the like to or on behalf of the ultimate beneficiaries.
Undisclosed Income	The company does not have any transaction which is not recorded in the books of accounts that has been surrendered or disclosed as income during the year in the tax assessments under the Income Tax Act, 1961 (such as, search or survey or any other relevant provisions of the Income Tax Act, 1961)

Note 51 Approval of financial statements

The financial statements were approved for issue by the Board of Directors on May 24, 2022.

Note 52 Previous year's figures

Previous year's figures are given in brackets and italics and have been regrouped/re-classified wherever necessary to confirm with current year's classification.

For and on behalf of the Board of Directors

Ajay K. Swarup Managing Director DIN-00035194

Nilanjan Sarkar Chief Financial Officer

Place : New Delhi Date : May 24, 2022 Shekhar Swarup Joint Managing Director DIN-00445241

Santosh Kumar Pattanayak Company Secretary ACS-18721 Bhaskar Roy Executive Director DIN-02805627